

ATTENDANCE ZONING 2025-2026

K-8 SCHOOL PP

SCHOOL BOARD WORKSHOP & TOWN HALL MEETING

November 19, 2024

Ten Year Enrollment History		
School Year	20th Day Count	Growth %
2015-2016	36,529	3.9%
2016-2017	38,488	5.4%
2017-2018	40,239	4.5%
2018-2019	41,937	4.2%
2019-2020	43,740	4.3%
2020-2021	44,688	2.2%
2021-2022	47,932	7.3%
2022-2023	50,008	4.3%
2023-2024	51,414	2.8%
2024-2025	52,335	1.8%



DESIGN AND DECISION-MAKING PROCESS

- General Powers of District School Boards (FS 1001.41)
- Assign Students to schools.



DESIGN AND DECISION-MAKING PROCESS

Examine Student Enrollments

- •By Geocodes (Geographic Units of Analysis) which comprise Attendance zones
- New & Current developments
- School's historical data



SJCSD REZONING PARAMETERS (School Board Rule 5.03)

- The plan creates attendance zones that reflect the diversity of the District to the extent practical and consistent with Constitutional requirements.
- Maximum utilization of school facilities. Maximum utilization refers to distributing students among the existing capacity as evenly as possible.
- School size commitments as recommended by school board to the extent practical.
- The plan includes target enrollments that allow for growth and anticipated changing demographics.



SJCSD REZONING PARAMETERS (School Board Rule 5.03)

- The plan keeps neighborhood units in the same attendance zone to the extent practical.
- The plan assigns students to the closest school to the extent practical.
- The plan does not place a transportation burden on any identifiable diversity subgroup (socioeconomic, race/ethnicity, ESOL, or disability).
 Demographic/Socioeconomic balance.
- Maximize Transportation efficiency costs.
- Minimize the disruption to students and families related to attendance zone changes to the extent practical.



ATTENDANCE ZONING GOALS

- •Create Attendance Zones for K-8 School PP
- •Balance Growth with Available Capacity
- •Relieve Overcrowding
- •Plan with additional growth in mind
- •Obtain community input
- •Ensure quality education for our children





ATTENDANCE ZONING:

K-8 SCHOOL PP 2025-2026 SY

SCHOOL BOARD WORKSHOP & TOWN HALL MEETING

November 19, 2024

K-8 School PP

Located in RiverTown DRI on a mitigation school site

Projected Completion for 2025-2026 SY

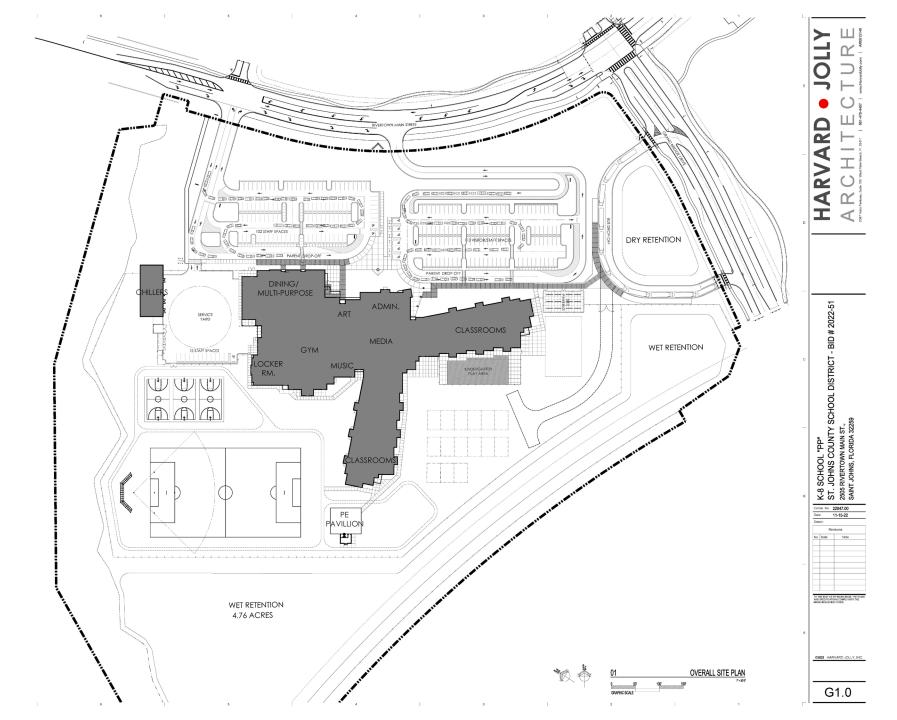
Funded by Proportionate Share Mitigation funds, School Impact Fees and COPs

Prototype with approx. 1100 Student Capacity

Will transition to a Middle School when Elementary Schools are constructed



K-8 SCHOOL PP





SITUATION

ATTENDANCE ZONING: K-8 SCHOOL PP



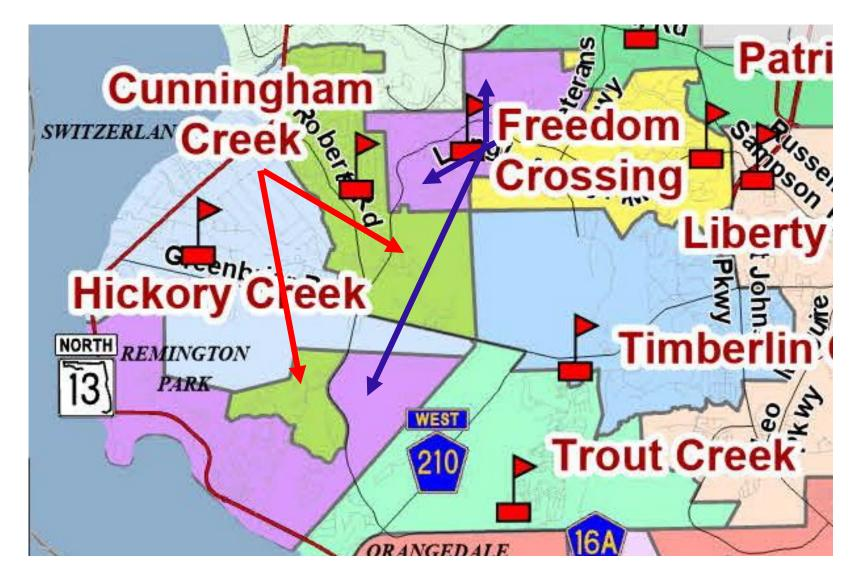
•Freedom Crossing Academy currently has 1965 K-8 students and permanent student stations of 1641.

•Cunningham Creek Elementary currently has 726 students and permanent student stations of 646.

•Switzerland Point Middle currently has 1286 6-8 students and a permanent student stations of 1048.

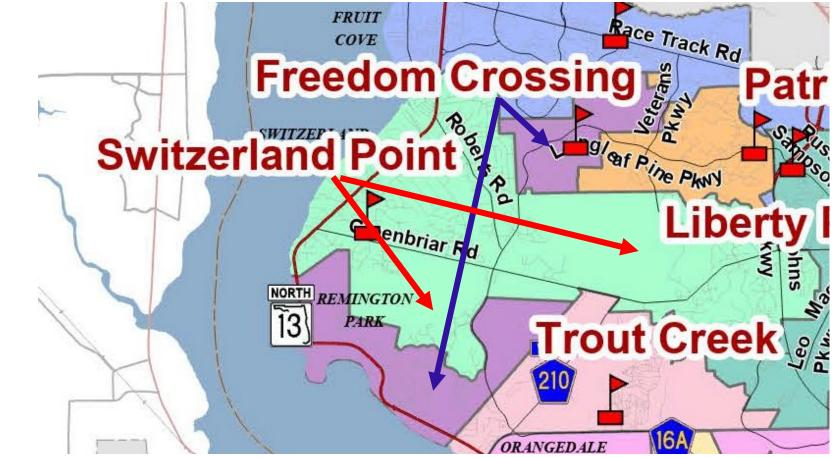
ATTENDANCE ZONING: K-8 SCHOOL PP





CURRENT ELEMENTARY ATTENDANCE ZONES:

FREEDOM CROSSING ACADEMY & CUNNINGHAM CREEK ELEMENTARY



CURRENT MIDDLE ATTENDANCE ZONES:

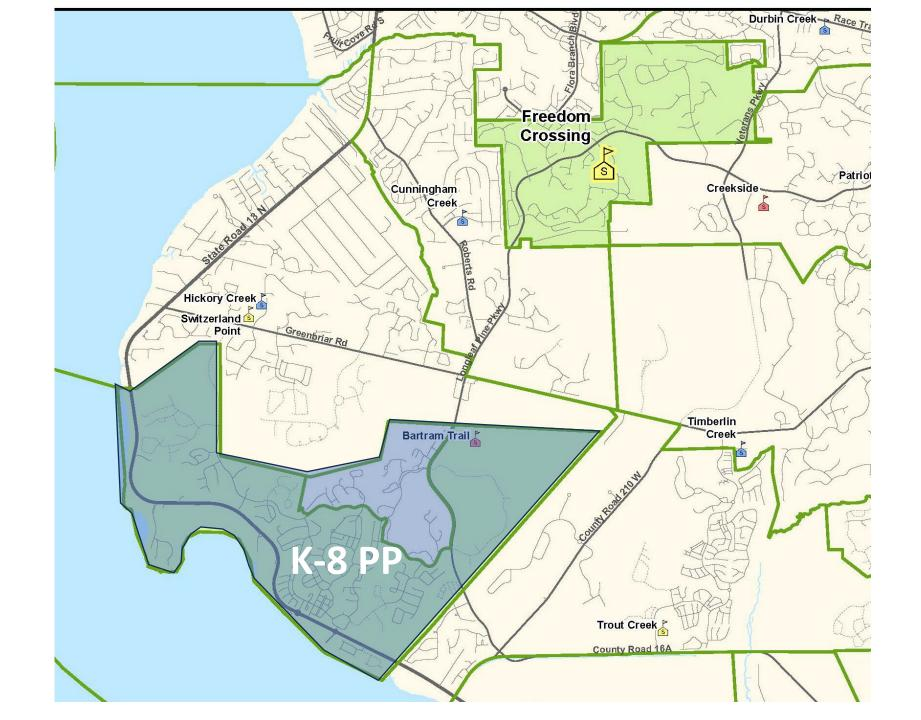
FREEDOM CROSSING ACADEMY & SWITZERLAND POINT MIDDLE SCHOOL

ZONING PROPOSALS: Plan A

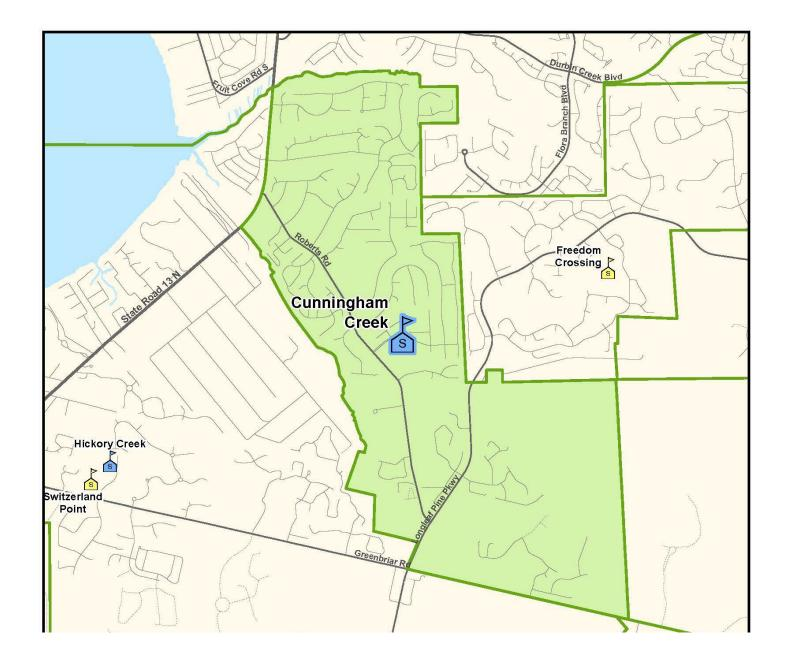
ATTENDANCE ZONING: K-8 SCHOOL PP



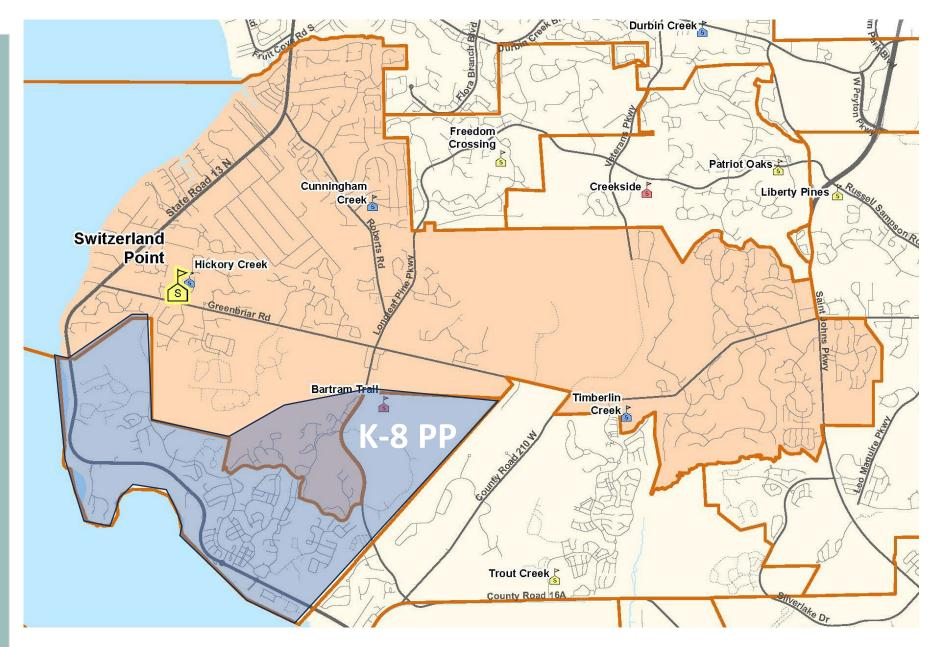
K-8 School PP: Plan A Elementary & Middle



K-8 School PP: Plan A Elementary



K-8 School PP: Plan A Middle



K-8 School PP: 2025-2026 SY – Plan A

• 053104 (Portion of) RiverTown from FCA

• 566 K-5	501 at FCA	65 OOZ
• <u>270 6-8</u>	252 at FCA	18 OOZ

- 753 K-8 Students
- 053105 from CCES & SPMS

• 217 K-5	186 at CCES	31 OOZ

• <u>123 6-8</u> 111 at SPMS 12 OOZ

297 K-8 Students

- 1050 students to be rezoned
- +53 students (5% growth)
- -122 rising 8th Graders
- 981 Projected students

K-8 School PP: Proposed Attendance Zone Plan A

RiverTown

- 2025-2026 Projection: 981 students
- (with 8th Grade: 1103 students)
- 2026-2027 Projection: 1158 K-8 students (5%)
- 2027-2028 Projection: 1216 K-8 students (5%)

Cunningham Creek Elementary School (CCES): 2025-2026 SY – Plan A

 053105 from CCES & SPMS 		
• 217 K-5	186 at CCES	31 OOZ
• <u>123 6-8</u>	111 at SPMS	<u>12 OOZ</u>
•	297 K-8 Students	

Cunningham Creek Elementary

Current Enrollment: 726

- 726 students
- - 186 students to K-8 NN
- +34 5th Graders (Optional)
- +48 PK
- 622 Projected students (PK-5)

CCES: Proposed Attendance Zone Plan A

Area to be rezoned: RiverTown (portion of)

- 2025-2026 Projection: 622 students includes 5th Grade Option
- (without 5th Grade 588 students)
- 2026-2027 Projection: 600 K-8 students (2%)
- 2027-2028 Projection: 612 K-8 students (2%)

Switzerland Point Middle School (SPMS): 2025-2026 SY – Plan A

 053105 from CCES & SPMS 		
• 217 K-5	186 at CCES	31 OOZ
• <u>123 6-8</u>	111 at SPMS	<u>12 OOZ</u>
•	297 K-8 Students	

- 1286 students
- - 111 students to K-8 PP
- + 32 rising 8th Graders
- -155 8th Grade Completion for TCA
- 1052 Projected students

Switzerland Point Middle

Current Enrollment: 1286

SPMS: Proposed Attendance Zone Plan A

Area to be rezoned: RiverTown (portion of)

- 2025-2026 Projection: 1052 students includes 8th Grade Completion
- (without 8th Grade- 1020 students)

- 2026-2027 Projection: 1040 K-8 students (2%)
- 2027-2028 Projection: 1061 K-8 students (2%)

District Implications for Plan A

K-8 PP could open with Relocatables due to typical community growth while a new school is under construction

Will require acceleration of construction of an Elementary School in RiverTown

Will cause the elementary school to open as a primary center (K-3) and have the middle school serve intermediate grades (4-8). Already 697 K-5 students in RiverTown at FCA & CCES

Will only transition to a Middle School when both Elementary Schools are constructed

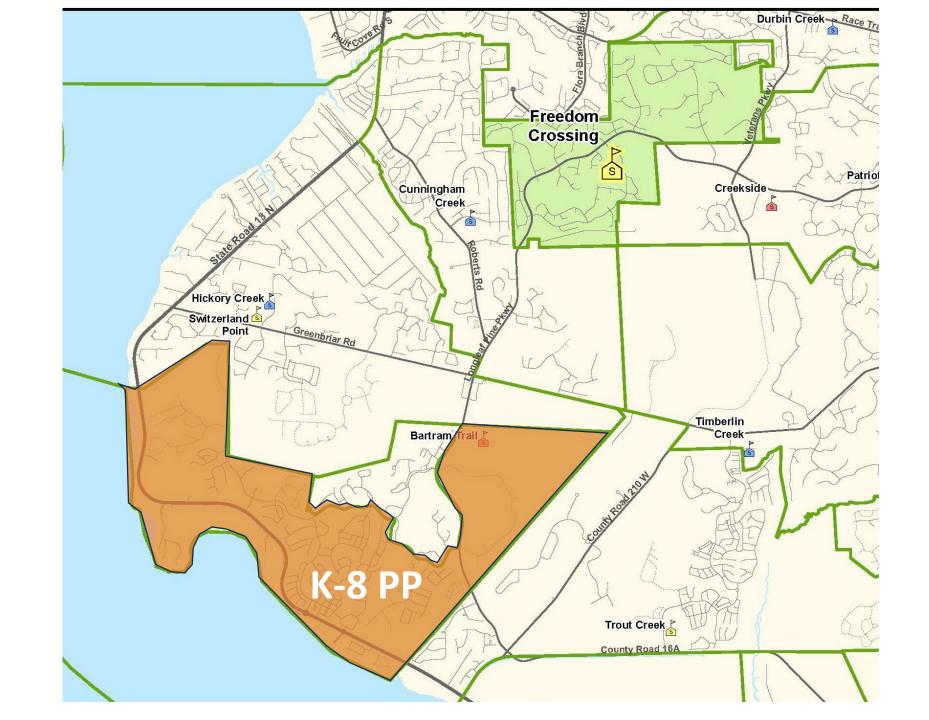
Growth pressure is absorbed by the RiverTown community until all three schools constructed

ZONING PROPOSALS: Plan B

ATTENDANCE ZONING: K-8 SCHOOL PP



K-8 School PP: Plan B Elementary & Middle



K-8 School PP: 2025-2026 SY – Plan B

 053104 (Portion of) RiverTown from FCA 		
• 566 K-5	501 at FCA	65 OOZ
• 270 6-8	252 at FCA	18 OOZ
• 753 K-8 Students		

- 753 students to be rezoned
- + 38 students (5% growth)
- - 90 rising 8th Graders
- 701 Projected students

RiverTown (portion of) Northlake Westlake Settlement Haven

□Main Street

Landings

Homestead

Shores Ravines **Springs**

K-8 SCHOOL PP: PROPOSED ATTENDANCE ZONE PLAN B

2025-2026 Projection: 701 students

(with 8th Grade: 791 students)

2026-2027 Projection: 831 K-8 students (5%)

2027-2028 Projection: 872 K-8 students (5%)

Freedom Crossing Academy (FCA): 2025-2026 SY – Plan B

• 053104 (Portion of) RiverTown from FCA

- 566 K-5 501 at FCA 65 OOZ
 270 6-8 252 at FCA 18 OOZ
- 753 K-8 Students

- 1965 students
- 753 students to K-8 PP
- + 90 8th Graders
- 1302 Projected students

Freedom Crossing Academy

Current Enrollment: 1965

FCA: PROPOSED ATTENDANCE ZONE PLAN B

Area to be rezoned:

RiverTown (portion of)

2025-2026 Projection: 1302 students - includes 8th Grade Completion

(without 8th Grade- 1212 students)

2026-2027 Projection: 1236 K-8 students (2%)

2027-2028 Projection: 1261 K-8 students (2%)

District Implications for Plan B Keeps enrollment at K-8 PP lower until an elementary school is under construction

Growth pressure is distributed across three schools to create better enrollment balance.

May allow first elementary school to open with grades K-5. Currently 501 K-5 students in RiverTown at FCA.

RiverTown community continues to be divided until all three schools constructed

FUTURE DECISIONS

- K-8 School PP is planned to open with Grades K-7.
- Start and End times for K-8 School PP are currently under review.
- The Principal for K-8 School PP will be named by January 2025.
- After selection, the new Principal will begin communications regarding: School Name School Colors and Mascot PTO Curriculum/ESE Services

OPTIONS FOR IN-PERSON PUBLIC INPUT

- November 19th School Board Workshop & Town Hall Meeting at BTHS
- **PROJECTED:** December 2nd School Board Workshop
- PROJECTED: December 10^{th:} Discussion and Approval of Advertisement for Attendance Zone Changes at School Board Meeting
- **PROJECTED:** January 7th School Board Workshop
- PROJECTED: January 14th Discussion and Approval of Attendance Zone Changes at School Board Meeting

ATTENDANCE ZONING: TOWN HALL MEETING, SCHOOL BOARD WORKSHOPS & MEETINGS



OTHER OPTIONS FOR INPUT

Please visit St. Johns County School District's website:

- **Download the PowerPoint and attendance zone proposals.**
- <u>Email</u> comments and suggestions to our design team, School Board Members and Superintendent.
 <u>www.stjohns.k12.fl.us/zoning</u>
- Provide Public Comment Online through WebEX at School Board Workshops & Meetings

ATTENDANCE ZONING: TOWN HALL MEETING & SCHOOL BOARD WORKSHOPS & MEETINGS





QUESTIONS

DISCUSSION



ATTENDANCE ZONING 2025-2026: K-8 SCHOOL PP

November 19, 2024