#### WF45A6400AW | WF45A6400AV

## Samsung 4.5 cu. ft. Large Capacity Smart Dial Front Load Washer with Super Speed Wash

## SAMSUNG





#### Available Colors

White WF45A6400AW



**Brushed Black** WF45A6400AV

#### **Features**

- AI Powered Smart Dial
- MultiControl™
- Flexible Installation
- Super Speed Wash
- Large 4.5 cu. ft. Capacity
- Wi-Fi Connectivity1
- CleanGuard<sup>™2</sup>
- Steam
- ENERGY STAR® Most Efficient
- Vibration Reduction Technology+
- Swirl+ Drum Interior
- Self Clean+
- ADA Compliant<sup>3</sup>
- Direct Drive Motor
- 1200 RPM Maximum Spin Speed
- Internal Water Heater
- 24 Total Washing Cycles
- 13 Additional Options

## **Specifications**

#### 24 Total Washing Cycles:

Normal, Heavy Duty, Bedding, Permanent Press, Delicates, Activewear, Wool, Towels, Eco Cold, Rinse + Spin, Self Clean+, Small Load, Colors, Power Rinse, Spin Only, Outdoor, Denim, Super Speed, Steam Sanitize, Steam Allergen, Steam Normal, Power Steam, Steam Whites, Steam Bulky

#### 13 Additional Washing Options:

Presoak, Extra Rinse, My Cycles, Delay End, Smart Control, Super Speed, Child Lock, AI Pattern, Alarm, Calibration, Wi-Fi, Language, **Factory Reset** 

#### 5 Temperature Settings:

Extra Hot, Hot, Warm, Cold, Tap Cold

#### 5 Spin Settings:

Extra High, High, Medium, Low, Extra Low

#### 5 Soil Settings:

Extra Heavy, Heavy, Normal, Light, Extra Light

#### Warranty

One (1) Year Parts and Labor Three (3) Years Stainless Steel Drum (Part Only) Ten (10) Years DD Motor (Part Only)

#### Product Dimensions & Weight (WxHxD)

Dimensions:  $27'' \times 38^{3}/_{4}'' \times 31^{3}/_{8}''$ 

Weight: 200.6 lbs

#### Shipping Dimensions & Weight (WxHxD)

Dimensions:  $29^{3}/_{8}$ " x  $42^{3}/_{8}$ " x  $34^{1}/_{8}$ "

Weight: 205 lbs

#### Convenience

- Child Lock
- Dispenser Trays: Main Wash, Softener, Bleach

## Ratings



CEE Tier 3 IMEF = 3.1IWF = 2.9 93 kWh/yr

## **Electrical Requirements**

120 V / 60 Hz 15 Amps

Washer	Model #	UPC Code
White	WF45A6400AW	887276557878
Brushed Black	WF45A6400AV	887276557861
Matching Electric I	Oryer	
White	DVE45A6400W	887276557717
Brushed Black	DVE45A6400V	887276557700
Matching Gas Drye	r	
White	DVG45A6400W	887276557786
Brushed Black	DVG45A6400V	887276557779

Optional Accessories	Model#	UPC Code
White Pedestal	WE402NW	887276310152
Brushed Black Pedestal	WE402NV	887276310145
White Riser	WE272NW	887276197647
Brushed Black Riser	WE272NV	887276197630
MultiControl™	DV-MCK	887276528953
Stacking Kit	SKK-8K	887276344034

<sup>&</sup>lt;sup>1</sup>Requires wireless network, Samsung account and Samsung SmartThings App. The Samsung Smart Things App supports Android OS 4.0 (ICS) or later which is optimized for Samsung smartphones (Galaxy S and Galaxy Note series). This app also supports iOS 7 or later for iPhone models. Samsung SmartThings App available in App Store and Play Store.

<sup>&</sup>lt;sup>2</sup>Antimicrobial treatment does not protect users or other items against bacteria, viruses, germs, or other disease organisms.

<sup>&</sup>lt;sup>3</sup>ADA Compliant when using 27" wide riser. (Riser model codes: WE272NV, WE272NW, WE272NC)

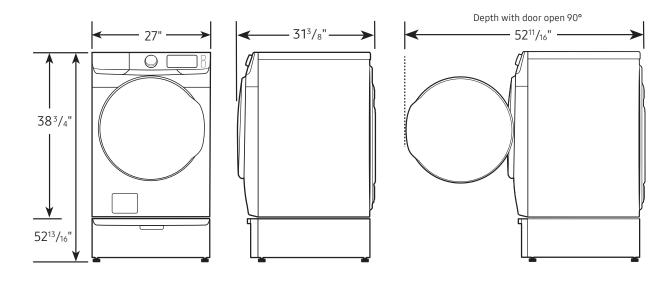
#### WF45A6400AW | WF45A6400AV

SAMSUNG

# Samsung 4.5 cu. ft. Large Capacity Smart Dial Front Load Washer with Super Speed Wash

#### **Dimensions**

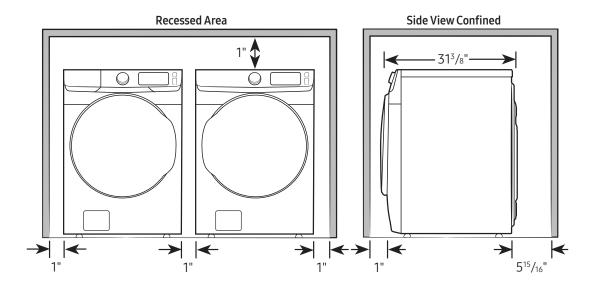
Required dimensions for installation with pedestal:



## Installation Specifications - Side-by-Side

If the washer and dryer are installed together or the dryer alone, the closet front must have two unobstructed air openings for a combined minimum total area of 72-inch<sup>2</sup>. Your washer alone does not require a specific air opening.

Alcove or closet installation Minimum clearance for closet and alcove installations:



### **Connection Dimensions**

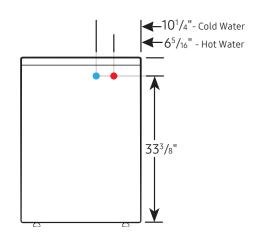
Back view of washer

#### LEGEND:

Old Water Connection

Hot Water Connection

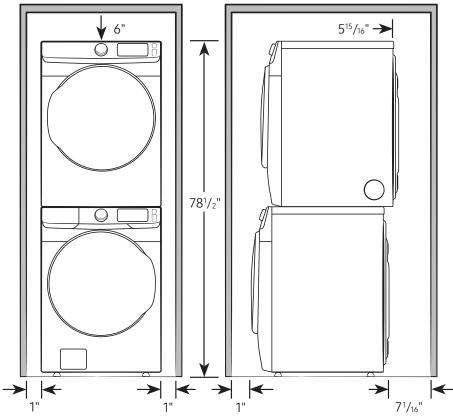
Actual color may vary. Design, specifications, and color availability are subject to change without notice. Non-metric weights and measurements are approximate.



Samsung 4.5 cu. ft. Large Capacity Smart Dial Front Load Washer with Super Speed Wash

## Installation Specifications - Stacked Pair

Clearances indicated are for stacked pairs. The closet front must have two unobstructed air openings for a combined minimum total area of 72-inch<sup>2</sup>.



## **Connection Dimensions**

Back and side views of stacked pair

#### LEGEND:

Ocld Water Connection

Hot Water Connection

Gas Connection

Actual color may vary. Design, specifications, and color availability are subject to change without notice. Non-metric weights and measurements are approximate.

©2021 Samsung Electronics America, Inc., 85 Challenger Road, Ridgefield Park, NJ 07660. Tel: 800-SAMSUNG. samsung.com. Samsung is a registered trademark of Samsung Electronics Co., Ltd.

