

High Level Trigger Group ATLAS Collaboration

Implementation and Performance of the Seeded Reconstruction for the ATLAS Event Filter Selection Software

Cibrán Santamarina and Patricia Conde Muíño on behalf of the ATLAS High Level Trigger group*



Cibran.Santamarina.Rios@cern.ch

Introduction

- ATLAS is one of the four LHC experiments that will start data taking in 2007.
- The ATLAS trigger system has to cope with a rate of 40 MHz and 25 interactions per bunch crossing.
- It is divided in three different levels. The last two are software based. They run a sequence of reconstruction algorithms on the event and validate the signal step by step.
- Whereas the second level has very limited processing time (10ms) and hence needs special fast reconstruction algorithms the third level or Event Filter disposes of enough time (1s) to apply the full power of the offline reconstruction algorithms specially adapted to be

An Event Filter Seeded Chain For e/ γ Detection

• The Event Filter algorithms chain for e^{\pm} and γ reconstruction is summarized in the figure. • The algorithm sequence combines feature extraction algorithms, retrieving and processing information from the detector, and hypothesis algorithms, performing the trigger selection on the relevant variables.

Objects Trigger

executed by the High Level Trigger Steering.

• The ATLAS HLT needs to reduce the event rate by a 1000 factor from the first level input.

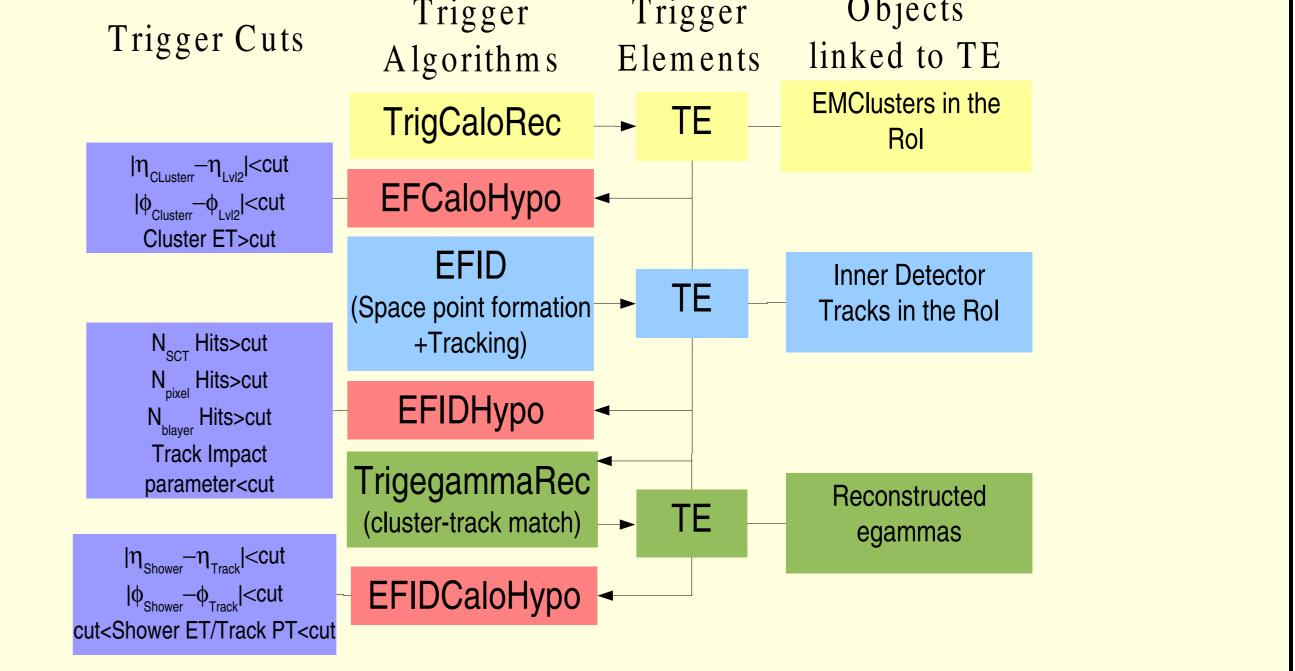
Physics Goals 2

In this poster we present the performance of one Event Filter algorithm sequence that aims to identify electrons and photons of high transverse momentum. It is based on Cluster reconstruction in the ATLAS Liquid Argon Electromagnetic Calorimeter, tracking in the Inner Detector system and matching is applied between the electromagnetic clusters and a reconstructed tracks. Some of its main physics goals are given in the next table.

Selection signature	Examples of physics coverage		
	$W \to e\nu, Z \to ee,$		
e25i	top production, W' , Z' ,		
	$H \to WW^*/ZZ^*$		
2e15i	$Z \rightarrow ee, H \rightarrow WW^*/ZZ^*$		
γ 60i	direct photon production, $H \rightarrow \gamma \gamma$		
$2\gamma 20\mathrm{i}$	$H \to \gamma \gamma$		

3 The ATLAS High Level Steering

The ATLAS High Level Trigger (HLT) is guided by the Levell hardware based trigger. The HLT only access data in a small region in the neighborhood of a given position initially provided by LVL1 and subsequently refined by the successive HLT algorithms separeted in two types, Level2 (LVL2) and Event Filter (EF) ones.

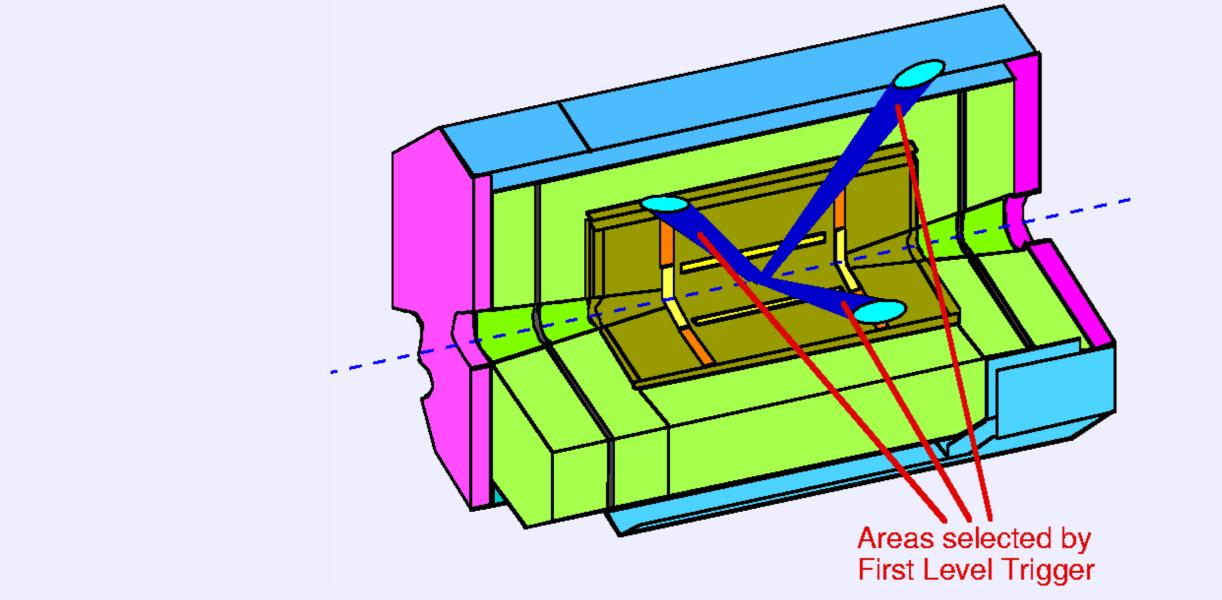


EF Slice performance on the 5 $Z \rightarrow e^+ e^-$ channel

To test the previous section algorithms slice we have studied the efficiency on the $Z \to e^+ e^$ channel. This channel will be used for the electromagnetic calorimeter calibration and for cross section measurements. An important characteristic of the channel is that two different signatures are sensitive to it (see next Table) e25i and 2e15i. Running two signatures running simultaneously in the HLT Steering where the efficiencies refer to the previous algorithm.

- The Steering is embedded within the ATLAS offline framework.
- It steers algorithm execution based on existing boolean Trigger Element combinations. An algorithm is executed if its corresponding Input Trigger Element is active.
- The main final task of an HLT Algorithm is to activate its Output Trigger Element to validate an hypothesis (i.e. e25i 2e15i).
- The Steering provides a data navigation system to link every trigger object back to the initial RoI (seeded reconstruction).
- It decides upon event fate at every step/event to provide early rejection.
- The Trigger decision is based on combination of active Trigger Elements (conditions) and information from Signatures.
- As a final step the steering creates the Event detailed Trigger results.

Regions of Interest (Rol)

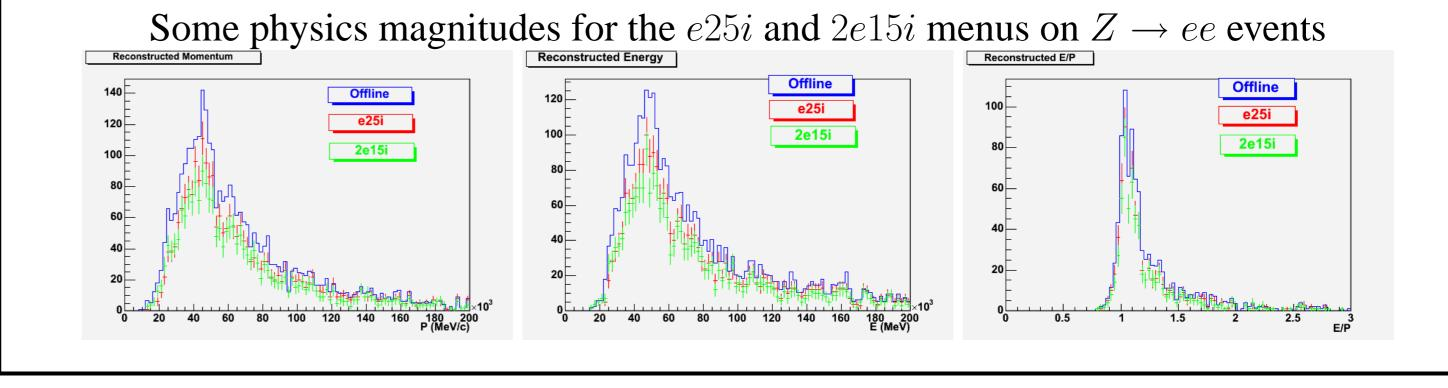


Signature	e25i	2e15i	e25i+2e15i
EFCaloHypo	71.15%	97.72%	99.99%
EFIDHypo	82.83%	96.67%	95.88%
EFIDCaloHypo	93.95%	94.60%	95.24%

We can also quote the timing for the algorithms where a 2.8 GHz cpu was used.

	Unpacking		Total	
	Time (ms)	RMS	Time (ms)	RMS
TrigCaloRec	4.1	1.4	7.6	1.6
EFID	34.8	7.8	88.8	40.2
TrigegammaRec	-	-	43.3	7.0

It is evident that the Unpack and Data Access consumes most of the available time but that the average time consumption well below the maximum allowed of 1 second.





For the first time a seeded algorithm set has been implemented and run by the ATLAS High Level Trigger Steering at the Event Filter level. We have used successfully the ATLAS HLT steering in which several signatures were run simultaneously. Tests have been carried out using simulated physics events which could be accepted by either of these signatures

[1] ATLAS Collaboration. ATLAS High-Level Trigger Data Acquisition and Controls Technical Design Report. CERN/LHCC/2003-022 ATLAS TDR 16 June 2003.

[2] ATLAS Collaboration. ATLAS Detector and Physics Performance Technical Design Report. CERN/LHCC/99-15 ATLAS TDR 15 May 1999.

[3] Gesualdi Mello, Aline et al. Overview of the High-Level Trigger Electron and Photon Selection for the ATLAS Experiment at the LHC. IEEE Real Time 2005 Conference 2005, Poster P8-6

*A. dos Anjos^a, S. Armstrong^b, J.T.M. Baines^c, C.P. Bee^d, M. Biglietti^e, J.A. Bogaerts^f, M. Bosman^g, G. Cataldi^j, G. Conune^k, P. Conde^f, G. Crone^l, D. Damazio^b, A. De Santo^m, M. Diaz Gomezⁿ, A. Di Mattia^o, N. Ellis^f, D. Emeliyanov^c, B. Epp^p, S. Falciano^o, H. Garitaonandia^g, S. George^m, V. Ghete^p, R. Goncalo^m, J. Haller^a, S. Kabana^q, A. Khomich^r, G. Kilvington^m, J. Kirkc^a, N. Konstantinidis^l, A. Kootz^s, A.J. Lankford^t, A. Lowe^m, L. Luminari^o, T. Maeno^b, J. Masik^u, C. Meessen^d, R. Moore^h, P. Morettini^w, A. Negri^x, N. Nikitin^y, A. Nisati^o, C. Osuna^g, C. Padilla^f, N. Panikashvili^z, F. Parodi^w, E. Pasqualucci^o, V. Perez Reale^q, J.L. Pinto^f, Z. Qian^d, S. Resconi^j, S. Rosati^f, C. Sánchez^g, C. Santamarina^f, D.A. Scannicchio^x, C. Schiavi^w, E. Segura^g, J.M. de Seixas¹, S. Sivoklokov^y, A. Sobreira^f, R. Soluk^h, E. Stefanidis^I, S. Sushkov^g, M. Sutton^I, S. Tapprogge^{aa}, S. Tarem^z, E. Thomas^q, F. Touchard^d, G. Usai^{bb}, B. Venda Pinto^{cc}, A. Venturaⁱ, V. Vercesi^x, T. Wengler^f, P. Werner^f, S.J. Wheeler^{h,t}, F.J. Wickens^c, W. Wiedenmann^a, M. Wielers^c, G. Zobernig^a

^aDepartment of Physics, University of Wisconsin, Madison, Wisconsin, USA; ^bBrookhaven National Laboratory (BNL), Upton, New York, USA; ^cRutherford Appleton Laboratory, Chilton, Didcot, UK; ^dCentre de Physique des Particules de Marseille, IN2P3-CNRS-Université d'Aix-Marseille 2, France; ^eDipartimento di Fisica dell'Università degli studi di Napoli `Federico II' e I.N.F.N., Napoli, Italy; ^fCERN, Geneva, Switzerland; ^gInstitut de Física d'Altes Energies (IFAE), Università di Lecce e I.N.F.N., Lecce, Italy; ^jDipartimento di Fisica dell'Università di Milano e I.N.F.N., Milan, Italy; ^kDepartment of Physics and Astronomy, Michigan State University, East Lansing, MI 48824, USA; ^IDepartment of Physics and Astronomy, University College London, London, UK; ^mDepartment of Physics, Royal Holloway, University College London, UK; ^mDepartment of Physics, Royal Holloway, University of London, UK; ^mDepartment of Physics, Royal Holloway, University of London, UK; ^mDepartment of Physics, Royal Holloway, University of London, UK; ^mDepartment of Physics, Royal Holloway, University of London, UK; ^mDepartment of Physics, Royal Holloway, University of London, UK; ^mDepartment of Physics, Royal Holloway, University of London, UK; ^mDepartment of Physics, Royal Holloway, University of London, UK; ^mDepartment of Physics, Royal Holloway, University of London, UK; ^mDepartment of Physics, Royal Holloway, University of London, UK; ^mDepartment of Physics, Royal Holloway, University of London, UK; ^mDepartment of Physics, Royal Holloway, University of London, UK; ^mDepartment of Physics, Royal Holloway, University of London, UK; ^mDepartment of Physics, Royal Holloway, University of London, UK; ^mDepartment of Physics, Royal Holloway, University of London, UK; ^mDepartment of Physics, Royal Holloway, University of London, UK; ^mDepartment of Physics, Royal Holloway, University of London, UK; ^mDepartment of Physics, Royal Holloway, University of London, UK; ^mDepartment of Physics, Royal Holloway, University of London, UK; ^mDepartment of Physics, Royal Holloway, University of London, UK; ^mDepartment of Physics, Royal Holloway, University of London, UK; ^mDepartment of Physics, Royal Holloway, University of London, UK; ^mDepartment of Physics, Royal Holloway, UN, ^mDepartment of Physics, Royal Holloway, Experimental physik der Leopald-Franzens Universität, Innsbruck, Austria; ^qLaboratory for High Energy Physics, Universität Wuppertal, Germany; ^tUniversity of California at Irvine, Irvine, USA; ^uInstitute of Physics, Academy of Sciences of the Czech Republic, Prague, Czech Republic; ^wDipartimento di Fisica dell'Università di Genova e I.N.F.N., Genoa, Italy; ^yInstitute of Nuclear Physics, Technion, Haifa, Israel; ^{aa}Institut für Physik, Universität Mainz, Mainz, Germany; ^{bb}Dipartimento di Fisica dell'Università di Pisa e I.N.F.N. Pisa, Italy; ^{cc}CFNUL - Universidade de Lisboa, Faculdade de Ciências, Lisbon, Portugal

