ATLAS EFT Results in the Top Quark Sector

Dongwon Kim^{1,2} on behalf of the ATLAS Collaboration

1 Stockholm University, Sweden2 Oskar Klein Centre, Sweden

E-mail: dong.won.kim@cern.ch



The 17th International Workshop on Top Quark Physics (TOP2024) Saint-Malo, France, 22-27 September 2024 doi:10.21468/SciPostPhysProc.?

Abstract

With no direct evidence for new physics at the TeV scale, deviations from the Standard Model (SM) can be explored systematically through Effective Field Theories (EFTs) such as the Standard Model EFT (SMEFT). SMEFT extends the SM by introducing higher-dimensional operators parametrized by Wilson coefficients, offering a framework to probe beyond the SM (BSM) effects. This contribution highlights three recent analyses using the ATLAS Run-2 dataset at a center-of-mass energy of $\sqrt{s} = 13$ TeV with an integrated luminosity of 140 fb⁻¹. Combined measurements improve the sensitivity to Wilson coefficients by reducing degeneracies and tightening constraints, exploring the potential of SMEFT in the top quark sector.

Copyright attribution to authors.

This work is a submission to SciPost Phys. Proc.

License information to appear upon publication.

Publication information to appear upon publication.

Received Date Accepted Date Published Date

1 Introduction

The lack of direct evidence for new physics at the TeV scale by the ATLAS experiment [1] suggests that effects from physics beyond the Standard Model (BSM) could arise at energy scales beyond the current experimental reach. Small deviations from Standard Model (SM) predictions, however, can still be systematically explored using Effective Field Theories (EFTs), such as the Standard Model EFT (SMEFT). SMEFT extends the SM by introducing higher-dimensional operators parametrized by Wilson coefficients, which provide a framework for quantifying potential BSM effects and precisely measuring quantum interference between standard and effective interactions [2–4] in the following way:

$$\mathcal{L}_{\text{SMEFT}} = \mathcal{L}_{\text{SM}} + \sum_{i,d>4} \frac{c_i^{(d)} \mathcal{O}_i^{(d)}}{\Lambda^{d-4}} = \mathcal{L}_{\text{SM}} + \sum_i \frac{c_i^{(6)} \mathcal{O}_i^{(6)}}{\Lambda^2} + \sum_j \frac{c_j^{(8)} \mathcal{O}_j^{(8)}}{\Lambda^4} + \cdots$$

[©] Copyright 2024 CERN for the benefit of the ATLAS Collaboration. Reproduction of this article or parts of it is allowed as specified in the CC-BY-4.0 license.

where $\mathcal{L}_{\text{SMEFT}}$, \mathcal{L}_{SM} , c_i , d, \mathcal{O}_i , and Λ represent the SMEFT Lagrangian, the SM Lagrangian, the Wilson coefficients, the operator dimension, the higher-dimensional operators, and the cutoff scale, respectively. As the heaviest Standard Model particle, the top quark is particularly sensitive to BSM physics, rare processes involving top quarks are essential probes in SMEFT studies. In this context, EFT interpretations of three recent ATLAS results based on the full Run-2 dataset acquired during 2016-2018 and corresponding to an integrated luminosity of 140 fb⁻¹ are highlighted: measurements of $t\bar{t}$ production in association with a photon (γ) [5], tq production in the t-channel [6], and searches for charged lepton-flavour-violating (cLFV) interactions involving $\mu\tau qt$ [7], where q denotes either u- or c-quark.

2 Top quark measurements and searches with EFT interpretation

Measurements of different processes or vertices are sensitive to distinct EFT operators. In AT-LAS EFT, analyses of top-quark processes primarily consider dimension-six operators ($\mathcal{O}^{(6)}$), but results are often compared against scenarios that include both SM-EFT interference (Λ^{-2}) and higher-order EFT-EFT interference (Λ^{-4}) terms to account for the potential impact of higher-dimensional contributions. The SMEFT operators are defined using the Warsaw basis and implemented through Monte Carlo tools like $MadGraph5_aMC@NLO$ [8] and dedicated packages such as SMEFTatNLO [9], dim6top [10], and TopFCNC [11]. For these studies, the new physics scale is typically fixed at $\Lambda = 1$ TeV, and constraints are placed on both individual and marginalised Wilson coefficients. Generally, only a small set of operators impacting relevant vertices is analyzed, though some measurements also provide joint constraints on pairs of coefficients.

2.1 Measurement of inclusive and differential $t\bar{t}\gamma$ cross sections

Inclusive and differential cross-section measurements of $t\bar{t}\gamma$ production with SMEFT interpretations are presented, utilizing single-lepton and dilepton final states. The fiducial phase space considers photons radiated either from an initial-state parton or from one of the top quarks. For the single-lepton channel, a multi-class neural network (NN) is employed to separate signal from background, while a binary classifier is used in the dilepton channel. The results demonstrate good agreement with the SM.

A SMEFT interpretation is performed using the differential $t\bar{t}\gamma$ measurements, with additional insights gained by combining $t\bar{t}\gamma$ and $t\bar{t}Z$ data. Both the real and imaginary components of the Wilson coefficients \mathcal{C}_{tB} and \mathcal{C}_{tW} are extracted, including linear, cross-term, and quadratic contributions. This is achieved through a profile likelihood fit to the photon transverse momentum (p_T) distribution at the particle level in Figure 1. One of the resulting limits on \mathcal{C}_{tB} and \mathcal{C}_{tW} are consistent with SM predictions, as shown in Figure 2(a).

Since \mathcal{C}_{tB} and \mathcal{C}_{tW} also influence $t\bar{t}Z$ production, the combination of $t\bar{t}\gamma$ and $t\bar{t}Z$ provides stronger constraints, particularly on \mathcal{C}_{tW} . Furthermore, combining multiple measurements offers improved discrimination power, addressing degeneracies in limit extractions (e.g., Figure 2(b), where $\mathcal{C}_{t\gamma}$ and \mathcal{C}_{tZ} are linear combinations of \mathcal{C}_{tB} and \mathcal{C}_{tW}). No significant deviations from the SM are observed, within the limits at 95% confidence level (CL).

2.2 Measurement of $tq(\bar{t}q)$ cross sections in t-channel

The cross-section measurements of the production of a single top-quark or top-antiquark via the t-channel exchange of a virtual W boson are performed. Events are selected to include either one isolated electron or muon, significant missing transverse energy ($E_{\rm T}^{\rm miss}$), and exactly two hadronic jets with high $p_{\rm T}$, one of which is required to be b-tagged. An artificial

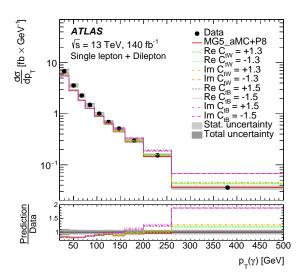


Figure 1: Comparison of the photon p_T distribution from the combined measurement in the single-lepton and dilepton channels with the SM prediction and scenarios with one non-zero EFT parameter. The lower panel shows the ratio of predictions to the data. [5]

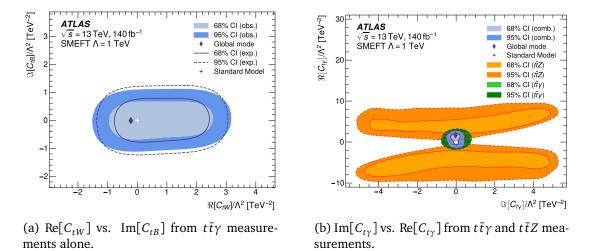


Figure 2: Two-dimensional marginalized posteriors for the EFT operators from the quadratic fits, indicating 68% and 95% confidence intervals. [5]

NN was employed to construct a discriminant that efficiently separates signal from background events. The distributions of the NN discriminant ($D_{\rm nn}$) in Figure 3 are used in profile maximum-likelihood fits to extract the signal yields. These measurements are interpreted in the framework of SMEFT, setting 95% CL constraints on the Wilson coefficients of two operators: the four-quark operator, $C_{Qq}^{3,1}/\Lambda^2$ (-0.37 < $C_{Qq}^{3,1}/\Lambda^2$ < 0.06), and the operator coupling the third quark generation to the Higgs boson doublet, $C_{\phi Q}^3/\Lambda^2$ (-0.87 < $C_{\phi Q}^3/\Lambda^2$ < 1.42).

2.3 Search for charged-lepton-flavour violating (cLFV) in $\mu\tau qt$ interactions

A search for cLFV interactions in $\mu\tau qt$ processes is conducted, considering both top-quark production and decay. Events with two same-sign leptons, a hadronically decaying τ -lepton, and at least one b-tagged jet are considered (See Figure 4). No significant excess over the SM pre-

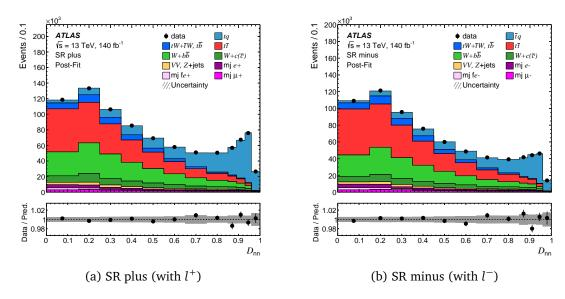


Figure 3: Observed $D_{\rm nn}$ post-fit distributions (black markers) for (a) SR plus and (b) SR minus. The hatched band overlaid on the stacked histograms includes all uncertainties on the SM prediction, accounting for correlations from the fit. The lower panel shows the data-to-prediction ratio with uncertainties as a gray band. [6]

diction is observed, and 95% CL_S limits are set on the branching ratio of $\mathcal{B}(t \to \mu \tau q) < 8.7 \times 10^{-7}$. SMEFT interpretations are performed, yielding 95% CL constraints on the Wilson coefficients, depending on the flavour of the associated light quark and the Lorentz structure of the coupling. These range from $|C_{\text{lequ}}^{3(2313)}|/\Lambda^2 < 0.10\,\text{TeV}^{-2}$ for $\mu\tau ut$ to $|C_{\text{lequ}}^{3(2323)}|/\Lambda^2 < 1.8\,\text{TeV}^{-2}$ for $\mu\tau ct$ (See Table 1). These results complement previous EFT analyses [12] and provide further constraints on cLFV processes involving the top quark.

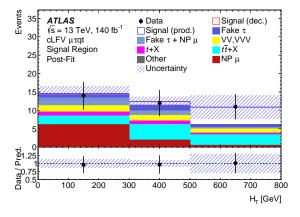


Figure 4: Observed event yields in the SR compared with MC simulations as a function of the scalar sum of the lepton and jet transverse momenta $H_{\rm T}$. The signal sample is generated with all Wilson coefficients simultaneously set to 0.1 for a new physics scale of $\Lambda=1$ TeV. [7]

	95% CL upper limits on $ c /\Lambda^2$ [TeV ⁻²]					
	$c_{lq}^{-(ijk3)}$	$c_{\rm eq}^{(ijk3)}$	$c_{\rm lu}^{(ijk3)}$	$c_{\mathrm{eu}}^{(ijk3)}$	$c_{lequ}^{1(ijk3)}$	$c_{lequ}^{3(ijk3)}$
Previous (u)	12	12	12	12	18	2.4
Expected (u)	0.33	0.31	0.3	0.32	0.33	0.08
Observed (u)	0.43	0.41	0.4	0.42	0.44	0.10
Previous (c)	14	14	14	14	21	2.6
Expected (c)	1.3	1.2	1.2	1.2	1.4	0.28
Observed (c)	1.6	1.6	1.6	1.6	1.8	0.36

Table 1: Expected and observed 95% CL upper limits on Wilson coefficients corresponding to 2Q2L EFT operators that could introduce cLFV top decay in the $\mu\tau$ channel [7] with existing limits from Ref. [12].

3 Conclusion

Three analyses utilizing the full Run-2 dataset of the ATLAS detector have been summarized, focusing on searches for BSM physics in the top quark sector through an EFT framework. The combination of improved measurements and the inclusion of new channels has significantly enhanced the sensitivity to Wilson coefficients by breaking degeneracies and tightening constraints. Furthermore, since many EFT-based analyses at ATLAS assume Λ of 1 TeV, near the current experimental energy scale, the collaboration has begun setting direct limits on Λ , exploring scenarios with varying coupling strengths ($c_i = 0.01, 1, 4\pi^2$) [13]. In the top quark sector, SMEFT continues to adapt and advance, aligning with the increasing precision of experimental data from the LHC.

References

- [1] ATLAS Collaboration, *The ATLAS Experiment at the CERN Large Hadron Collider*, JINST **3**, S08003 (2008), doi:10.1088/1748-0221/3/08/S08003.
- [2] I. Brivio and M. Trott, *The Standard Model as an Effective Field Theory*, Phys. Rept. **793**, 1 (2019), doi:10.1016/j.physrep.2018.11.002, 1706.08945.
- [3] C. Englert and M. Spannowsky, *Effective Theories and Measurements at Colliders*, Phys. Lett. B **740**, 8 (2015), doi:10.1016/j.physletb.2014.11.035, 1408.5147.
- [4] W. Buchmuller and D. Wyler, *Effective Lagrangian Analysis of New Interactions and Flavor Conservation*, Nucl. Phys. B **268**, 621 (1986), doi:10.1016/0550-3213(86)90262-2.
- [5] ATLAS Collaboration, Measurements of inclusive and differential cross-sections of $t\bar{t}\gamma$ production in pp collisions at $\sqrt{s}=13$ TeV with the ATLAS detector, JHEP **10**, 191 (2024), doi:10.1007/JHEP10(2024)191, 2403.09452.
- [6] ATLAS Collaboration, Measurement of t-channel production of single top quarks and antiquarks in pp collisions at 13 TeV using the full ATLAS Run 2 data sample, JHEP **05**, 305 (2024), doi:10.1007/JHEP05(2024)305, 2403.02126.
- [7] ATLAS Collaboration, Search for charged-lepton-flavor violating $\mu\tau$ qt interactions in topquark production and decay in pp collisions at $\sqrt{s}=13$ TeV with the ATLAS detector at the LHC, Phys. Rev. D **110**, 012014 (2024), doi:10.1103/PhysRevD.110.012014, 2403. 06742.

- [8] J. Alwall, R. Frederix, S. Frixione, V. Hirschi, F. Maltoni, O. Mattelaer, H. S. Shao, T. Stelzer, P. Torrielli and M. Zaro, The automated computation of tree-level and next-to-leading order differential cross sections, and their matching to parton shower simulations, JHEP 07, 079 (2014), doi:10.1007/JHEP07(2014)079, 1405.0301.
- [9] C. Degrande, G. Durieux, F. Maltoni, K. Mimasu, E. Vryonidou and C. Zhang, *Automated one-loop computations in the standard model effective field theory*, Phys. Rev. D **103**, 096024 (2021), doi:10.1103/PhysRevD.103.096024, 2008.11743.
- [10] D. Barducci et al., Interpreting top-quark LHC measurements in the standard-model effective field theory (2018), 1802.07237.
- [11] C. Degrande, F. Maltoni, J. Wang and C. Zhang, Automatic computations at next-to-leading order in QCD for top-quark flavor-changing neutral processes, Phys. Rev. D 91, 034024 (2015), doi:10.1103/PhysRevD.91.034024, 1412.5594.
- [12] M. Chala, J. Santiago and M. Spannowsky, *Constraining four-fermion operators using rare top decays*, JHEP **04**, 014 (2019), doi:10.1007/JHEP04(2019)014, 1809.09624.
- [13] LHC Top Working Group, *LHC Top Physics Working Group Summary Plots*, https://twiki.cern.ch/twiki/bin/view/LHCPhysics/LHCTopWGSummaryPlots, Accessed: 2024-11-30.