EUROPEAN ORGANIZATION FOR NUCLEAR RESEARCH FERMI NATIONAL ACCELERATOR LABORATORY STANFORD LINEAR ACCELERATOR CENTER

CERN-PH-EP-2010-095
FERMILAB-TM-2480-PPD
LEPEWWG/2010-01
TEVEWWG/2010-01
ALEPH 2010-001 PHYSICS 2010-001
CDF Note 10338
D0 Note 6130
DELPHI DELPHI-2010-001 PHYS 952
L3 Note 2837
OPAL PR432
SLAC-PUB-14301
10-DEC-2010

Precision Electroweak Measurements and Constraints on the Standard Model

The ALEPH, CDF, D0, DELPHI, L3, OPAL, SLD Collaborations, the LEP Electroweak Working Group, the Tevatron Electroweak Working Group, and the SLD electroweak and heavy flavour groups

Prepared from Contributions to the 2010 Summer Conferences.

Abstract

This note presents constraints on Standard Model parameters using published and preliminary precision electroweak results obtained at the electron-positron colliders LEP and SLC. The results are compared with precise electroweak measurements from other experiments, notably CDF and DØ at the Tevatron. Constraints on the input parameters of the Standard Model are derived from the combined set of results obtained in high- Q^2 interactions, and used to predict results in low- Q^2 experiments, such as atomic parity violation, Møller scattering, and neutrino-nucleon scattering. The main changes with respect to the experimental results presented in 2009 are new combinations of results on the width of the W boson and the mass of the top quark.

 $^{^1 \}mathrm{WWW} \ \mathrm{access} \ \mathrm{at} \ \mathrm{http://www.cern.ch/LEPEWWG}$

²WWW access at http://tevewwg.fnal.gov

1 Introduction

The experimental results used here consist of the final and published Z-pole results [1] measured by the ALEPH, DELPHI, L3, OPAL and SLC experiments, taking data at the electron-positron colliders LEP and SLC. In addition, published and preliminary results on the mass and width of the W boson, measured at LEP-II and the Tevatron, and the mass of the top quark, measured at the Tevatron only, are included. This report updates our previous analysis from 2009 [2]; the main changes with respect to the experimental results presented there are new combinations of results on the width of the W boson and the mass of the top quark.

The measurements allow to check the validity of the Standard Model (SM) and, within its framework, to infer valuable information about its fundamental parameters. The accuracy of the W- and Z-boson measurements makes them sensitive to the mass of the top quark, m_t , and to the mass of the Higgs boson, m_H , through loop corrections. While the leading m_t dependence is quadratic, the leading m_H dependence is logarithmic. Therefore, the inferred constraints on m_t are much stronger than those on m_H . Independent analyses of this type are presented in References 3 and 4, obtaining equivalent results when accounting for different measurements used as input.

2 Measurements

The measurements considered here are reported in Table 1. Also shown are the predictions based on the results of the SM fit to these high- Q^2 measurements, as reported in the last column of Table 2.

The measurements obtained at the Z pole by the LEP and SLC experiments ALEPH, DELPHI, L3, OPAL and SLD, and their combinations, reported in parts a), b) and c) of Table 1, are final and published [1].

The results on the W-boson mass by CDF [5] and DØ [6] in Run I, and on the W-boson width by CDF [7] and DØ [8] in Run I, are combined by the Tevatron Electroweak Working Group based on a detailed treatment of common systematic uncertainties [9]. Including also results based on Run II data on $m_{\rm W}$ by CDF [10,11] and DØ [12], and on $\Gamma_{\rm W}$ by CDF [13] and DØ [14], the combined Tevatron results are [15,16]: $m_{\rm W}=80.420\pm0.031~{\rm GeV},$ $\Gamma_{\rm W}=2.046\pm0.049~{\rm GeV}.$ Including the preliminary LEP-II combination [17], $m_{\rm W}=80.376\pm0.033~{\rm GeV}$ and $\Gamma_{\rm W}=2.196\pm0.083~{\rm GeV},$ the resulting averages are:

$$m_{\rm W} = 80.399 \pm 0.023 \text{ GeV}$$
 (1)

$$\Gamma_{\rm W} = 2.085 \pm 0.042 \text{ GeV} \,.$$
 (2)

For the mass of the top quark, m_t , the published Run I results from CDF [18] and DØ [19], and preliminary and published results based on Run II data from CDF [20] and DØ [21], are combined by the Tevatron Electroweak Working Group with the result: $m_t = 173.3 \pm 1.1$ GeV [22] where the uncertainty includes an estimate for colour reconnection effects. The exact definition of the mass of the top quark and the related theoretical uncertainty in the interpretation of the measured "pole" mass require further study [23].

In addition, the following results obtained in low- Q^2 interactions and reported in Table 3 are considered: (i) the measurements of atomic parity violation in caesium [24, 25], with the numerical result [26] based on a revised analysis of QED radiative corrections applied to the raw measurement;

(ii) the result of the E-158 collaboration on the electroweak mixing angle¹ measured in Møller scattering [27]; and (iii) the final result of the NuTeV collaboration on neutrino-nucleon neutral-to-charged current cross section ratios [28].

Using neutrino-nucleon data with an average $Q^2 \simeq 20$ GeV², the NuTeV collaboration has extracted the left- and right-handed couplings combinations $g_{\nu \text{Lud}}^2 = 4g_{\text{L}\nu}^2(g_{\text{Lu}}^2 + g_{\text{Ld}}^2) = [1/2 - \sin^2\theta_{\text{eff}} + (5/9)\sin^4\theta_{\text{eff}}]\rho_{\nu}\rho_{\text{ud}}$ and $g_{\nu \text{Rud}}^2 = 4g_{\text{L}\nu}^2(g_{\text{Ru}}^2 + g_{\text{Rd}}^2) = (5/9)\sin^4\theta_{\text{eff}}\rho_{\nu}\rho_{\text{ud}}$, with the ρ parameters defined in [29]. The NuTeV results for the effective couplings are: $g_{\nu \text{Lud}}^2 = 0.30005 \pm 0.00137$ and $g_{\nu \text{Rud}}^2 = 0.03076 \pm 0.00110$, with a correlation of -0.017. While the result on $g_{\nu \text{Rud}}$ agrees with the SM expectation, the result on $g_{\nu \text{Lud}}$, measured nearly eight times more precisely than $g_{\nu \text{Rud}}$, shows a deficit with respect to the expectation at the level of 2.9 standard deviations [28].²

An additional input parameter, not listed in the table, is the Fermi constant, G_F , determined from the μ lifetime, $G_F = 1.16637(1) \cdot 10^{-5} \text{ GeV}^{-2}$ [31]. New measurements of G_F yield values which are in good agreement [32,33]. The relative error on G_F is comparable to that of m_Z ; both errors have negligible effects on the fit results.

3 Theoretical and Parametric Uncertainties

Detailed studies of the theoretical uncertainties in the SM predictions due to missing higher-order electroweak corrections and their interplay with QCD corrections were carried out by the working group on 'Precision calculations for the Z resonance' [29], and later in References 34 and 35. Theoretical uncertainties are evaluated by comparing different but equivalent treatments of aspects such as resummation techniques, momentum transfer scales for vertex corrections and factorisation schemes. The effects of these theoretical uncertainties are reduced by the inclusion of higher-order corrections [36,37] in the electroweak libraries TOPAZO [38] and ZFITTER [39].

The use of the higher-order QCD corrections increases the value of $\alpha_{\rm S}(m_{\rm Z}^2)$ by 0.001, as expected [37]. The effect of missing higher-order QCD corrections on $\alpha_{\rm S}(m_{\rm Z}^2)$ dominates missing higher-order electroweak corrections and uncertainties in the interplay of electroweak and QCD corrections. A discussion of theoretical uncertainties in the determination of $\alpha_{\rm S}$ can be found in References 29 and 40, with a more recent analysis in Reference 41 where the theoretical uncertainty is estimated to be about 0.001 for the analyses presented here.

The complete (fermionic and bosonic) two-loop corrections for the calculation of $m_{\rm W}$ [42], and the complete fermionic two-loop corrections for the calculation of $\sin^2\theta_{\rm eff}^{\rm lept}$ [43] have been calculated. Including three-loop top-quark contributions to the ρ parameter in the limit of large $m_{\rm t}$ [44], efficient routines for evaluating these corrections have been implemented since version 6.40 in the semi-analytical program ZFITTER. The remaining theoretical uncertainties are estimated to be 4 MeV on $m_{\rm W}$ and 0.000049 on $\sin^2\theta_{\rm eff}^{\rm lept}$. The latter uncertainty dominates the theoretical uncertainty in the SM fits and the extraction of constraints on the mass of the Higgs boson presented below. For a consistent treatment, the complete two-loop corrections for the partial Z decay widths should be calculated.

The theoretical uncertainties discussed above are not included in the results presented in Tables 2 and 3. At present the impact of theoretical uncertainties on the determination of SM parameters from

¹E-158 quotes the experimental result in the MSbar scheme, evolved to $Q^2 = m_Z^2$. We add 0.00029 to the quoted value in order to obtain the effective electroweak mixing angle [4].

²A new study finds that EMC-like isovector effects are able to explain this difference [30].

the precise electroweak measurements is small compared to the impact of the uncertainty on the value of $\alpha(m_Z^2)$, which is included in the results.

The uncertainty in $\alpha(m_Z^2)$ arises from the contribution of light quarks to the photon vacuum polarisation, $\Delta \alpha_{\rm had}^{(5)}(m_Z^2)$:

$$\alpha(m_{\rm Z}^2) = \frac{\alpha(0)}{1 - \Delta\alpha_{\ell}(m_{\rm Z}^2) - \Delta\alpha_{\rm had}^{(5)}(m_{\rm Z}^2) - \Delta\alpha_{\rm top}(m_{\rm Z}^2)},\tag{3}$$

where $\alpha(0) = 1/137.036$. The top contribution, -0.00007(1), depends on the mass of the top quark, and is therefore determined inside the electroweak libraries TOPAZ0 and ZFITTER. The leptonic contribution is calculated to third order [45] to be 0.03150, with negligible uncertainty.

For the hadronic contribution $\Delta \alpha_{\rm had}^{(5)}(m_{\rm Z}^2)$, we use the result 0.02758 ± 0.00035 [46] which takes into account published results on electron-positron annihilations into hadrons at low centre-of-mass energies by the BES collaboration [47], as well as the revised published results from CMD-2 [48] and results from KLOE [49]. The reduced uncertainty still causes an error of 0.00013 on the SM prediction of $\sin^2 \theta_{\rm eff}^{\rm lept}$, and errors of 0.2 GeV and 0.1 on the fitted values of $m_{\rm t}$ and $\log(m_{\rm H})$, included in the results presented below. The effect on the SM prediction for $\Gamma_{\ell\ell}$ is negligible. The $\alpha_{\rm S}(m_{\rm Z}^2)$ values from the SM fits presented here are stable against a variation of $\alpha(m_{\rm Z}^2)$ in the interval quoted.

There are also several evaluations of $\Delta\alpha_{\rm had}^{(5)}(m_{\rm Z}^2)$ [50–60] which are more theory-driven. One of the more recent results [60] also includes the new results from BES, yielding 0.02749 ± 0.00012 . To show the effects of the uncertainty of $\alpha(m_{\rm Z}^2)$, we also use this evaluation of the hadronic vacuum polarisation.

4 Selected Results

Figure 1 shows a comparison of the leptonic partial width from LEP-I, $\Gamma_{\ell\ell} = 83.985 \pm 0.086$ MeV [1], and the effective electroweak mixing angle from asymmetries measured at LEP-I and SLD, $\sin^2\theta_{\rm eff}^{\rm lept} = 0.23153 \pm 0.00016$ [1], with the SM shown as a function of $m_{\rm t}$ and $m_{\rm H}$. Good agreement with the SM prediction using the most recent measurements of $m_{\rm t}$ is observed. The point with the arrow indicates the prediction when only the photon vacuum polarisation is included in the electroweak radiative corrections, which shows that the precision electroweak Z-pole data are sensitive to non-trivial electroweak corrections. The error due to the uncertainty on $\alpha(m_Z^2)$ (shown as the length of the arrow) is not much smaller than the experimental error on $\sin^2\theta_{\rm eff}^{\rm lept}$ from LEP-I and SLD. This underlines the continued importance of a precise measurement of $\sigma({\rm e^+e^-} \to {\rm hadrons})$ at low centre-of-mass energies.

Of the measurements listed in Table 1, R_ℓ^0 is one of the most sensitive to QCD corrections. With $m_{\rm Z}=91.1875$ GeV, and imposing $m_{\rm t}=173.3\pm1.1$ GeV as a constraint, $\alpha_{\rm S}=0.1223\pm0.0038$ is obtained. Alternatively, $\sigma_{\rm lep}^0\equiv\sigma_{\rm had}^0/R_\ell^0=2.0003\pm0.0027$ nb [1] which has higher sensitivity to QCD corrections and less dependence on $m_{\rm H}$ yields: $\alpha_{\rm S}=0.1179\pm0.0030$. The typical errors arising from the variation of $m_{\rm H}$ between 100 GeV and 200 GeV are of the order of 0.001, and are somewhat smaller for $\sigma_{\rm lep}^0$. These results on $\alpha_{\rm S}$, as well as those reported in the next section, are in very good agreement with both the world average, $\alpha_{\rm S}(m_{\rm Z}^2)=0.1184\pm0.0007$ [4], and the value $\alpha_{\rm S}(m_{\rm Z}^2)=0.1178\pm0.0033$ which is based solely on NNLO QCD results excluding the LEP-I lineshape results and accounting for correlated errors [61].

		Measurement with Total Error	Systematic Error	Standard Model fit	Pull
		Total Elloi	Elloi	Model III	
	$\Delta\alpha_{\rm had}^{(5)}(m_{\rm Z}^2) \ [46]$	0.02758 ± 0.00035	0.00034	0.02768	-0.3
a)	LEP-I				
	line-shape and				
	lepton asymmetries:				
	$m_{\rm Z} \; [{ m GeV}]$	91.1875 ± 0.0021	$^{(a)}0.0017$	91.1874	0.0
	$\Gamma_{ m Z} \ [{ m GeV}]$	2.4952 ± 0.0023	$^{(a)}0.0012$	2.4959	-0.3
	$\sigma_{ m had}^0 \; [m nb]$	41.540 ± 0.037	$^{(b)}0.028$	41.478	1.7
	R_ℓ^0	20.767 ± 0.025	$^{(b)}0.007$	20.742	1.0
	$A_{ ext{FB}}^{0,\ell}$	0.0171 ± 0.0010	$^{(b)}0.0003$	0.0164	0.7
	+ correlation matrix [1]				
	τ polarisation:	0.1407 0.0000	0.001.0	0.1.401	
	$\mathcal{A}_{\ell}\;(\mathcal{P}_{ au})$	0.1465 ± 0.0033	0.0016	0.1481	-0.5
	$q\overline{q}$ charge asymmetry:				
	$\sin^2 heta_{ ext{eff}}^{ ext{lept}}(Q_{ ext{FB}}^{ ext{had}})$	0.2324 ± 0.0012	0.0010	0.23139	0.8
b)	SLD				
	$\mathcal{A}_{\ell} ext{ (SLD)}$	0.1513 ± 0.0021	0.0010	0.1481	1.6
c)	LEP-I/SLD Heavy Flavour				
	$R_{ m b}^0$	0.21629 ± 0.00066	0.00050	0.21579	0.8
	R_{\circ}^{0}	0.1721 ± 0.0030	0.0019	0.1723	-0.1
	$A_{ m FR}^{ m 0,b}$	0.0992 ± 0.0016	0.0007	0.1038	-2.9
	$A_{ m FB}^{ m 0,b} \ A_{ m FB}^{ m 0,c}$	0.0707 ± 0.0035	0.0017	0.0742	-1.0
	\mathcal{A}_{b}	0.923 ± 0.020	0.013	0.935	-0.6
	\mathcal{A}_{c}	0.670 ± 0.027	0.015	0.668	0.1
	+ correlation matrix [1]				
d)	LEP-II and Tevatron				
	$\overline{m_{\mathrm{W}}}$ [GeV] (LEP-II, Tevatron)	80.399 ± 0.023		80.379	0.9
	Γ_{W} [GeV] (LEP-II, Tevatron)	2.085 ± 0.042		2.092	0.2
	$m_{\rm t} \; [{\rm GeV}] \; ({\rm Tevatron} \; [22])$	173.3 ± 1.1	0.9	173.4	-0.1

Table 1: Summary of high- Q^2 measurements included in the combined analysis of SM parameters. Section a) summarises LEP-I averages, Section b) SLD results (\mathcal{A}_{ℓ} includes A_{LR} and the polarised lepton asymmetries), Section c) the LEP-I and SLD heavy flavour results, and Section d) electroweak measurements from LEP-II and the Tevatron. The total errors in column 2 include the systematic errors listed in column 3. Although the systematic errors include both correlated and uncorrelated sources, the determination of the systematic part of each error is approximate. The SM results in column 4 and the pulls (difference between measurement and fit in units of the total measurement error) in column 5 are derived from the SM fit including all high- Q^2 data (Table 2, column 4).

^(a)The systematic errors on $m_{\rm Z}$ and $\Gamma_{\rm Z}$ contain the errors arising from the uncertainties in the LEP-I beam energy only.

⁽b) Only common systematic errors are indicated.

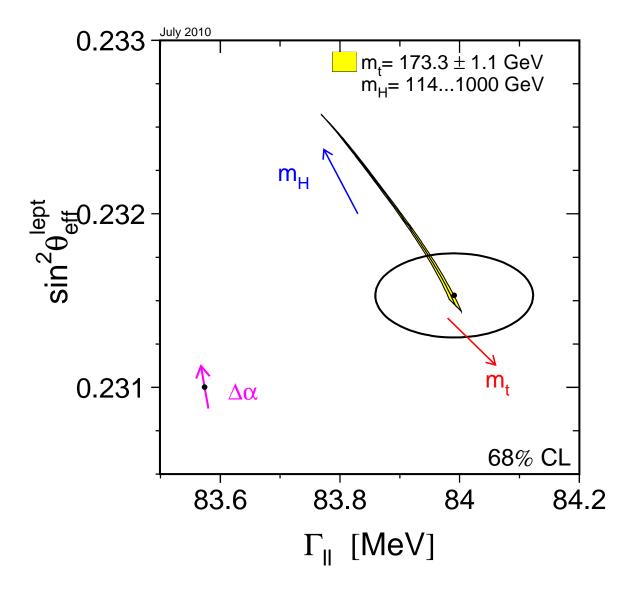


Figure 1: LEP-I+SLD measurements [1] of $\sin^2\theta_{\rm eff}^{\rm lept}$ and $\Gamma_{\ell\ell}$ and the SM prediction. The point with the arrow labelled $\Delta\alpha$ shows the prediction when only the photon vacuum polarisation is included in the electroweak radiative corrections. The associated arrow shows the variation in this prediction if $\alpha(m_{\rm Z}^2)$ is changed by one standard deviation. This variation gives an additional uncertainty to the SM prediction shown in the figure.

5 Standard Model Analyses

In the following, several different SM analyses as reported in Table 2 are discussed. The χ^2 minimisation is performed with the program MINUIT [62], and the predictions are calculated with ZFITTER 6.43 as a function of the five SM input parameters $\Delta\alpha_{\rm had}^{(5)}(m_{\rm Z}^2)$, $\alpha_{\rm S}(m_{\rm Z}^2)$, $m_{\rm Z}$, $m_{\rm L}$ and $\log_{10}(m_{\rm H}/{\rm GeV})$ which are varied simultaneously in the fits. The fit procedure is described in detail in Reference 1. The somewhat large $\chi^2/{\rm d.o.f.}$ for all of these fits is caused by the large dispersion in the values of the leptonic effective electroweak mixing angle measured through the various asymmetries at LEP-I and SLD [1]. Following [1], this dispersion is interpreted as a fluctuation in one or more of the input measurements, and thus we neither modify nor exclude any of them. A further significant increase in $\chi^2/{\rm d.o.f.}$ is observed when the NuTeV results are included in the analysis.

To test the agreement between the Z-pole data [1] (LEP-I and SLD) and the SM, a fit to these data is performed. The result is shown in Table 2, column 1. The indirect constraints on $m_{\rm W}$ and $m_{\rm t}$ are shown in Figure 2, compared with the direct measurements. Also shown are the SM predictions for Higgs masses between 114 and 1000 GeV. As can be seen in the figure, the indirect and direct measurements of $m_{\rm W}$ and $m_{\rm t}$ are in good agreement, and both sets prefer a low value of the Higgs mass.

For the fit shown in column 2 of Table 2, the direct $m_{\rm t}$ measurement is included to obtain the most precise indirect determination of $m_{\rm W}$. The result is also shown in Figure 3. Also in this case, the indirect determination of the W boson mass, 80.365 ± 0.020 GeV, is in agreement with the direct measurements from LEP-II and the Tevatron, $m_{\rm W} = 80.399 \pm 0.023$ GeV. For the fit shown in column 3 of Table 2 and Figure 4, the direct $m_{\rm W}$ and $\Gamma_{\rm W}$ measurements from LEP-II and the Tevatron are included instead of the direct $m_{\rm t}$ measurement in order to obtain the most precise prediction, $m_{\rm t} = 179^{+12}_{-9}$ GeV, in good agreement with the direct measurement of $m_{\rm t} = 173.3 \pm 1.1$ GeV.

Finally, the most stringent constraints on $m_{\rm H}$ are obtained when all high- Q^2 measurements are used in the fit. The results of this fit are shown in column 4 of Table 2. The predictions of this fit for observables measured in high- Q^2 and low- Q^2 reactions are listed in Tables 1 and 3, respectively. In Figure 5 the observed value of $\Delta\chi^2 \equiv \chi^2 - \chi^2_{\rm min}$ for this fit including all high- Q^2 results is plotted as a function of $m_{\rm H}$. The solid curve is the result using ZFITTER, and corresponds to the last column of Table 2. The shaded band represents the uncertainty due to uncalculated higher-order corrections, as estimated by ZFITTER.

The 95% one-sided confidence level upper limit on $m_{\rm H}$ (taking the theory-uncertainty band into account) is 158 GeV. The 95% C.L. lower limit on $m_{\rm H}$ of 114.4 GeV obtained from direct searches at LEP-II [63] and the region between 158 GeV and 175 GeV excluded by the Tevatron experiments [64] are not used in the determination of this limit. Including the LEP-II direct-search limit increases the limit from 158 GeV to 185 GeV. Also shown is the result (dashed curve) obtained when using $\Delta \alpha_{\rm had}^{(5)}(m_{\rm Z}^2)$ of Reference 60.

Given the constraints on the other four SM input parameters, each observable is equivalent to a constraint on the mass of the SM Higgs boson. The constraints on the mass of the SM Higgs boson resulting from each observable are compared in Figure 6. For very low Higgs-masses, these constraints are qualitative only as the effects of real Higgs-strahlung, neither included in the experimental analyses nor in the SM calculations of expectations, may then become sizeable [65]. Besides the measurement of the W mass, the most sensitive measurements are the asymmetries, i.e., $\sin^2 \theta_{\text{eff}}^{\text{lept}}$. A reduced uncertainty for the value of $\alpha(m_Z^2)$ would therefore result in an improved constraint on $\log m_H$ and thus m_H , as already shown in Figures 1 and 5.

	- 1 -	- 2 -	- 3 -	- 4 -
	all Z-pole data	all Z-pole data plus $m_{\rm t}$	all Z-pole data plus $m_{\mathrm{W}}, \Gamma_{\mathrm{W}}$	all Z-pole data plus $m_{\mathrm{t}}, m_{\mathrm{W}}, \Gamma_{\mathrm{W}}$
$m_{\rm t}$ [GeV]	173^{+13}_{-10}	$173.3^{+1.1}_{-1.1}$	179_{-9}^{+12}	$173.4^{+1.1}_{-1.1}$
$m_{ m H}$ [GeV]	111^{+190}_{-60}	117^{+58}_{-40}	146^{+241}_{-81}	89^{+35}_{-26}
$\log_{10}(m_{ m H}/{ m GeV})$	$2.05^{+0.43}_{-0.34}$	$2.07^{+0.18}_{-0.19}$	$2.16^{+0.42}_{-0.35}$	$1.95^{+0.14}_{-0.15}$
$\alpha_{ m S}(m_{ m Z}^2)$	0.1190 ± 0.0027	0.1190 ± 0.0027	0.1190 ± 0.0028	0.1185 ± 0.0026
$\chi^2/\text{d.o.f.}$ (P)	16.0/10 (9.9%)	16.0/11 (14%)	16.9/12 (15%)	17.3/13 (19%)
$\sin^2 heta_{ ext{eff}}^{ ext{lept}}$	0.23149	0.23149	0.23143	0.23138
	± 0.00016	± 0.00016	± 0.00014	± 0.00013
$\sin^2 heta_{ m W}$	0.22331	0.22328	0.22287	0.22301
	± 0.00062	± 0.00040	± 0.00036	± 0.00028
$m_{ m W}$ [GeV]	80.363 ± 0.032	80.365 ± 0.020	80.386 ± 0.018	80.379 ± 0.015

Table 2: Results of the fits to: (1) all Z-pole data (LEP-I and SLD), (2) all Z-pole data plus direct $m_{\rm t}$ determination, (3) all Z-pole data plus direct $m_{\rm W}$ and $\Gamma_{\rm W}$ determinations, (4) all Z-pole data plus direct $m_{\rm t}, m_{\rm W}, \Gamma_{\rm W}$ determinations (i.e., all high- Q^2 results). As the sensitivity to $m_{\rm H}$ is logarithmic, both $m_{\rm H}$ as well as $\log_{10}(m_{\rm H}/{\rm GeV})$ are quoted. The bottom part of the table lists derived results for $\sin^2\theta_{\rm eff}^{\rm lept}$, $\sin^2\theta_{\rm W}$ and $m_{\rm W}$. See text for a discussion of theoretical errors not included in the errors above.

	Measurement with	Standard Model	Pull
	Total Error	$\operatorname{High-}Q^2$ Fit	
APV [26]			
$Q_{\mathrm{W}}(\mathrm{Cs})$	-72.74 ± 0.46	-72.911 ± 0.029	0.4
Møller [27]			
$\sin^2 \theta_{\overline{\rm MS}}(m_{ m Z})$	0.2330 ± 0.0015	0.23110 ± 0.00013	1.3
$\nu N [28]$			
$g_{ u { m Lud}}^2$	0.30005 ± 0.00137	0.30399 ± 0.00016	2.9
$g_{ u\mathrm{Rud}}^2$	0.03076 ± 0.00110	0.03012 ± 0.00003	0.6

Table 3: Summary of measurements performed in low- Q^2 reactions, namely atomic parity violation, e^-e^- Møller scattering and neutrino-nucleon scattering. The SM results and the pulls (difference between measurement and fit in units of the total measurement error) are derived from the SM fit including all high- Q^2 data (Table 2, column 4) with the Higgs mass treated as a free parameter.

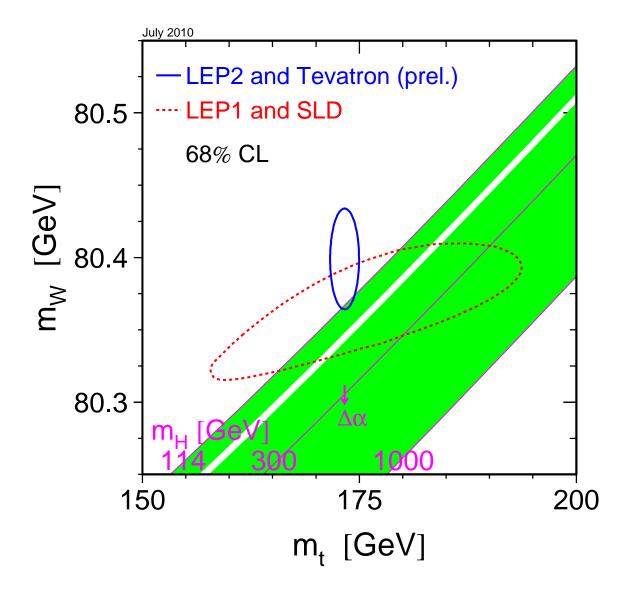


Figure 2: The comparison of the indirect constraints on $m_{\rm W}$ and $m_{\rm t}$ based on LEP-I/SLD data (dashed contour) and the direct measurements from the LEP-II/Tevatron experiments (solid contour). In both cases the 68% CL contours are plotted. Also shown is the SM relationship for the masses as a function of the Higgs mass in the region favoured by theory (< 1000 GeV) and not excluded by direct searches (114 GeV to 158 GeV and > 175 GeV). The arrow labelled $\Delta\alpha$ shows the variation of this relation if $\alpha(m_{\rm Z}^2)$ is varied between -1 and +1 standard deviation. This variation gives an additional uncertainty to the SM band shown in the figure.

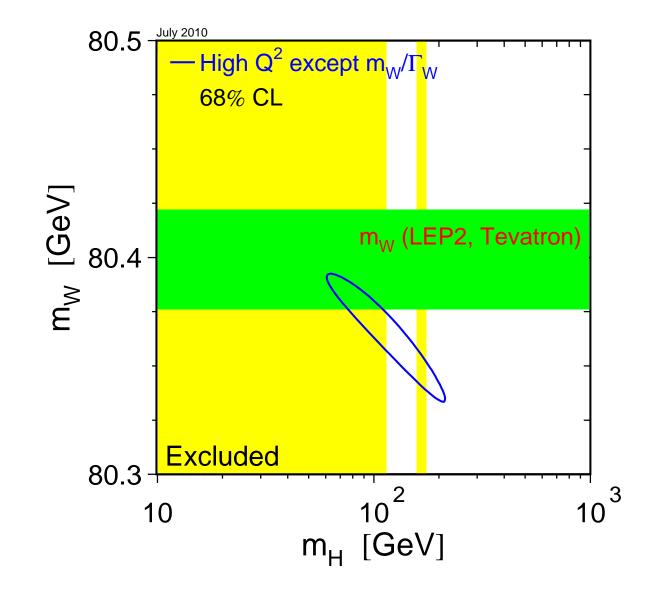


Figure 3: The 68% confidence level contour in $m_{\rm W}$ and $m_{\rm H}$ for the fit to all high- Q^2 data except the direct measurement of $m_{\rm W}$, indicated by the shaded horizontal band of ± 1 sigma width. The vertical bands shows the 95% CL exclusion limit on $m_{\rm H}$ from the direct searches at LEP-II (up to 114 GeV) and the Tevatron (158 GeV to 175 GeV).

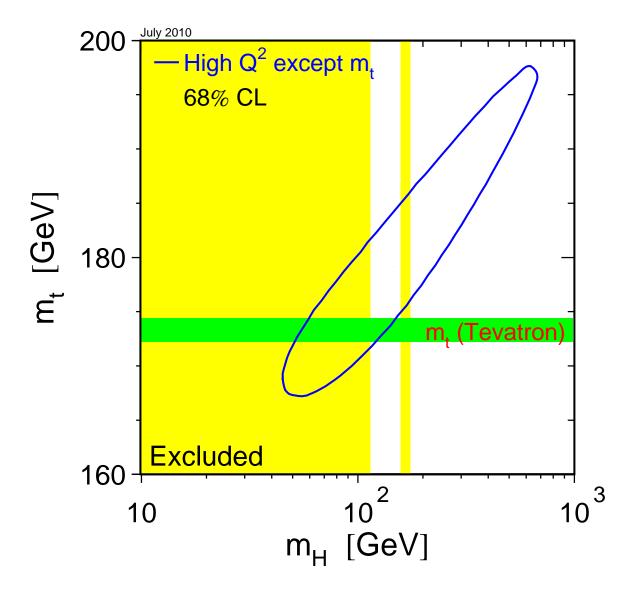


Figure 4: The 68% confidence level contour in $m_{\rm t}$ and $m_{\rm H}$ for the fit to all high- Q^2 data except the direct measurement of $m_{\rm t}$, indicated by the shaded horizontal band of ± 1 sigma width. The vertical band shows the 95% CL exclusion limit on $m_{\rm H}$ from the direct searches at LEP-II (up to 114 GeV) and the Tevatron (158 GeV to 175 GeV).

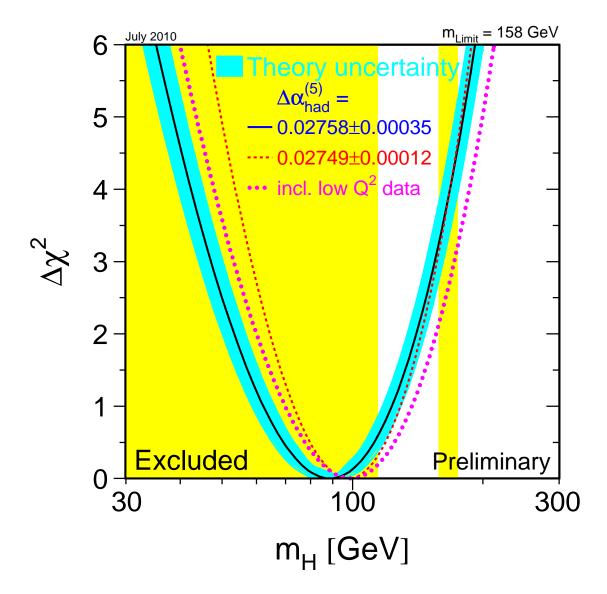


Figure 5: $\Delta\chi^2 = \chi^2 - \chi^2_{min}$ vs. $m_{\rm H}$ curve. The line is the result of the fit using all high- Q^2 data (last column of Table 2); the band represents an estimate of the theoretical error due to missing higher order corrections. The vertical band shows the 95% CL exclusion limit on $m_{\rm H}$ from the direct searches at LEP-II (up to 114 GeV) and the Tevatron (158 GeV to 175 GeV). The dashed curve is the result obtained using the evaluation of $\Delta\alpha^{(5)}_{\rm had}(m_{\rm Z}^2)$ from Reference 60. The dotted curve corresponds to a fit including also the low- Q^2 data from Table 3.

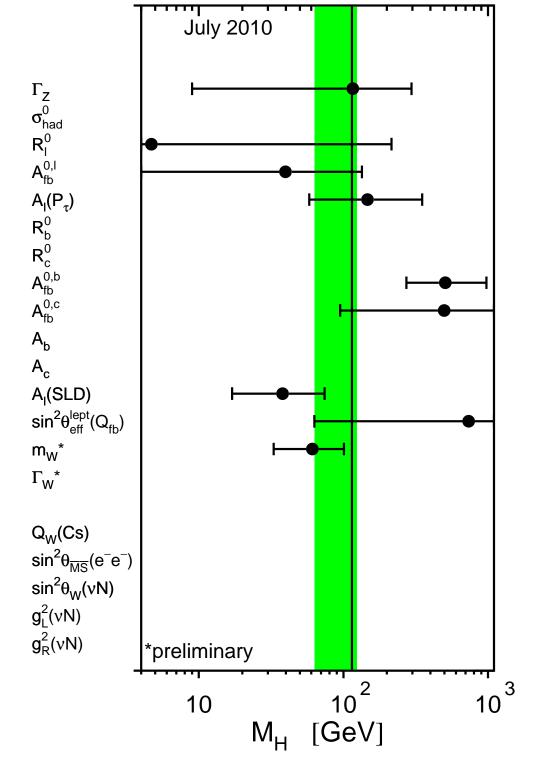


Figure 6: Constraints on the mass of the Higgs boson from each pseudo-observable. The Higgs-boson mass and its 68% CL uncertainty is obtained from a five-parameter SM fit to the observable, constraining $\Delta\alpha_{\rm had}^{(5)}(m_{\rm Z}^2) = 0.02758 \pm 0.00035$, $\alpha_{\rm S}(m_{\rm Z}^2) = 0.118 \pm 0.003$, $m_{\rm Z} = 91.1875 \pm 0.0021$ GeV and $m_{\rm t} = 173.3 \pm 1.1$ GeV. Because of these four common constraints the resulting Higgs-boson mass values are highly correlated. The shaded band denotes the overall constraint on the mass of the Higgs boson derived from all pseudo-observables including the above four SM parameters as reported in the last column of Table 2. The vertical line denotes the 95% CL lower limit from the direct search for the Higgs boson. Results are only shown for observables whose measurement accuracy allows to constrain the Higgs-boson mass on the scale of the figure.

6 Conclusions

The preliminary and published results from the LEP, SLD and Tevatron experiments, and their combinations, represent tests of the Standard Model (SM) at the highest interaction energies. The combination of the numerous precise electroweak results yields stringent constraints on the SM and its free parameters. Most measurements agree well with the predictions. The spread in values of the various determinations of the effective electroweak mixing angle in asymmetry measurements at the Z pole is somewhat larger than expected [1].

7 Prospects for the Future

The measurements from data taken at or near the Z resonance, both at LEP as well as at SLC, are final and published [1]. Some improvements in accuracy are expected in the high energy data (LEP-II), where each experiment has accumulated about 700 pb⁻¹ of data, when combinations of the published final results are made. The measurements from the Tevatron experiments will continue to improve with the increasing data samples collected during Run II. The measurements of $m_{\rm W}$ have almost reached a precision comparable to the uncertainty on the prediction obtained via the radiative corrections of the Z-pole data and the top-quark mass, providing an important test of the Standard Model. The large data samples to be collected at the LHC set the stage for further improvements. Work is needed in reconciling the definition of the top-quark mass in the theory and its extraction from the collider data.

Acknowledgements

We would like to thank the accelerator divisions of CERN, SLAC and Fermilab for the efficient operations and excellent performance of the LEP, SLC and Tevatron accelerators. We would also like to thank members of the E-158 and NuTeV collaborations for useful discussions concerning their results. Finally, the results on constraints on the Standard Model parameters would not be possible without the close collaboration of many theorists.

References

- [1] The ALEPH, DELPHI, L3, OPAL, SLD Collaborations, the LEP Electroweak Working Group, the SLD Electroweak and Heavy Flavour Groups, Phys. Rept. **427** (2006) 257.
- [2] The ALEPH, CDF, D0, DELPHI, L3, OPAL, SLC Collaborations, the LEP Electroweak Working Group, the Tevatron Electroweak Working Group, and the SLD electroweak and heavy flavour groups, *Precision Electroweak Measurements and Constraints on the Standard Model*, Eprint arXiv:0911.2604 [hep-ex], CERN, 2009.
- [3] H. Flacher et al., Eur. Phys. J. C60 (2009) 543–583.
- [4] Particle Data Group Collaboration, K. Nakamura et al., J. Phys. G37 (2010) 075021.
- [5] CDF Collaboration, F. Abe et al., Phys. Rev. Lett. 65 (1990) 2243–2246; CDF Collaboration,
 F. Abe et al., Phys. Rev. D43 (1991) 2070–2093; CDF Collaboration, F. Abe et al., Phys. Rev.
 Lett. 75 (1995) 11–16; CDF Collaboration, F. Abe et al., Phys. Rev. D52 (1995) 4784–4827;
 CDF Collaboration, T. Affolder et al., Phys. Rev. D64 (2001) 052001.
- [6] DØ Collaboration, B. Abbott et al., Phys. Rev. Lett. 80 (1998) 3008; DØ Collaboration, B. Abbott et al., Phys. Rev. Lett. 84 (2000) 222–227; DØ Collaboration, V. M. Abazov et al., Phys. Rev. D66 (2002) 012001; DØ Collaboration, B. Abbott et al., Phys. Rev. D62 (2000) 092006.
- [7] CDF Collaboration, T. Affolder et al., Phys. Rev. Lett. 85 (2000) 3347–3352.
- [8] DØ Collaboration, V. M. Abazov et al., Phys. Rev. **D66** (2002) 032008.
- [9] The CDF Collaboration, the DØ Collaboration, and the Tevatron Electroweak Working Group, Phys. Rev. **D70** (2004) 092008.
- [10] CDF Collaboration, T. Aaltonen *et al.*, Phys. Rev. Lett. **99** (2007) 151801.
- [11] CDF Collaboration, T. Aaltonen et al., Phys. Rev. **D77** (2008) 112001.
- [12] D0 Collaboration, V. M. Abazov et al., Measurement of the W boson mass, Eprint arXiv:0908.0766 [hep-ex], 2009.
- [13] CDF Collaboration, T. Aaltonen *et al.*, Phys. Rev. Lett. **100** (2008) 071801.
- [14] D0 Collaboration, V. M. Abazov et al., Phys. Rev. Lett. 103 (2009) 231802.
- [15] The Tevatron Electroweak Working Group for the CDF and the DØ Collaborations, *Updated Combination of CDF and D0 results for the Mass of the W Boson*, Eprint arXiv:0908.1374 [hep-ex], FERMILAB, 2009.
- [16] The Tevatron Electroweak Working Group for the CDF and the DØ Collaborations, Combination of CDF and D0 Results on the Width of the W boson, Eprint arXiv:1003.2826 [hep-ex], FERMILAB, 2010.
- [17] The LEP Collaborations ALEPH, DELPHI, L3, OPAL, and the LEP Electroweak Working Group, A Combination of Preliminary Electroweak Measurements and Constraints on the Standard Model, Eprint arXiv:hep-ex/0612034, CERN, 2006.

- [18] CDF Collaboration, F. Abe et al., Phys. Rev. Lett. 80 (1998) 2779–2784; CDF Collaboration, F. Abe et al., Phys. Rev. Lett. 82 (1999) 271–276; CDF Collaboration, F. Abe et al., Erratum: Phys. Rev. Lett. 82 (1999) 2808–2809; CDF Collaboration, F. Abe et al., Phys. Rev. Lett. 80 (1998) 2767–2772; CDF Collaboration, T. Affolder et al., Phys. Rev. D63 (2001) 032003; CDF Collaboration, F. Abe et al., Phys. Rev. Lett. 79 (1997) 1992–1997.
- [19] DØ Collaboration, B. Abbott et al., Phys. Rev. Lett. 80 (1998) 2063–2068; DØ Collaboration, B. Abbott et al., Phys. Rev. D60 (1999) 052001; DØ Collaboration, S. Abachi et al., Phys. Rev. Lett. 79 (1997) 1197–1202; DØ Collaboration, B. Abbott et al., Phys. Rev. D58 (1998) 052001; DØ Collaboration, V. M. Abazov et al., Nature 429 (2004) 638–642.
- [20] The CDF Collaboration, T. Aaltonen et al., Phys. Rev. **D81** (2010) 052011; CDF Collaboration, T. Aaltonen et al., Phys. Rev. **D81** (2010) 032002; The CDF Collaboration, T. Aaltonen et al., Top quark mass measurement in the Lepton+Jets and Dilepton Channels using 4.8 fb-1 data, CDF Conference Note 10033; The CDF Collaboration, T. Aaltonen et al., Top Mass Measurement in the Lepton+Jets Channel using a Matrix Element Method with quasi-Monte Carlo integration and in situ Jet Calibration with 5.6/fb, CDF Conference Note 10198.
- [21] The DØ Collaboration, V.M. Abazov et al., Measurement of the top quark mass in the lepton + jets channel using the matrix element method on 3.6/fb of DØ Run II data, DØ Conference Note 5877; The DØ Collaboration, V.M. Abazov et al., Measurement of the Top Quark Mass in the Electron-Muon Channel using the Matrix Element Method with 3.6 fb⁻¹, DØ-note 5897-CONF.; The DØ Collaboration, V.M. Abazov et al., Measurement of the Top Quark Mass in the Dilepton Channel via Neutrino Weighting, DØ note 5745-CONF.
- [22] The Tevatron Electroweak Working Group, for the CDF and DØ Collaborations, Combination of CDF and DØ Results on the Mass of the Top Quark, Eprint arXiv:1007:3178 [hep-ex], Fermilab, 2010.
- [23] U. Langenfeld, S. Moch, and P. Uwer, Phys. Rev. D80 (2009) 054009.
- [24] C. S. Wood *et al.*, Science **275** (1997) 1759.
- [25] S. C. Bennett and C. E. Wieman, Phys. Rev. Lett. 82 (1999) 2484–2487.
- [26] J. S. M. Ginges and V. V. Flambaum, Phys. Rept. **397** (2004) 63–154.
- [27] SLAC E158 Collaboration, P. Anthony et al., Phys. Rev. Lett. 92 (2004) 181602; SLAC E158 Collaboration, P. L. Anthony et al., Phys. Rev. Lett. 95 (2005) 081601.
- [28] NuTeV Collaboration, G. P. Zeller et al., Phys. Rev. Lett. 88 (2002) 091802, erratum: 90 (2003) 239902.
- [29] D. Bardin et al., in Reports of the working group on precision calculations for the Z resonance, CERN 95-03, ed. D. Bardin, W. Hollik, and G. Passarino, (CERN, Geneva, Switzerland, 1995), pp. 7–162.
- [30] I. C. Cloet, W. Bentz, and A. W. Thomas, Phys. Rev. Lett. **102** (2009) 252301; W. Bentz et al., Reassessment of the NuTeV determination of the Weinberg angle, Eprint arXiv:0908.3198 [nucl-th], 2009.
- [31] T. van Ritbergen and R. G. Stuart, Phys. Rev. Lett. 82 (1999) 488–491; T. van Ritbergen and R. G. Stuart, Nucl. Phys. B564 (2000) 343–390; M. Steinhauser and T. Seidensticker, Phys. Lett. B467 (1999) 271–278.
- [32] MuLan Collaboration, D. B. Chitwood et al., Phys. Rev. Lett. 99 (2007) 032001.

- [33] FAST Collaboration, A. Barczyk et al., Phys. Lett. **B663** (2008) 172–180.
- [34] D. Y. Bardin and G. Passarino, Upgrading of precision calculations for electroweak observables, Eprint arXiv:hep-ph/9803425, 1998.
- [35] D. Y. Bardin, M. Grünewald, and G. Passarino, *Precision calculation project report*, Eprint arXiv:hep-ph/9902452, 1999.
- [36] G. Degrassi, S. Fanchiotti and A. Sirlin, Nucl. Phys. **B351** (1991) 49;
 - G. Degrassi and A. Sirlin, Nucl. Phys. **B352** (1991) 342;
 - G. Degrassi, P. Gambino and A. Vicini, Phys. Lett. B383 (1996) 219;
 - G. Degrassi, P. Gambino and A. Sirlin, Phys. Lett. B394 (1997) 188;
 - G. Degrassi and P. Gambino, Nucl. Phys. **B567** (2000) 3.
- [37] A. Czarnecki and J. Kühn, Phys. Rev. Lett. 77 (1996) 3955;
 R. Harlander, T. Seidensticker and M. Steinhauser, Phys. Lett. B426 (1998) 125.
- [38] G. Montagna et al., Nucl. Phys. B401 (1993) 3–66; G. Montagna et al., Comput. Phys. Commun. 76 (1993) 328–360; G. Montagna et al., Comput. Phys. Commun. 93 (1996) 120–126; G. Montagna et al., Comput. Phys. Commun. 117 (1999) 278–289, updated to include initial state pair radiation (G. Passarino, priv. comm.).
- [39] D. Y. Bardin et al., Z. Phys. C44 (1989) 493; D. Y. Bardin et al., Comput. Phys. Commun. 59 (1990) 303-312; D. Y. Bardin et al., Nucl. Phys. B351 (1991) 1-48; D. Y. Bardin et al., Phys. Lett. B255 (1991) 290-296; D. Y. Bardin et al., ZFITTER: An Analytical program for fermion pair production in e⁺e⁻ annihilation, Eprint arXiv:hep-ph/9412201, 1992; D. Y. Bardin et al., Comput. Phys. Commun. 133 (2001) 229-395, updated with results from [66]; Two Fermion Working Group Collaboration, M. Kobel et al., Two-fermion production in electron positron collisions, Eprint arXiv:hep-ph/0007180, 2000; A. B. Arbuzov et al., ZFITTER: a semi-analytical program for fermion pair production in e⁺e⁻ annihilation, from version 6.21 to version 6.42, Eprint arXiv:hep-ph/0507146, 2005; ZFITTER support group, ZFITTER 6.43, http://www-zeuthen.desy.de/theory/research/zfitter/index.html, June 2008.
- [40] T. Hebbeker, M. Martinez, G. Passarino and G. Quast, Phys. Lett. B331 (1994) 165;
 P.A. Raczka and A. Szymacha, Phys. Rev. D54 (1996) 3073;
 D.E. Soper and L.R. Surguladze, Phys. Rev. D54 (1996) 4566.
- [41] H. Stenzel, JHEP **07** (2005) 0132.
- [42] M. Awramik et al., Phys. Rev. **D69** (2004) 053006.
- [43] M. Awramik et al., Phys. Rev. Lett. 93 (2004) 201805.
- [44] M. Faisst et al., Nucl. Phys. **B665** (2003) 649–662.
- [45] M. Steinhauser, Phys. Lett. **B429** (1998) 158–161.
- [46] H. Burkhardt and B. Pietrzyk, Phys. Rev. **D72** (2005) 057501.
- [47] BES Collaboration, J. Z. Bai et al., Phys. Rev. Lett. 88 (2002) 101802.
- [48] CMD-2 Collaboration, R. R. Akhmetshin et al., Phys. Lett. **B578** (2004) 285–289.
- [49] KLOE Collaboration, A. Aloisio et al., Phys. Lett. **B606** (2005) 12–24.
- [50] M. L. Swartz, Phys. Rev. **D53** (1996) 5268–5282.

- [51] A. D. Martin and D. Zeppenfeld, Phys. Lett. **B345** (1995) 558–563.
- [52] R. Alemany, M. Davier, and A. Höcker, Eur. Phys. J. C2 (1998) 123–135.
- [53] M. Davier and A. Höcker, Phys. Lett. **B419** (1998) 419–431.
- [54] J. H. Kühn and M. Steinhauser, Phys. Lett. **B437** (1998) 425–431.
- [55] F. Jegerlehner, in Proceedings, 4th International Symposium, RADCOR'98, ed. J. Sola, (World Scientific, Singapore, Sep 1999), p. 75.
- [56] J. Erler, Phys. Rev. **D59** (1999) 054008.
- [57] A. D. Martin, J. Outhwaite, and M. G. Ryskin, Phys. Lett. **B492** (2000) 69–73.
- [58] J. F. de Troconiz and F. J. Yndurain, Phys. Rev. **D65** (2002) 093002.
- [59] K. Hagiwara et al., Phys. Rev. **D69** (2004) 093003.
- [60] J. F. de Troconiz and F. J. Yndurain, Phys. Rev. **D71** (2005) 073008.
- [61] S. Bethke, J. Phys. **G26** (2000) R27; S. Bethke, Nucl. Phys. Proc. Suppl. **135** (2004) 345–352.
- [62] F. James and M. Roos, Comput. Phys. Commun. 10 (1975) 343.
- [63] ALEPH, DELPHI, L3, and OPAL Collaboration, Phys. Lett. **B565** (2003) 61–75.
- [64] CDF, D0 Collaboration, Combined CDF and DZero Upper Limits on Standard Model Higgs-Boson Production with up to 6.7/fb of Data, Eprint arXiv:1007.4587 [hep-ex], 2010.
- [65] T. Kawamoto and R. G. Kellogg, Phys. Rev. **D69** (2004) 113008.
- [66] A. B. Arbuzov, Light pair corrections to electron positron annihilation at LEP/SLC, Eprint arXiv:hep-ph/9907500, Turin U. and INFN, Turin, 1999.