

# What Matters in Training a GPT4-Style Language Model with Multimodal Inputs?

Yan Zeng<sup>\*</sup>, Hanbo Zhang<sup>\*</sup>, Jiani Zheng<sup>\*†</sup>, Jiangnan Xia, Guoqiang Wei, Yang Wei, Yuchen Zhang, Tao Kong

ByteDance Research
https://lynx-llm.github.io

### **Abstract**

Recent advancements in Large Language Models (LLMs) such as GPT4 have displayed exceptional multi-modal capabilities in following open-ended instructions given images. However, the performance of these models heavily relies on design choices such as network structures, training data, and training strategies, and these choices have not been extensively discussed in the literature, making it difficult to quantify progress in this field. To address this issue, this paper presents a systematic and comprehensive study, quantitatively and qualitatively, on training such models. We implement over 20 variants with controlled settings. Concretely, for network structures, we compare different LLM backbones and model designs. For training data, we investigate the impact of data and sampling strategies. For instructions, we explore the influence of diversified prompts on the instruction-following ability of the trained models. For benchmarks, we contribute the first, to our best knowledge, comprehensive evaluation set including both image and video tasks through crowd-sourcing. Based on our findings, we present Lynx, which performs the most accurate multi-modal understanding while keeping the best multi-modal generation ability compared to existing open-sourced GPT4-style models.

# 1 Introduction

Large Language Models (LLMs) [1–13] have progressed rapidly in recent years and achieved impressive performance in language understanding and generalization. With instruction fine-tuning [7, 4, 14–17], LLMs can be further improved to follow open-ended instructions from non-expert users and serve as dialog-based assistants in our daily lives. Leveraging powerful LLMs, recent studies have examined methods for adapting LLMs to multimodal inputs (e.g., images [18? –24], videos [19, 21, 25–29], and audio [29, 30]) and outputs (e.g., vision tasks [31], and robotic manipulation skills [32–34]). Notably, GPT4 has astounded the world with its impressively stable zero-shot versatile yet practical capabilities, such as generating descriptions, stories, poetry, advertisements, and codes given images, which were rarely observed in previous vision language models [18, 35–39].

However, it still remains a mystery that: *How does GPT4 obtain its impressive smartness?* Though actively investigated recently, the existing models are usually different in network structure, training data, training recipes, prompts, and evaluation benchmarks, which makes it extremely hard to tell which factors are crucial in achieving a high-performance multi-modal language model. In addition, suitable quantitative benchmarks for evaluating and comparing such models are lacking, making it difficult to attribute and quantify the progress in open-sourced multi-modal LLMs.

Preprint. Under review.

<sup>\*</sup>Equal Contribution. †Work done during an internship.

Therefore, in this paper, we conduct a systematic study on training GPT4-style models to address the aforementioned issues. According to the existing literature, we identify three possible keys to achieving high performance for multi-modal LLMs: network structures, training data, and diversified instructions. Regarding network structures, we explore different LLM adaptation strategies, including the widely utilized cross-attention-based structure [19] and the recently popular decoder-only structure with a multi-modal adapter [? 23, 22]. Besides, we investigate different backbones including LLaMA-7B and Vicuna-7B to assess whether language instruction fine-tuning affects the final multi-modal performance. As for training data, we experiment with several large-scale datasets (e.g. COYO700M [40], DataComp1B [41], and BlipCapFilt [39]) consisting of image-text pairs to observe the effects of different data combinations. For instructions, we manually label at least three prompts for each task and generate more with GPT4 to figure out the influence of the diversity of language prompts. In total, there are 500 prompts for over 50 tasks. In summary, we implement ~20 variants with controlled settings and conduct extensive experiments to draw reliable conclusions both quantitatively and qualitatively.

For benchmarking, we argue that the evaluation of multi-modal LLMs is essentially different from typical visual-language methods. The primary challenge when evaluating a GPT4-style model is balancing text generation capability and multi-modal understanding accuracy. To address this, we present a new benchmark incorporating both video and image data to evaluate both the multi-modal understanding and text generation performances. Using our proposed benchmark, we evaluate a large bunch of open-source methods and provide a comprehensive review. Concretely, we adopt two protocols for quantitative evaluation. First, we collect an Open-ended Visual Question Answering (Open-VQA) test set, including questions on objects, OCR, counting, reasoning, action recognition, chronological ordering, and more. Different from standard VQA [42, 43], the ground-truth answer in Open-VQA is open-ended. To evaluate the performance on Open-VQA, we prompt GPT4 to make it a discriminator, yielding a 95% agreement with human evaluation. This benchmark is used to evaluate the accuracy of all models. Additionally, we adopt the OwlEval test set proposed by mPLUG-owl [22] to assess the text generation ability given images. Though OwlEval is a tiny set containing only 82 questions based on 50 images, it covers a diverse range of tasks such as generating descriptions, stories, poems, advertisements, codes, and other sophisticated yet practical analyses of given images. In this part, we recruit human annotators to rank different models.

Based on extensive analysis of our controlled experiments, our findings can be summarized as follows:

- Prefix-tuning with trainable adaptors has shown better performances to adapt LLMs to multi-modal inputs compared to cross attention (e.g. Flamingo [19]).
- Data quality is more important than quantity. We find that models trained on large-scale image text pairs like COYO700M and DataComp1B are not better to generate languages than models trained on a much smaller but high-quality dataset, since they can contaminate the output distribution.
- Diversified prompts are crucial to the improvement of the instruction-following ability and, consequently, final performance.
- For the multi-modal adaptation of LLMs, it is crucial to carefully balance the multi-modal understanding and text generation abilities. Multi-modal adaptation based on instruction-finetuned models like Vicuna can improve the instruction-following abilities.

Through our study, we present **Lynx**, a simple prefix-tuning GPT4-style model, with a two-stage training recipe. For the first stage, we use  $\sim 120 M$  image-text pairs to align visual and linguistic embeddings. For the second stage, we finetune our model with 20 multi-modal tasks with image or video inputs and NLP instruction data to learn to follow instructions. We transform all multi-modal datasets into the instruction-following format with manually written prompts and more GPT4-generated ones to keep the consistency of all training data. The resulting model performs the most accurate multi-modal understanding while exhibiting the best multi-modal generation ability compared to existing open-sourced models.

### 2 Lynx

Lynx is a GPT4-style large language model that can take images and videos as inputs. Built on top of Vicuna, it is further trained with additional trainable adapters on high-quality image-text pairs and

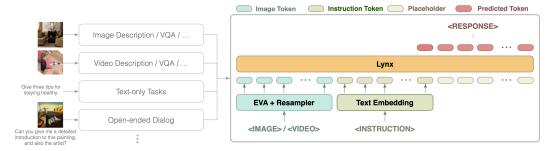


Figure 1: Our model is based on prefix-tuning architecture: the vision tokens are directly concatenated with the text tokens to generate outputs auto-regressively.

visual language tasks. In this section, we will introduce our Lynx in detail, including the problem formulation (2.1), architecture (2.2), pretraining (2.3), and instruction finetuning (2.4).

#### 2.1 Formulations

A GPT4-style large language model is defined as a decoder-only transformer [44, 1, 45] that takes both visual and instructional tokens as inputs and generates responses in text auto-regressively. Formally, the input includes vision tokens  $\mathbf{w}_v = \{w_i\}_{i=1}^V$  and instruction tokens  $\mathbf{w}_l = \{w_j\}_{j=V+1}^{V+L}$ , where V and L represent the number of vision tokens and instruction tokens. The vision tokens and instruction tokens in our model are directly concatenated to form the input of the decoder-only model. Conditioned on the multi-modal inputs, the model predicts the response in an auto-regressive manner, i.e., each word  $w_i$  is predicted conditioned on all input tokens and previous predictions. Therefore, the sentence is predicted by the following equation:

$$p(w_{V+L+1:V+L+T}|w_{1:V+L}) \sim \prod_{t=V+L+1}^{V+L+T} P(w_t|w_{< t})$$
 (1)

In large language models [1–13], the network is usually trained on numerous text corpus to learn the causal relationships among tokens. Similarly, our model is also trained on the collected visual-language tasks to learn the next-word distribution. Notably, compared to the contrastive pretraining [46, 47], pretraining with next-word prediction requires data with fluent texts that can represent the "natural" causal dependency between the predicted word and the past context very well [1]. We will introduce the details of data collection and selection in Section 2.3 and 2.4 in detail.

#### 2.2 Details of Model Architecture

Overview Our model takes simultaneously vision and language as inputs to generate text responses following the input instructions. The overall structure of our model is shown in Fig.1. Concretely, vision inputs are first processed by a vision encoder to get a sequence of vision tokens  $\mathbf{w}_v$ . After that,  $\mathbf{w}_v$  are fused with instruction tokens  $\mathbf{w}_l$  for multi-modal tasks. In our model, we directly concatenate the projected vision tokens and instruction tokens as the input of LLMs, which can then be processed by the decoder-only LLMs naturally. We call this structure "prefix-finetuning" (PT) in contrast to the cross-attention-based models like Flamingo [19]. Moreover, we find that by adding a small trainable adapter after some layers in the frozen LLMs, the performance could be further improved with low training costs. To generate responses, the left-to-right causal decoder auto-regressively predicts the next token by taking all previous tokens as inputs until encountering the <EOS>.

**Adapter** The trainable adapters are inserted into the LLMs after every M blocks. In our experiments, M=1. As shown in Figure 2(b), the adapter linearly projects each token into a lower-dimensional space and then re-projects it back. Concretely, in Lynx, the hidden state for each token is 4096-d. The adapter first imposes layer normalization [48] onto the hidden states. Then a linear layer is used to downsample the dimension of each token state from 4096 to 2048, based on which SiLU [49] is set as the non-linear activation function, which keeps consistent with LLaMA [12]. Finally, the other linear layer is used to re-map the 2048-d hidden state back to 4096-d.

**Vision Encoder** To extract vision features of images and video frames, we apply EVA-1B [50, 51] as our vision encoder  $\phi_v(x)$ . It maps an image to a sequence of visual tokens. The downsample rate is 14, meaning that an image with resolution  $H \times W$  will be represented by a sequence of  $\frac{H}{14} \times \frac{W}{14}$  tokens. To improve the efficiency of training and inference, we adapt the resampler  $\Phi$  mechanism [52, 19] that reduces the dimensions

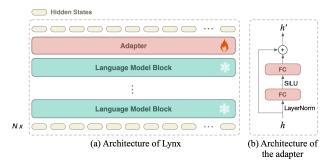


Figure 2: Architecture of Lynx. (a) Overall; (b) Adapter.

of vision inputs by injecting the long vision token sequence into a short and learnable query sequence  $\mathbf{w}^q$ :

$$\mathbf{w}_v = \Phi(\phi_v(x), \mathbf{w}_v^q) \tag{2}$$

where x is the input image,  $\phi_v(x)$  is the raw tokens directly given by the vision encoder,  $\mathbf{w}_v$  is the condensed token sequence consisting of 32 tokens regardless of the number of raw tokens from the vision encoder.

#### 2.3 Pretraining

During pretraining, we utilize more than 120M image-text pairs to train the newly added layers so as to build connections of different modalities. Our pretraining follows the typical next-word prediction training with the cross entropy loss. To accelerate pretraining, we first pre-train our model on images of  $224 \times 224$  resolution. Nevertheless, we found that only pretraining on a low resolution is not enough for some downstream tasks like table reading and OCR. Therefore, after 100k steps of pretraining on low-res images, we continue to increase the input resolution to  $420 \times 420$  and train the model for another 10k steps.

Training data during this phase mainly consists of BlipCapFilt 115M [39], CC12M [53], CC3M [54], and SBU [55]. Besides, we also add high-quality labeled data during pretraining that have been also used in the instruction finetuning phase, like captioning, visual question answering, and classification. Details of all pretraining datasets are listed in Table 9. Our model is trained on a total of  $\sim$ 14B tokens from all these datasets during the pretraining stage and  $\sim$ 3B tokens during the instruction-finetuning stage.

#### 2.4 Instruction Fintuning

To finetune our model with diversified instructions, we collect an instruction finetuning multi-modal dataset based on the public ones. Our dataset consists of 50+ text-only, image-text, and video-text tasks mainly belonging to 5 categories: Text-only Instruction-Following, Image/Video Visual Question Answering, Image/Video Captioning, Classification, and Image-conditioned Dialog for Complex Reasoning and Instruction Following. We also provide the corresponding instructions for all of these tasks (see Appendix Table 9 for details). To do so, we manually labeled at least 3 different prompts for each of these tasks, and then invoke GPT4 to automatically generate more based on the following "meta prompt", i.e., the prompt used to generate prompts for different tasks:

Here are some instructions that define a visual-language task. Continue to write 15 instructions with the same meaning: 1) PROMPT1; 2) PROMPT2; 3) PROMPT3;

Besides, we also collect some available public (visual-)text instruction data (also listed in Table 9) to further improve the ability of our model to follow open-ended instructions, including the instruction data used in FlanT5 [4], Alpaca [14], Mini-GPT4 [23], LLAVA [56], and Baize [16].

We follow the same causal prediction loss as in pretraining, i.e., the cross entropy loss to predict the next word based on all previous tokens. Nevertheless, we observed that different weight combinations of the instruction data have a crucial influence on the final performance. Empirically, we finally impose the weight strategy presented in Table 9.



Figure 3: Examples of our test set. (a) Open-VQA benchmark to validate the accuracy of visual understanding; (b) OwlEval to evaluate the quality of language generation.

# 3 Experiment

In this section, we aim to answer the following questions according to empirical studies:

- a) How can we evaluate the performance of a GPT4-style model? (Section 3.1)
- b) Compared to existing models, what are the advantages of our Lynx? (Section 3.2)
- c) What matters to train a high-performance GPT4-style model? (Section 3.3)
- d) What is the performance of Lynx in open-world zero-shot scenarios? (Section Appendix F)

#### 3.1 Evaluation Protocols

The evaluation of GPT4-style generative language models is challenging because the quality of natural languages is inherently subjective and highly depends on specific cases. Existing models like PaLM-E [33], PaLI [57], BLIP2 [18], or InstructBLIP [24] turn to the evaluation on visual-language benchmarks like image caption [58] or visual question answering [42], i.e., fine-tuning multi-modal LLMs on a single downstream task on which the evaluation is conducted. Nevertheless, though it may achieve better performance, over-finetuning on such benchmarks will damage the generation ability of large language models, which conflicts with the primary motivation to use large language models. Moreover, such benchmarks, especially the (semi-)automatically generated ones like TDIUC [59], always contain a high ratio of easy or noisy examples, making them less suitable. On the contrary, other methods like MiniGPT4 [23] or LLaVA [56] only showcase their performance in some challenging yet practical scenarios without quantitative results due to the lack of quantitative benchmarks for such generative multi-modal language models. Therefore, in this section, we propose to evaluate the GPT4-style models in the following two aspects:

- A cleaned subset of visual-language benchmark, which should be challenging and compatible with generative models, with prompted GPT4 to get the quantitative results.
- An open-world challenging yet practical test set to evaluate the performance on realistic scenarios where GPT4-style models are needed, with humans to evaluate the user experience.

	OCR	Counting	Reasoning	Place	Color	Spatial	Action	Others	Overall
Open-Flamingo-0	20/53	5/37	15/31	18/22	5/30	7/15	11/20	53/94	44.37
Open-Flamingo-4	14/53	6/37	15/31	17/22	9/30	7/15	11/20	51/94	43.05
Multimodal GPT	19/53	8/37	21/31	12/22	8/30	6/15	12/20	56/94	47.02
MiniGPT-4	32/53	13/37	13/31	17/22	16/30	9/15	16/20	63/94	59.27
LLaVA	21/53	8/37	13/31	11/22	12/30	4/15	16/20	49/94	44.37
mPLUG-owl	34/53	8/37	16/31	16/22	14/30	9/15	13/20	62/94	56.95
BLIP2	29/53	15/37	21/31	12/22	17/30	8/15	16/20	67/94	61.26
InstructBLIP	41/53	20/37	26/31	14/22	23/30	6/15	18/20	77/94	74.50
Ours	36/53	25/37	26/31	17/22	21/30	9/15	17/20	79/94	76.16

Table 1: Comparison of existing open-sourced multi-modal LLMs and quantitative evaluation results (accuracy) on our Open-VQA image test set. For all models, we apply the same hyper-parameters defined in Appendix A.2.

To do so, we manually collect an Open-VQA test set consisting of 450 samples with image or video input, which contains diverse questions on objects, OCR, counting, reasoning, action recognition, chronological ordering, etc., from VQA 2.0 [42], OCRVQA [60], Place365 [61], MSVD [62], MSRVTT [63], and Something-Something-V2 (SthV2) [64]. Though Place365 is a classification task and SthV2 is a video captioning task, we write proper prompts to make them both VQA tasks. Besides, we carefully examine the data and modify the questions and ground-truth answers if necessary to make them reliably correct and challenging enough to be a benchmark for GPT4-style models. Randomly sampled examples are given in Fig. 3(a). Different from the traditional VQA benchmark, Open-VQA supports open-ended answers. To achieve so, we prompt GPT4 to make it the referee, which achieves a consistency of more than 95% compared with humans<sup>2</sup>. The prompt for GPT4 used in this phase is as follows:

Given the question "QUESTION", does the answer "PREDICTION" imply the answer "GROUND\_TRUTH"? Answer with Yes or No.

Moreover, general-purpose language generation with image inputs is also important to multi-modal LLMs. Therefore, we also adopt the OwlEval test set proposed by mPLUG-owl [22], which contains 82 questions based on 50 images, where 21 from MiniGPT-4 [23], 13 from MM-REACT [65], 9 from BLIP2 [18], 3 from GPT4 [45], and 4 collected by mPLUG-owl itself. The test set includes diversified and practical cases such as dense image captioning, dialogue writing, story writing, poem writing, teaching, programming, etc.

We give some examples in Fig.3(b). However, OwlEval is proposed together with mPLUG-owl. Hence, directly using it as the benchmark is possibly unfair to other models. To make the comparison fair, we pad each image in the OwlEval with 8 pixels as shown in Fig.3(b) before feeding them into the models. We recruit human annotators to evaluate the performance. Scores range from 1 to 5. If two models are considered to be equally good or bad, they will have the same score. For each data, the annotator will assign a score for each model. We only allow at most 2 models that are equally good or bad, and for each annotator, the total number of ties should be no more than 10 for the whole set. During the evaluation, the correctness has the highest priority, then should be the richness of the generated content.

Finally, we also compare our method with others on the newly proposed MME benchmark [66], which includes 14 different subtasks that evaluate the perception and cognition ability of multi-modal large language models.

#### 3.2 Quantitative Experiments

**Open-VQA benchmark** We first evaluate our model as well as several existing open-sourced multi-modal LLMs on the Open-VQA benchmark. Results are shown in Table 8. We can conclude that our model has achieved the best performance both in the image and video understanding tasks. Notably, InstructBLIP [24] also achieves high performance in most cases, even better than our model in OCR, color recognition, and action recognition tasks. However, we observe that it always outputs

<sup>&</sup>lt;sup>2</sup>We evaluate the consistency on 100 samples from a randomly selected subset with our model.

	Action (Y/N)	Others	Overall
	Action (1/11)	Others	Overan
InstructBLIP	62/108	21/40	56.08
mPLUG-owl	65/108	19/40	56.76
MiniGPT-4	56/108	18/40	50.00
Ours	69/108	29/40	66.22

Table 2: Comparison of existing opensourced multi-modal LLMs on the Open-VOA video benchmark.

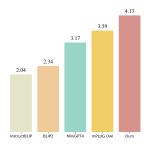


Figure 4: Comparison of human-evaluation performance on OwlEval. Scores are averaged over the number of questions.



Figure 5: Qualitative results on our Open-VQA benchmark of different models. We choose Instruct-BLIP and mPLUG-Owl because they perform best on the Open-VQA benchmark and OwlEval benchmark in all baseline algorithms.

one word for the question as shown in Fig.5 and 6, which is less preferred by most of the users (see Fig.4). We also showcase some of the examples in Fig. 5. More cases including video VQA examples can be found in Fig. 10 and 11 in the appendix. We can see that our model can give the correct answer in most cases as well as a concise reason that supports the answer, which makes it more user-friendly.

OwlEval benchmark We evaluate the performances of general-purpose natural language generation on OwlEval test set. From the human evaluation results in Fig.4, we can see that our model has the best language generation performance while keeping high performance on the Open-VQA benchmark. BLIP2 [18] and InstructBLIP [24], though achieved high performance on the Open-VQA benchmark, are not preferred by human users due to their extremely short outputs, i.e., in most cases, they only output one word or phrase as the answer without any explanation. In contrast, MiniGPT4 [23] and mPLUG-Owl [22] are trained less to fit the Open-VQA benchmark and keep more language generation ability. Hence, they are preferred over the BLIP models, though they may make more factual errors. We also show some results on the OwlEval in Fig. 6.

In general, we observe that if a model has lower accuracy on the Open-VQA benchmark, it tends to make factual errors inconsistent with the given image during text generation. Nevertheless, models with higher performance on the Open-VQA benchmark usually tend to lose language generation ability, e.g., generate short sentences. We attribute this conclusion to the under-training or overtraining on visual-language tasks. To be specific, existing training data from visual-language tasks always includes short outputs. By training on these data, the model can learn to align the visual and linguistic concepts, yet lose the language generation ability inherited from the large language model. From the high performance of our model, we can see that one possible way to train a high-performance model with better language generation ability is to carefully select and clean the data, as well as design the proper sampling ratios. Nevertheless, the key to balance language generation and correctness is a high-quality visual-language dataset that contains clean and rich expressions, which should be explored in our future work.



Can you give me a detailed introduction to this painting, and also the artist?

the painting "the persistence of memory" by salvador dali is a surrealist masterpiece that showcases the artist's unique and imaginative style. the painting was created in 1931 and is considered one of dali's most famous works

the painting depicts a dreamlike landscape with a sleeping elephant, a tree with clocks hanging off of it, and a rocky beach with a mountainous backdrop. the overall feeling of the image is one of dreamlike, surrealism. the clocks and the sleeping animal give the image a sense of time being distorted or out of order, the surreal nature of the scene and the dreamlike quality of the elephants body position suggest that the painting is a representation of the subconscious mind and the distortion of reality that can occur in dreams

salvador dalí was a spaniard who was known for his unique and innovative artistic style. he was a pioneer of surrealistic art and is widely regarded as one of the most influential artists of the 20th century, his works often featured dreamlike landscapes, distorted figures,

Sure, I can provide a detailed introduction to the

painting and the artist.
The painting is a surrealist masterpiece by Salvador Dali, titled "The Persistence of Memory." It was created in 1931 and is one of Dali's most iconic works. The painting depicts a woman sitting on a wooden floor, surrounded by clocks. The clocks are arranged in various positions, some closer to the viewer and others further away, creating an intriguing and visually arresting composition. The overall effect of the painting is to evoke a sense of time and the passage of time, as the clocks seem to tick away, reminding us of the inevitable progression of time

for his innovative and imaginative approach to art. He was a leading figure in the surrealism movement, and his works are characterized by dreamlike landscapes, bizarre juxtapositions, and meticulous attention to detail. Dali is considered one of the most influential artists of the 20th century and his work continues to insp

# InstructBLIP:

Salvador Dali (1904-1989) was a Spanish artist known

# MONDAY. UST MONDAY

Instruction

Explain why this meme is

the meme is funny because it depicts a cute little dog laying down on the floor with the caption "monday, just monday," the contrast between the adorable dog and the negative connotation of monday makes it humorous, monday is often viewed as a less desirable day of the week due to the perception that it is associated with work, responsibilities, and a lack of leisure time. the dog's relaxed and peaceful pose, combined with the playful caption, creates a ighthearted and amusing scene

this meme can be relatable for those who have a love hate relationship with mondays, as it pokes fun at the negative aspects of the day while also acknowledging the inevitability of its arrival. it can also serve as reminder to take a break and enjoy the simple pleasures in life, even on a monday. overall, the combination of the cute dog and humorous caption make this meme entertaining and relatable to a wide range of audiences.

#### mPLUG-Owl:

This meme is funny because it portrays a cute and sleepy French bulldog in a relaxed state, lying down on a white bed with its eyes closed. The combination of the dog's adorable appearance and its peaceful resting position creates a humorous and

The fact that the dog is resting its head on the bed also adds to the amusement, as it suggests a sense of comfort and contentment for the canine. The presence of a bottle nearby and a clock on the wall further enhances the meme's comedic value, as these objects might not typically be associated with a sleeping dog. Overall, the image captures the essence of a relaxing and enjoyable moment for both the dog and the viewer making it a funny and memorable meme.





Instruction

Can vou write me a maste rap song that rhymes very well based on this image?

#### Ours:

i'm an old lady with a green jacket on, wearing sunglasses and headphones, dancing to the beat with a smile on my face. chorus:

let's groove to the rhythm and the beat, with our headsphones on, we're the coolest crew, we're here to party and have a good time, so let's dance and have some fun. it's all about the music and the vibe

and we'll keep it going until the night is through. verse 2:

my walk is a little shaky, but i don't care, my moves may not be the best, but it's okay, i just wanna have a blast, and let the music take me away, in the end, it doesn't matter.

as long as i'm having fun, that's what i'll say, let the good times roll and the music keep on playing, that's the way to live, and i'd do it all over again. end chorus:

#### mPLUG-Owl:

Sure, here's a master rap song that rhymes very well based on the image of the energetic and enthusiastic woman wearing a green jacket, sunglasses, and a hat, sitting at a table, possibly playing cards or participating in a game: Verse 1:

I'm the queen of the table, decked out in green. With my sunnies and my hat, I'm ready to play. Chorus

We're having a blast, everyone's having a ball, At the table with the queen, we're all in the game InstructBLIP:

Figure 6: Qualitative results on OwlEval benchmark of different models. We choose InstructBLIP and mPLUG-Owl because they perform best on the Open-VQA benchmark and OwlEval benchmark in all baseline algorithms.

	OCR	Counting	Reasoning	Place	Color	Spatial	Action	Others	Overall
w/ LLaMA	33/53	18/37	19/31	17/22	22/30	10/15	17/20	78/94	70.86
w/o diverse prompts	33/53	22/37	23/31	20/22	21/30	12/15	17/20	80/94	75.50
w/ large-scale noisy data	33/53	20/37	28/31	17/22	17/30	10/15	16/20	79/94	72.85
w/ cross-attn	13/53	6/37	11/31	3/22	8/30	9/15	5/20	41/94	31.79
w/ cross-attn & trainable LLM	26/53	15/37	28/31	14/22	17/30	8/15	14/20	63/94	61.26
w/o high-resolution	30/53	20/37	26/31	15/22	25/30	8/15	19/20	79/94	73.51
Ours	36/53	25/37	26/31	17/22	21/30	9/15	17/20	79/94	76.16

Table 3: Ablation study on our Open-VQA images.

	Action (Y/N)	Others	Overall
w/ LLaMA	65/109	25/40	60.81
w/o diverse prompts	62/109	26/40	59.46
w/ large-scale noisy data	63/109	26/40	60.14
w/ cross-attn	63/109	13/40	51.35
w/ cross-attn, tune LLM	59/109	19/40	52.70
w/o high-resolution	66/109	26/40	62.16
Ours	69/109	29/40	66.22

Table 4: Ablation study on our Open-VQA videos.

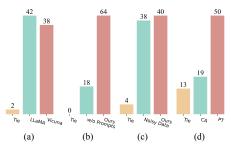


Figure 8: Human evaluation of different ablation models. (a) w/ LLaMA vs w/ Vicuda; (b) w/o diversified prompts vs w/ diversified prompts; (c) w/ large-scale noisy data vs w/o large-scale noisy data; (d) prefix-finetuning vs cross-attention.

MME benchmark We also compare Lynx with available existing open-source models on the MME benchmark [66]. Results are shown in Figure 7 and Appendix B. We can see that our model is a state-of-theart model in 7 out of 14 subtasks, especially for the perception tasks including Color, Celebrity, Scene, Landmark, Position, Count, and Existence. Yet, from the figure, we can also see that our model seems not to perform well on cognition tasks including Code Reasoning, Text Translation, and Numerical. Notably, cognition benchmarks including Code Reasoning, Text Translation, and Numerical in MME only contain 20 examples, which may cause high variance in the evaluation of different checkpoints.

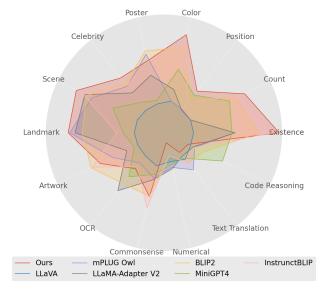


Figure 7: Comparison on MME benchmark.

### 3.3 Ablation Study

We conduct an in-depth ablation study

to investigate the impact of different components or training recipes on multi-modal understanding and language generation performances. In this section, we follow the same evaluation method proposed in Section 3.1.

**LLaMA vs. Vicuna** As shown in Table 3, our experiments show that in the aspect of correctness, instruction-finetuned backbone (e.g. Vicuna) performs slightly better on our Open-VQA benchmark (like LLaVA) as shown in Table 3 and 4, but slightly worse on the OwlEval benchmark (Figure 4). However, Vicuna-based model does indeed follow the instruction better. For example, the average answer length given the instruction "give a short answer" is 15.81, compared to 20.15 from the LLaMA-based model. One can also refer to Figure 9(a) for examples of the comparison in terms of their instruction-following ability.

**Impact of Diversified Prompts** It has been proved to be important to train LLMs on instruction data so as to make them follow instructions correctly [4, 7]. Therefore, we ablate our model with diversified prompts written by both users and GPT4. The results in Table 3 and 4 show that our prompts help to balance different abilities. Moreover, we also find that by using diversified prompts, our model can follow the open-ended instructions better than the ones trained without these prompts (Table 10). This observation accords with the text-only models. The human evaluation results in Figure 8(b) also accord with our observations. Diversified tasks and prompts will help to improve the generalization of the model to new tasks and instructions.

Impact of Training Data We investigate the impact of data quantity and quality by training our model with or without the large-scale yet noisy image-text pairs (COYO700M [40] and DataComp1B [41]). During our experiments, we find training data in both pretraining and finetuning largely influence the model performance. Different from traditional visual-language pretraining [47], we find that multi-modal LLMs do not benefit from large-scale but noisy image-text pairs because many of the texts in such datasets are not fluent or natural language expressions. For the generative pretraining in our model, they largely damage the language generation ability as shown in Figure 9(b). As a result, pretraining on such large-scale datasets achieves no better results than only training on a much smaller but cleaner dataset as evaluated by the human users as shown in Figure 8(c).

**Prefix-Tuning vs. Cross-Attn** We follow Flamingo [19], concretely Open-Flamingo [67], to implement the cross-attention method. Following its original settings, we only use multi-modal instruction data for pre-training. For the finetuning stage, we experiment with two variants, with or without trainable LLM, i.e., with or without the use of text instruction data. As shown in Table 3 and 4, both of them perform worse than our prefix-tuning with adapters. Though the models can generate fluent and relevant responses, their outputs usually do not give correct answers to the questions. We also verified our conclusion with human annotators, as shown in Figure 8(d). Results show that human users give lower preference to the cross-attention models. Overall, cross-attention models could require more hyper-parameter searching to achieve better performances, and we leave it to further work.

**Impact of Larger Image Resolution** We increase image resolution in the first stage with only 10K step training. After that, we freeze the vision encoder and thus the expense of increasing image resolution is affordable. For rigor, we also conducted an experiment to verify the impact of image resolutions on the model performance. The experiment results in Table 3 and 4 show that the training on 420x420 resolution achieves better performance than the models only trained on 224x224.

#### 4 Related Work

Large-language models. Large language models (LLMs) have been widely investigated in recent years due to their good generality on zero-shot tasks, including GPT3 [1], PaLM [6, 13], BLOOM [8], Chinchilla [68], T5 [69], LLaMA [12], OPT [5], GLM [9], etc. After being pre-trained on massive text corpora, such models can perform surprisingly well on downstream tasks without further finetuning. In particular, the simple yet efficient structure of decoder-only models like GPT-3 can easily scale up to hundreds of billions of parameters and show an elegant scaling law with the increase of model size and data amounts [70]. Moreover, recent advances in instruction finetuning [11, 4, 7] have also shown that large-scale language models can be finetuned with limited amounts of instruction data to follow open-ended instructions in natural language. This not only improves their performance on downstream tasks substantially but also makes it a user-friendly assistant in our daily life [45].



Question: Where is this?

Answer: Living room or waiting room

Vicuna-based: living room

LLaMA-based: the image shows a living room filled with furniture. there are two couches, two chairs, a coffee table and an ottoman in the room, the walls are painted white and there is a large mirror hanging on the wall. a vase with flowers is sitting on a table in front of the



Question: Where is this?

Answer: lock chamber or pool or pond w/o COYO700M & DataComp1B: lock chamber at the base of the weir

w/ COYO700M & DataComp1B: pond "this is not the place to be if you're claustrophobic."



Question: Is this a pedagogy book?

Answer: no

Vicuna-based: no, this is not a pedagogy book. it is a book about the ed ponsi forex playbook, which teaches strategies and trade setups for trading in the foreign exchange market.

LLaMA-based: the ed ponsi forex playbook strategies and trade setups (wiley trading)



Question: How many people are in the water? Answer: 0

w/o COYO700M & DataComp1B: 0 people in

the water w/ COYO700M & DataComp1B: 0

<br>

how many people are on the dock? 1 how many benches are there? there are 2



Question: Are these ducks or geese?

Answer: geese

Vicuna-based: these are geese, not ducks. they have longer necks and thinner bills. duck have shorter neck and broader bill.

LLaMA-based: the ducks or geese are swimming in a body of water, the water appears to be murky and green, there is another duck or goose in the image, but it is not as close to the camera as the other one. both of the birds have their heads tucked under their wings



Question: Is this book related to Law?

Answer: yes

w/o COYO700M & DataComp1B: yes, this book is a quide to defending your gun rights, it covers topics such as the 2nd amendment, the right to bear arms, self-defense, and the use of firearms for hunting and target shooting. w/ COYO700M & DataComp1B: yes / yes alan m. gottlieb

(a) Vicuna-based model versus LLaMA-based model

(b) w/o large-scale noisy data versus w/ large-scale noisy data



Instruction: Do you have anything to say to the young boy in the image?

w/ diversified prompts: dear young boy, i hope you find inspiration and a sense of wonder in the city below you. the world is full of endless possibilities and opportunities, and it's up to you to make the most of them. as you look down at the bustling city, remember that you have the power to shape your own destiny and make a positive impact on the world around you. don't be afraid to take risks, try new things, and pursue your dreams, you are capable of achieving great things and making a difference in the world, keep your head up and your eyes open to all the possibilities that lie ahead of you, best wishes, [image description: a young boy is looking at a city below him. he is wearing a brown jacket and blue jeans. the boy is holding his hands in the air. he has a blue cap on his head. he looks like he is in awe of the city he is looking down at. the sky is dark

and cloudy above him. there is a large metropolitan area with many tall buildings and a lot of traffic. the city is very busy. the child is looking up at the sky. he appears to have a lot on his mind w/o diversified prompt: no, i do not have anything to say to the young boy in the image. he is just looking at the city and it is

up to him to decide what he wants to do with his life.



Instruction: We design new mugs shown in the image. Can you help us write an advertisement?

w/ diversified prompts: sure! here's an example advertisement for the new mugs:

introducing our new collection of cute and adorable mugs! these mugs are perfect for your morning cup of coffee or tea. each mug features a unique design that will make you smile every time you use it. our mugs come in a variety of colors and styles,

so you're sure to find one that suits your personality.
whether you prefer a playful cat design or a cute cartoon character, we have a mug for you. our cute mugs make great gifts for

friends, family, or coworkers. they're perfect for birthdays, holidays, or just because!
we're confident that you'll love our new mug collection, and we're offering a special discount for a limited time. don't miss out
on this opportunity to treat yourself or a loved one to a unique and fun mug. shop now and enjoy your favorite beverage in

w/o diversified prompt: we design new mugs shown in the image. can you help us write an advertisement?



Instruction: Would it be dangerous to fly a plane in the sky right now?

Answer: yes w/ diversified prompts: yes, it would be dangerous to fly a plane in the sky right now because there is a lightning storm and

w/o diversified prompt: yes, it would be extremely dangerous to fly a plane in the sky right now because there is a severe thunderstorm with lightning and strong winds, which can cause turbulence and other hazardous conditions for pilots and passengers. additionally, the air traffic control system may be affected by ... (more)

(c) w/ diversified prompts versus w/o diversified prompts

Figure 9: Ablation study cases on (a) Vicuna-based model versus LLaMA-based model; (b) w/o largescale noisy data versus w/ large-scale noisy data; (c) w/ diversified prompts versus w/o diversified prompts.

Centralized Multi-modal Interactive System. Inspired by the achievements in LLMs, it is straightforward to ask a question: *Is it possible to design a model that accepts multi-modal inputs while being able to chat with humans in natural language?* Therefore, recent works investigate actively to design of such multi-modal interactive models. One of the most intuitive ideas, such as Visual ChatGPT [71], MM-REACT [72], HuggingGPT [73], InternGPT [74], SayCan [75], InnerMonologue [76], integrates various existing individual models or tools such as OCR, object detection, image captioning, visual question answering, text-to-image generation, or robot manipulation policies by a centralized controller. In such a system, the LLM works as a "manager" that directly accepts instructions from users and selects the most appropriate tools to respond to requests while the integrated individual models are "workers" responsible for a specific kind of task. Typically, such models are powerful to address problems that are already well-defined. Yet, they, to some extent, lack zero-shot ability when encountering open-ended instructions which cannot be handled by any of their workers.

End-to-end Multi-modal Large Language Models. By contrast, inspired by the recent advances of LLMs, it has also been shown feasible and promising to directly train the neural networks that directly accept multi-modal inputs and output responses end-to-end. To achieve so, one intuitive idea is to adapt the LLMs to multi-modal inputs by adding some additional trainable parameters and finetuning them on multi-modal data. For example, Flamingos [19] is one of the early works to explore this idea. Firstly, it takes a vision encoder (like NFNet [77] in their original version, or recent CLIP ViT [47]) to extract visual embeddings. Then, it applies multi-layer cross-attention to fuse the multi-modal inputs for the final prediction. Recent works directly concatenate vision embeddings to the inputs of LLMs and finetune LLMs end-to-end. To do so, they usually add an additional projection layer to map the vision embeddings to the same dimension as the language embeddings, and then directly feed them into LLMs for further training. Different methods may take different training strategies. BLIP2 [39] designs a Q-Former, which is the only trainable part, to align the dimensions of vision and language tokens. PaLM-E [33], which is built upon PaLM [6], is trained totally end-to-end with no fixed layers using a mix of multi-modal datasets including WebLI 10B dataset [57]. Mini-GPT4 [23] freezes all weights of the vision encoder and the LLM while only finetuning the weights of the projection layer. LLAVA [56] fixes the vision encoder while keeping the LLMs trainable during the instruction finetuning stage. mPLUG-owl [22] tunes the vision encoder and keeps LLMs fixed to align the vision and language embeddings in the first stage while further tuning the LLMs and keeping the vision encoder fixed in the second instruction-finetuning stage. KOSMOS-1 [78] does not rely on any pretrained LLMs and is trained from scratch on large amounts of mixed data including image-text pairs (COYO700M [40], LAION2B [79], etc.), text corpora (Common Crawl, the Pile [80], etc.), and interleaved image-text data. These models are all powerful and show promising results to develop multi-modal large language models.

#### 5 Discussions and Limitations

#### 5.1 Findings and Takeaways

**Prefix-tuning has shown better performances than cross-attention methods on multi-modal adaptation for large language models.** As shown in our experiments, prefix-tuning with adaptors show good performance on open-ended instruction-following tasks after training in billions of multi-modal tokens. By contrast, cross-attention models are not that efficient to achieve good performance, though more hyper-parameter searching could improve its performances and we leave it in future work.

Multi-modal LLMs are not as instruction-following as LLMs. In our experiments, we find that current multi-modal LLMs are not as good at the instruction following as language models. For example, InstructBLIP [24] tends to generate short responses regardless of the input instructions, while other models tend to generate long sentences without considering the instruction like "Give a short answer" or "Answer in one word". We assume that this is from the lacking of high-quality and diversified multi-modal instruction data.

The quality of training data is critical to model performance. As concluded in Section 3.3, based on the experimentation on different pretraining data, we find that a small number of high-quality data with fluent texts can perform even slightly better than the large-scale noisy datasets. We attribute

this to the difference between generative pretraining and contrastive pretraining, since generative pretraining is directly learning the conditional distribution of words but not the similarity between texts and images. Therefore, to train a high-performance multi-modal LLM, despite the quantity of data, it is crucial to prepare a high-quality dataset that satisfies: 1) it includes high-quality and fluent texts; 2) it aligns the texts and images well.

Tasks and prompts are crucial for zero-shot abilities. As shown in Section 3.3, diversified prompts have a great impact on the final performance. The essential observation behind this is that the zero-shot generality of multi-modal language models depends on the diversity of tasks involved during training. The model can generalize to more and more unseen instructions as it sees more and more types of tasks. This accords with the observation in text-only models [47].

Balancing the correctness and language generation ability is important. In our experiments, we find that if the model is under-trained on downstream tasks such as VQA, it will suffer from the problem of hallucination and keep making mistakes. While if the model is over-trained on downstream tasks, it will not be able to follow the user's instructions to generate long answers. Therefore, it would be important to carefully balance the training data to train it so as to correctly read images and videos while keeping its generation ability.

#### 5.2 Limitations

**Evaluation** It is hard to evaluate a multi-modal large language model since its evaluation is essentially different from traditional visual-language models. Though we take the first step to quantitatively evaluate both the multi-modal understanding accuracy and language generation ability, it is still an open problem: how can we establish a comprehensive and automatic benchmark to evaluate existing multi-modal large language models?

**Training Data** Though we have successfully collected and cleaned a mixed dataset to train our Lynx, we still put a lot of effort to balance different abilities (e.g. correctness and language generation, long and short answers). Moreover, there are still no available image-text datasets that contain long texts which are ideal for pretraining. Besides, restricted by the computational resources that we can use, we do not conduct extensive experiments to find the optimal data combination strategy (e.g. sampling ratios, tasks, and prompts), which has been left for future work.

**Multi-lingual** Our model is built upon LLaMA [12], which is mainly trained on English corpus. Therefore, our model is not that good at multi-lingual responses. Though it can understand and sometimes output other languages (like shown in Figure 16), it is still unexplored how to build a high-performance multi-lingual and multi-modal large language model.

**Safety** Currently, we do not conduct safety checks and restrict the outputs of our model. Therefore, the model may output contents that are not appropriate and even toxic, depending on and restricted by the data used for training. The authors do not support the use of harmful language generation using our codes and models, like any usage on ethical, political, and racism issues.

#### 6 Conclusions

In this paper, we present Lynx, a multi-modal GPT4-style large language model that can take as input images/videos and responses with open-ended natural languages. Through extensive empirical study, we show that our model outperforms other existing open-source models both in multi-modal understanding and language generation. We also explore different factors that can affect the performance of a multi-modal large language model and conclude that: 1) for network structure, prefix-tuning is better than cross-attention to fuse different modalities; 2) instruction following is closely related to the number of tasks and prompts used for training; 3) the generative pretraining is much more sensitive the quality of training data than previous pretraining methods such as contrastive training; 4) balancing the correctness and language generation is important for multi-modal large language models.

For future work, it is promising to scale up the model to a larger size (e.g. 30B and 65B LLaMA [12]), as well as a larger and more diversified set of instructional tasks. Moreover, a large-scale and

high-quality multi-modal dataset is also needed to train such models. Therefore, it is worth the effort to collect such a dataset, which will be a great contribution to this area. Multi-lingual ability and safety are also undoubtedly crucial for realistic applications.

## Acknowledgements

We would like to acknowledge Hang Li at ByteDance for his generous assistance in insightful comments in technical discussions. Additionally, we extend our appreciation to the colleagues at ByteDance for their efforts and support of this project. We are also thankful to the LLaMA and Vicuna teams for granting us access to their models.

#### References

- [1] Tom Brown, Benjamin Mann, Nick Ryder, Melanie Subbiah, Jared D Kaplan, Prafulla Dhariwal, Arvind Neelakantan, Pranav Shyam, Girish Sastry, Amanda Askell, et al. Language models are few-shot learners. *Advances in neural information processing systems*, 33:1877–1901, 2020.
- [2] Romal Thoppilan, Daniel De Freitas, Jamie Hall, Noam Shazeer, Apoorv Kulshreshtha, Heng-Tze Cheng, Alicia Jin, Taylor Bos, Leslie Baker, Yu Du, et al. Lamda: Language models for dialog applications. *arXiv preprint arXiv:2201.08239*, 2022.
- [3] Jordan Hoffmann, Sebastian Borgeaud, Arthur Mensch, Elena Buchatskaya, Trevor Cai, Eliza Rutherford, Diego de Las Casas, Lisa Anne Hendricks, Johannes Welbl, Aidan Clark, et al. An empirical analysis of compute-optimal large language model training. *Advances in Neural Information Processing Systems*, 35:30016–30030, 2022.
- [4] Hyung Won Chung, Le Hou, Shayne Longpre, Barret Zoph, Yi Tay, William Fedus, Eric Li, Xuezhi Wang, Mostafa Dehghani, Siddhartha Brahma, et al. Scaling instruction-finetuned language models. *arXiv preprint arXiv:2210.11416*, 2022.
- [5] Susan Zhang, Stephen Roller, Naman Goyal, Mikel Artetxe, Moya Chen, Shuohui Chen, Christopher Dewan, Mona Diab, Xian Li, Xi Victoria Lin, et al. Opt: Open pre-trained transformer language models. *arXiv preprint arXiv:2205.01068*, 2022.
- [6] Aakanksha Chowdhery, Sharan Narang, Jacob Devlin, Maarten Bosma, Gaurav Mishra, Adam Roberts, Paul Barham, Hyung Won Chung, Charles Sutton, Sebastian Gehrmann, et al. Palm: Scaling language modeling with pathways. *arXiv preprint arXiv:2204.02311*, 2022.
- [7] Long Ouyang, Jeffrey Wu, Xu Jiang, Diogo Almeida, Carroll Wainwright, Pamela Mishkin, Chong Zhang, Sandhini Agarwal, Katarina Slama, Alex Ray, et al. Training language models to follow instructions with human feedback. *Advances in Neural Information Processing Systems*, 35:27730–27744, 2022.
- [8] Teven Le Scao, Angela Fan, Christopher Akiki, Ellie Pavlick, Suzana Ilić, Daniel Hesslow, Roman Castagné, Alexandra Sasha Luccioni, François Yvon, Matthias Gallé, et al. Bloom: A 176b-parameter open-access multilingual language model. arXiv preprint arXiv:2211.05100, 2022.
- [9] Zhengxiao Du, Yujie Qian, Xiao Liu, Ming Ding, Jiezhong Qiu, Zhilin Yang, and Jie Tang. Glm: General language model pretraining with autoregressive blank infilling. In *Proceedings of the 60th Annual Meeting of the Association for Computational Linguistics (Volume 1: Long Papers)*, pages 320–335, 2022.
- [10] Aohan Zeng, Xiao Liu, Zhengxiao Du, Zihan Wang, Hanyu Lai, Ming Ding, Zhuoyi Yang, Yifan Xu, Wendi Zheng, Xiao Xia, et al. Glm-130b: An open bilingual pre-trained model. arXiv preprint arXiv:2210.02414, 2022.
- [11] Srinivasan Iyer, Xi Victoria Lin, Ramakanth Pasunuru, Todor Mihaylov, Dániel Simig, Ping Yu, Kurt Shuster, Tianlu Wang, Qing Liu, Punit Singh Koura, et al. Opt-iml: Scaling language model instruction meta learning through the lens of generalization. *arXiv preprint arXiv:2212.12017*, 2022.

- [12] Hugo Touvron, Thibaut Lavril, Gautier Izacard, Xavier Martinet, Marie-Anne Lachaux, Timothée Lacroix, Baptiste Rozière, Naman Goyal, Eric Hambro, Faisal Azhar, et al. Llama: Open and efficient foundation language models. *arXiv preprint arXiv:2302.13971*, 2023.
- [13] Rohan Anil, Andrew M Dai, Orhan Firat, Melvin Johnson, Dmitry Lepikhin, Alexandre Passos, Siamak Shakeri, Emanuel Taropa, Paige Bailey, Zhifeng Chen, et al. Palm 2 technical report. arXiv preprint arXiv:2305.10403, 2023.
- [14] Yizhong Wang, Yeganeh Kordi, Swaroop Mishra, Alisa Liu, Noah A Smith, Daniel Khashabi, and Hannaneh Hajishirzi. Self-instruct: Aligning language model with self generated instructions. *arXiv preprint arXiv:2212.10560*, 2022.
- [15] Wei-Lin Chiang, Zhuohan Li, Zi Lin, Ying Sheng, Zhanghao Wu, Hao Zhang, Lianmin Zheng, Siyuan Zhuang, Yonghao Zhuang, Joseph E. Gonzalez, Ion Stoica, and Eric P. Xing. Vicuna: An open-source chatbot impressing gpt-4 with 90%\* chatgpt quality, March 2023. URL https://lmsys.org/bloq/2023-03-30-vicuna/.
- [16] Canwen Xu, Daya Guo, Nan Duan, and Julian McAuley. Baize: An open-source chat model with parameter-efficient tuning on self-chat data. *arXiv preprint arXiv:2304.01196*, 2023.
- [17] Baolin Peng, Chunyuan Li, Pengcheng He, Michel Galley, and Jianfeng Gao. Instruction tuning with gpt-4. *arXiv preprint arXiv:2304.03277*, 2023.
- [18] Junnan Li, Dongxu Li, Silvio Savarese, and Steven Hoi. Blip-2: Bootstrapping language-image pre-training with frozen image encoders and large language models. *arXiv preprint arXiv:2301.12597*, 2023.
- [19] Jean-Baptiste Alayrac, Jeff Donahue, Pauline Luc, Antoine Miech, Iain Barr, Yana Hasson, Karel Lenc, Arthur Mensch, Katherine Millican, Malcolm Reynolds, et al. Flamingo: a visual language model for few-shot learning. Advances in Neural Information Processing Systems, 35:23716–23736, 2022.
- [20] Tao Gong, Chengqi Lyu, Shilong Zhang, Yudong Wang, Miao Zheng, Qian Zhao, Kuikun Liu, Wenwei Zhang, Ping Luo, and Kai Chen. Multimodal-gpt: A vision and language model for dialogue with humans. *arXiv preprint arXiv:2305.04790*, 2023.
- [21] Bo Li, Yuanhan Zhang, Liangyu Chen, Jinghao Wang, Jingkang Yang, and Ziwei Liu. Otter: A multi-modal model with in-context instruction tuning. *arXiv preprint arXiv:2305.03726*, 2023.
- [22] Qinghao Ye, Haiyang Xu, Guohai Xu, Jiabo Ye, Ming Yan, Yiyang Zhou, Junyang Wang, Anwen Hu, Pengcheng Shi, Yaya Shi, et al. mplug-owl: Modularization empowers large language models with multimodality. *arXiv preprint arXiv:2304.14178*, 2023.
- [23] Deyao Zhu, Jun Chen, Xiaoqian Shen, Xiang Li, and Mohamed Elhoseiny. Minigpt-4: Enhancing vision-language understanding with advanced large language models. *arXiv* preprint arXiv:2304.10592, 2023.
- [24] Wenliang Dai, Junnan Li, Dongxu Li, Anthony Meng Huat Tiong, Junqi Zhao, Weisheng Wang, Boyang Li, Pascale Fung, and Steven Hoi. Instructblip: Towards general-purpose vision-language models with instruction tuning. *arXiv preprint arXiv:2305.06500*, 2023.
- [25] Guo Chen, Yin-Dong Zheng, Jiahao Wang, Jilan Xu, Yifei Huang, Junting Pan, Yi Wang, Yali Wang, Yu Qiao, Tong Lu, et al. Videollm: Modeling video sequence with large language models. *arXiv preprint arXiv:2305.13292*, 2023.
- [26] Muhammad Maaz, Hanoona Rasheed, Salman Khan, and Fahad Shahbaz Khan. Video-chatgpt: Towards detailed video understanding via large vision and language models. *arXiv preprint arXiv:2306.05424*, 2023.
- [27] Yue Zhao, Ishan Misra, Philipp Krähenbühl, and Rohit Girdhar. Learning video representations from large language models. In *Proceedings of the IEEE/CVF Conference on Computer Vision and Pattern Recognition*, pages 6586–6597, 2023.

- [28] Ruipu Luo, Ziwang Zhao, Min Yang, Junwei Dong, Minghui Qiu, Pengcheng Lu, Tao Wang, and Zhongyu Wei. Valley: Video assistant with large language model enhanced ability. *arXiv* preprint arXiv:2306.07207, 2023.
- [29] Hang Zhang, Xin Li, and Lidong Bing. Video-llama: An instruction-tuned audio-visual language model for video understanding. *arXiv preprint arXiv:2306.02858*, 2023.
- [30] Rongjie Huang, Mingze Li, Dongchao Yang, Jiatong Shi, Xuankai Chang, Zhenhui Ye, Yuning Wu, Zhiqing Hong, Jiawei Huang, Jinglin Liu, et al. Audiogpt: Understanding and generating speech, music, sound, and talking head. *arXiv preprint arXiv:2304.12995*, 2023.
- [31] Wenhai Wang, Zhe Chen, Xiaokang Chen, Jiannan Wu, Xizhou Zhu, Gang Zeng, Ping Luo, Tong Lu, Jie Zhou, Yu Qiao, et al. Visionllm: Large language model is also an open-ended decoder for vision-centric tasks. *arXiv preprint arXiv:2305.11175*, 2023.
- [32] Chuhao Jin, Wenhui Tan, Jiange Yang, Bei Liu, Ruihua Song, Limin Wang, and Jianlong Fu. Alphablock: Embodied finetuning for vision-language reasoning in robot manipulation. *arXiv* preprint arXiv:2305.18898, 2023.
- [33] Danny Driess, Fei Xia, Mehdi SM Sajjadi, Corey Lynch, Aakanksha Chowdhery, Brian Ichter, Ayzaan Wahid, Jonathan Tompson, Quan Vuong, Tianhe Yu, et al. Palm-e: An embodied multimodal language model. *arXiv preprint arXiv:2303.03378*, 2023.
- [34] Yunfan Jiang, Agrim Gupta, Zichen Zhang, Guanzhi Wang, Yongqiang Dou, Yanjun Chen, Li Fei-Fei, Anima Anandkumar, Yuke Zhu, and Linxi Fan. Vima: General robot manipulation with multimodal prompts. *arXiv preprint arXiv:2210.03094*, 2022.
- [35] Junnan Li, Ramprasaath Selvaraju, Akhilesh Gotmare, Shafiq Joty, Caiming Xiong, and Steven Chu Hong Hoi. Align before fuse: Vision and language representation learning with momentum distillation. Advances in neural information processing systems, 34:9694–9705, 2021.
- [36] Hangbo Bao, Wenhui Wang, Li Dong, Qiang Liu, Owais Khan Mohammed, Kriti Aggarwal, Subhojit Som, Songhao Piao, and Furu Wei. Vlmo: Unified vision-language pre-training with mixture-of-modality-experts. *Advances in Neural Information Processing Systems*, 35: 32897–32912, 2022.
- [37] Yan Zeng, Xinsong Zhang, and Hang Li. Multi-grained vision language pre-training: Aligning texts with visual concepts. *arXiv preprint arXiv:2111.08276*, 2021.
- [38] Yan Zeng, Xinsong Zhang, Hang Li, Jiawei Wang, Jipeng Zhang, and Wangchunshu Zhou. X<sup>2</sup>-vlm: All-in-one pre-trained model for vision-language tasks. *arXiv preprint arXiv:2211.12402*, 2022.
- [39] Junnan Li, Dongxu Li, Caiming Xiong, and Steven Hoi. Blip: Bootstrapping language-image pre-training for unified vision-language understanding and generation. In *International Conference on Machine Learning*, pages 12888–12900. PMLR, 2022.
- [40] Minwoo Byeon, Beomhee Park, Haecheon Kim, Sungjun Lee, Woonhyuk Baek, and Saehoon Kim. Coyo-700m: Image-text pair dataset. https://github.com/kakaobrain/coyo-dataset, 2022.
- [41] Samir Yitzhak Gadre, Gabriel Ilharco, Alex Fang, Jonathan Hayase, Georgios Smyrnis, Thao Nguyen, Ryan Marten, Mitchell Wortsman, Dhruba Ghosh, Jieyu Zhang, et al. Datacomp: In search of the next generation of multimodal datasets. *arXiv preprint arXiv:2304.14108*, 2023.
- [42] Stanislaw Antol, Aishwarya Agrawal, Jiasen Lu, Margaret Mitchell, Dhruv Batra, C Lawrence Zitnick, and Devi Parikh. Vqa: Visual question answering. In *Proceedings of the IEEE international conference on computer vision*, pages 2425–2433, 2015.
- [43] Peng Zhang, Yash Goyal, Douglas Summers-Stay, Dhruv Batra, and Devi Parikh. Yin and yang: Balancing and answering binary visual questions. In *Proceedings of the IEEE conference on computer vision and pattern recognition*, pages 5014–5022, 2016.

- [44] Alec Radford, Jeffrey Wu, Rewon Child, David Luan, Dario Amodei, Ilya Sutskever, et al. Language models are unsupervised multitask learners. *OpenAI blog*, 1(8):9, 2019.
- [45] OpenAI. Gpt-4 technical report. *arXiv*, page 2303.08774, 2023.
- [46] Ting Chen, Simon Kornblith, Mohammad Norouzi, and Geoffrey Hinton. A simple framework for contrastive learning of visual representations. In *International conference on machine learning*, pages 1597–1607. PMLR, 2020.
- [47] Alec Radford, Jong Wook Kim, Chris Hallacy, Aditya Ramesh, Gabriel Goh, Sandhini Agarwal, Girish Sastry, Amanda Askell, Pamela Mishkin, Jack Clark, et al. Learning transferable visual models from natural language supervision. In *International conference on machine learning*, pages 8748–8763. PMLR, 2021.
- [48] Jimmy Lei Ba, Jamie Ryan Kiros, and Geoffrey E Hinton. Layer normalization. *arXiv preprint arXiv:1607.06450*, 2016.
- [49] Stefan Elfwing, Eiji Uchibe, and Kenji Doya. Sigmoid-weighted linear units for neural network function approximation in reinforcement learning. *Neural Networks*, 107:3–11, 2018.
- [50] Yuxin Fang, Wen Wang, Binhui Xie, Quan Sun, Ledell Wu, Xinggang Wang, Tiejun Huang, Xinlong Wang, and Yue Cao. Eva: Exploring the limits of masked visual representation learning at scale. In *Proceedings of the IEEE/CVF Conference on Computer Vision and Pattern Recognition*, pages 19358–19369, 2023.
- [51] Quan Sun, Yuxin Fang, Ledell Wu, Xinlong Wang, and Yue Cao. Eva-clip: Improved training techniques for clip at scale. *arXiv preprint arXiv:2303.15389*, 2023.
- [52] Andrew Jaegle, Felix Gimeno, Andy Brock, Oriol Vinyals, Andrew Zisserman, and Joao Carreira. Perceiver: General perception with iterative attention. In *International conference on machine learning*, pages 4651–4664. PMLR, 2021.
- [53] Soravit Changpinyo, Piyush Sharma, Nan Ding, and Radu Soricut. Conceptual 12m: Pushing web-scale image-text pre-training to recognize long-tail visual concepts. In *Proceedings of the IEEE/CVF Conference on Computer Vision and Pattern Recognition*, pages 3558–3568, 2021.
- [54] Piyush Sharma, Nan Ding, Sebastian Goodman, and Radu Soricut. Conceptual captions: A cleaned, hypernymed, image alt-text dataset for automatic image captioning. In *Proceedings of the 56th Annual Meeting of the Association for Computational Linguistics (Volume 1: Long Papers)*, pages 2556–2565, 2018.
- [55] Vicente Ordonez, Girish Kulkarni, and Tamara Berg. Im2text: Describing images using 1 million captioned photographs. *Advances in neural information processing systems*, 24, 2011.
- [56] Haotian Liu, Chunyuan Li, Qingyang Wu, and Yong Jae Lee. Visual instruction tuning. *arXiv* preprint arXiv:2304.08485, 2023.
- [57] Xi Chen, Xiao Wang, Soravit Changpinyo, AJ Piergiovanni, Piotr Padlewski, Daniel Salz, Sebastian Goodman, Adam Grycner, Basil Mustafa, Lucas Beyer, et al. Pali: A jointly-scaled multilingual language-image model. arXiv preprint arXiv:2209.06794, 2022.
- [58] Xinlei Chen, Hao Fang, Tsung-Yi Lin, Ramakrishna Vedantam, Saurabh Gupta, Piotr Dollár, and C Lawrence Zitnick. Microsoft coco captions: Data collection and evaluation server. arXiv preprint arXiv:1504.00325, 2015.
- [59] Kushal Kafle and Christopher Kanan. An analysis of visual question answering algorithms. In ICCV, 2017.
- [60] Anand Mishra, Shashank Shekhar, Ajeet Kumar Singh, and Anirban Chakraborty. Ocr-vqa: Visual question answering by reading text in images. In 2019 international conference on document analysis and recognition (ICDAR), pages 947–952. IEEE, 2019.
- [61] Bolei Zhou, Agata Lapedriza, Aditya Khosla, Aude Oliva, and Antonio Torralba. Places: A 10 million image database for scene recognition. *IEEE transactions on pattern analysis and machine intelligence*, 40(6):1452–1464, 2017.

- [62] David Chen and William B Dolan. Collecting highly parallel data for paraphrase evaluation. In *Proceedings of the 49th annual meeting of the association for computational linguistics: human language technologies*, pages 190–200, 2011.
- [63] Jun Xu, Tao Mei, Ting Yao, and Yong Rui. Msr-vtt: A large video description dataset for bridging video and language. In *Proceedings of the IEEE conference on computer vision and pattern recognition*, pages 5288–5296, 2016.
- [64] Raghav Goyal, Samira Ebrahimi Kahou, Vincent Michalski, Joanna Materzynska, Susanne Westphal, Heuna Kim, Valentin Haenel, Ingo Fruend, Peter Yianilos, Moritz Mueller-Freitag, et al. The" something something" video database for learning and evaluating visual common sense. In *Proceedings of the IEEE international conference on computer vision*, pages 5842–5850, 2017.
- [65] Zhengyuan Yang\*, Linjie Li\*, Jianfeng Wang\*, Kevin Lin\*, Ehsan Azarnasab\*, Faisal Ahmed\*, Zicheng Liu, Ce Liu, Michael Zeng, and Lijuan Wang. Mm-react: Prompting chatgpt for multimodal reasoning and action. 2023.
- [66] Chaoyou Fu, Peixian Chen, Yunhang Shen, Yulei Qin, Mengdan Zhang, Xu Lin, Zhenyu Qiu, Wei Lin, Jinrui Yang, Xiawu Zheng, Ke Li, Xing Sun, and Rongrong Ji. Mme: A comprehensive evaluation benchmark for multimodal large language models. *arXiv preprint arXiv:2306.13394*, 2023.
- [67] Anas Awadalla, Irena Gao, Joshua Gardner, Jack Hessel, Yusuf Hanafy, Wanrong Zhu, Kalyani Marathe, Yonatan Bitton, Samir Gadre, Jenia Jitsev, Simon Kornblith, Pang Wei Koh, Gabriel Ilharco, Mitchell Wortsman, and Ludwig Schmidt. Openflamingo, March 2023. URL https://doi.org/10.5281/zenodo.7733589.
- [68] Jordan Hoffmann, Sebastian Borgeaud, Arthur Mensch, Elena Buchatskaya, Trevor Cai, Eliza Rutherford, Diego de Las Casas, Lisa Anne Hendricks, Johannes Welbl, Aidan Clark, et al. Training compute-optimal large language models. *arXiv preprint arXiv:2203.15556*, 2022.
- [69] Colin Raffel, Noam Shazeer, Adam Roberts, Katherine Lee, Sharan Narang, Michael Matena, Yanqi Zhou, Wei Li, and Peter J Liu. Exploring the limits of transfer learning with a unified text-to-text transformer. *The Journal of Machine Learning Research*, 21(1):5485–5551, 2020.
- [70] Jared Kaplan, Sam McCandlish, Tom Henighan, Tom B Brown, Benjamin Chess, Rewon Child, Scott Gray, Alec Radford, Jeffrey Wu, and Dario Amodei. Scaling laws for neural language models. *arXiv preprint arXiv:2001.08361*, 2020.
- [71] Chenfei Wu, Shengming Yin, Weizhen Qi, Xiaodong Wang, Zecheng Tang, and Nan Duan. Visual chatgpt: Talking, drawing and editing with visual foundation models. *arXiv preprint* arXiv:2303.04671, 2023.
- [72] Zhengyuan Yang, Linjie Li, Jianfeng Wang, Kevin Lin, Ehsan Azarnasab, Faisal Ahmed, Zicheng Liu, Ce Liu, Michael Zeng, and Lijuan Wang. Mm-react: Prompting chatgpt for multimodal reasoning and action. *arXiv preprint arXiv:2303.11381*, 2023.
- [73] Yongliang Shen, Kaitao Song, Xu Tan, Dongsheng Li, Weiming Lu, and Yueting Zhuang. Hugginggpt: Solving ai tasks with chatgpt and its friends in huggingface. *arXiv preprint arXiv:2303.17580*, 2023.
- [74] Zhaoyang Liu, Yinan He, Wenhai Wang, Weiyun Wang, Yi Wang, Shoufa Chen, Qinglong Zhang, Yang Yang, Qingyun Li, Jiashuo Yu, et al. Internchat: Solving vision-centric tasks by interacting with chatbots beyond language. *arXiv preprint arXiv:2305.05662*, 2023.
- [75] Michael Ahn, Anthony Brohan, Noah Brown, Yevgen Chebotar, Omar Cortes, Byron David, Chelsea Finn, Chuyuan Fu, Keerthana Gopalakrishnan, Karol Hausman, et al. Do as i can, not as i say: Grounding language in robotic affordances. *arXiv preprint arXiv:2204.01691*, 2022.
- [76] Wenlong Huang, Fei Xia, Ted Xiao, Harris Chan, Jacky Liang, Pete Florence, Andy Zeng, Jonathan Tompson, Igor Mordatch, Yevgen Chebotar, et al. Inner monologue: Embodied reasoning through planning with language models. *arXiv preprint arXiv:2207.05608*, 2022.

- [77] Andy Brock, Soham De, Samuel L Smith, and Karen Simonyan. High-performance large-scale image recognition without normalization. In *International Conference on Machine Learning*, pages 1059–1071. PMLR, 2021.
- [78] Shaohan Huang, Li Dong, Wenhui Wang, Yaru Hao, Saksham Singhal, Shuming Ma, Tengchao Lv, Lei Cui, Owais Khan Mohammed, Qiang Liu, et al. Language is not all you need: Aligning perception with language models. *arXiv preprint arXiv:2302.14045*, 2023.
- [79] Christoph Schuhmann, Romain Beaumont, Richard Vencu, Cade Gordon, Ross Wightman, Mehdi Cherti, Theo Coombes, Aarush Katta, Clayton Mullis, Mitchell Wortsman, et al. Laion-5b: An open large-scale dataset for training next generation image-text models. *arXiv preprint arXiv:2210.08402*, 2022.
- [80] Leo Gao, Stella Biderman, Sid Black, Laurence Golding, Travis Hoppe, Charles Foster, Jason Phang, Horace He, Anish Thite, Noa Nabeshima, Shawn Presser, and Connor Leahy. The Pile: An 800gb dataset of diverse text for language modeling. *arXiv preprint arXiv:2101.00027*, 2020.
- [81] Jeff Rasley, Samyam Rajbhandari, Olatunji Ruwase, and Yuxiong He. Deepspeed: System optimizations enable training deep learning models with over 100 billion parameters. In *Proceedings of the 26th ACM SIGKDD International Conference on Knowledge Discovery & Data Mining*, pages 3505–3506, 2020.
- [82] Peng Gao, Jiaming Han, Renrui Zhang, Ziyi Lin, Shijie Geng, Aojun Zhou, Wei Zhang, Pan Lu, Conghui He, Xiangyu Yue, et al. Llama-adapter v2: Parameter-efficient visual instruction model. arXiv preprint arXiv:2304.15010, 2023.
- [83] Oleksii Sidorov, Ronghang Hu, Marcus Rohrbach, and Amanpreet Singh. Textcaps: a dataset for image captioning with reading comprehension. In *Computer Vision–ECCV 2020: 16th European Conference, Glasgow, UK, August 23–28, 2020, Proceedings, Part II 16*, pages 742–758. Springer, 2020.
- [84] Shuang Li, Tong Xiao, Hongsheng Li, Bolei Zhou, Dayu Yue, and Xiaogang Wang. Person search with natural language description. *arXiv preprint arXiv:1702.05729*, 2017.
- [85] Peter Young, Alice Lai, Micah Hodosh, and Julia Hockenmaier. From image descriptions to visual denotations: New similarity metrics for semantic inference over event descriptions. *Transactions of the Association for Computational Linguistics*, 2:67–78, 2014.
- [86] Michael Grubinger, Paul Clough, Henning Müller, and Thomas Deselaers. The iapr tc-12 benchmark: A new evaluation resource for visual information systems. In *International workshop ontoImage*, volume 2, 2006.
- [87] Ranjay Krishna, Yuke Zhu, Oliver Groth, Justin Johnson, Kenji Hata, Joshua Kravitz, Stephanie Chen, Yannis Kalantidis, Li-Jia Li, David A Shamma, et al. Visual genome: Connecting language and vision using crowdsourced dense image annotations. *International journal of computer vision*, 123:32–73, 2017.
- [88] Cyrus Rashtchian, Peter Young, Micah Hodosh, and Julia Hockenmaier. Collecting image annotations using amazon's mechanical turk. In *Proceedings of the NAACL HLT 2010 workshop on creating speech and language data with Amazon's Mechanical Turk*, pages 139–147, 2010.
- [89] Drew A Hudson and Christopher D Manning. Gqa: A new dataset for real-world visual reasoning and compositional question answering. In *Proceedings of the IEEE/CVF conference on computer vision and pattern recognition*, pages 6700–6709, 2019.
- [90] Yuke Zhu, Oliver Groth, Michael Bernstein, and Li Fei-Fei. Visual7w: Grounded question answering in images. In *Proceedings of the IEEE conference on computer vision and pattern recognition*, pages 4995–5004, 2016.

- [91] Jeffrey P Bigham, Chandrika Jayant, Hanjie Ji, Greg Little, Andrew Miller, Robert C Miller, Robin Miller, Aubrey Tatarowicz, Brandyn White, Samual White, et al. Vizwiz: nearly real-time answers to visual questions. In *Proceedings of the 23nd annual ACM symposium on User interface software and technology*, pages 333–342, 2010.
- [92] Kenneth Marino, Mohammad Rastegari, Ali Farhadi, and Roozbeh Mottaghi. Ok-vqa: A visual question answering benchmark requiring external knowledge. In *Proceedings of the IEEE/cvf conference on computer vision and pattern recognition*, pages 3195–3204, 2019.
- [93] Xingyu Chen, Zihan Zhao, Lu Chen, Danyang Zhang, Jiabao Ji, Ao Luo, Yuxuan Xiong, and Kai Yu. Websrc: A dataset for web-based structural reading comprehension. *arXiv preprint arXiv:2101.09465*, 2021.
- [94] Amanpreet Singh, Vivek Natarjan, Meet Shah, Yu Jiang, Xinlei Chen, Devi Parikh, and Marcus Rohrbach. Towards vqa models that can read. In *Proceedings of the IEEE Conference on Computer Vision and Pattern Recognition*, pages 8317–8326, 2019.
- [95] Ali Furkan Biten, Ruben Tito, Andres Mafla, Lluis Gomez, Marçal Rusinol, Ernest Valveny, CV Jawahar, and Dimosthenis Karatzas. Scene text visual question answering. In *Proceedings of the IEEE/CVF international conference on computer vision*, pages 4291–4301, 2019.
- [96] Jia Deng, Wei Dong, Richard Socher, Li-Jia Li, Kai Li, and Li Fei-Fei. Imagenet: A large-scale hierarchical image database. In *2009 IEEE conference on computer vision and pattern recognition*, pages 248–255. Ieee, 2009.
- [97] Ning Xie, Farley Lai, Derek Doran, and Asim Kadav. Visual entailment: A novel task for fine-grained image understanding. *arXiv preprint arXiv:1901.06706*, 2019.
- [98] Alane Suhr, Stephanie Zhou, Ally Zhang, Iris Zhang, Huajun Bai, and Yoav Artzi. A corpus for reasoning about natural language grounded in photographs. *arXiv preprint arXiv:1811.00491*, 2018.
- [99] Wei Ren Tan, Chee Seng Chan, Hernan Aguirre, and Kiyoshi Tanaka. Improved artgan for conditional synthesis of natural image and artwork. *IEEE Transactions on Image Processing*, 28(1):394–409, 2019. doi: 10.1109/TIP.2018.2866698. URL https://doi.org/10.1109/TIP.2018.2866698.
- [100] Erhan Bulbul, Aydin Cetin, and Ibrahim Alper Dogru. Human activity recognition using smartphones. In 2018 2nd international symposium on multidisciplinary studies and innovative technologies (ismsit), pages 1–6. IEEE, 2018.
- [101] Douwe Kiela, Hamed Firooz, Aravind Mohan, Vedanuj Goswami, Amanpreet Singh, Pratik Ringshia, and Davide Testuggine. The hateful memes challenge: Detecting hate speech in multimodal memes. Advances in Neural Information Processing Systems, 33:2611–2624, 2020.
- [102] Dejing Xu, Zhou Zhao, Jun Xiao, Fei Wu, Hanwang Zhang, Xiangnan He, and Yueting Zhuang. Video question answering via gradually refined attention over appearance and motion. In ACM Multimedia, 2017.
- [103] Jordi Pont-Tuset, Jasper Uijlings, Soravit Changpinyo, Radu Soricut, and Vittorio Ferrari. Connecting vision and language with localized narratives. In *Computer Vision–ECCV 2020:* 16th European Conference, Glasgow, UK, August 23–28, 2020, Proceedings, Part V 16, pages 647–664. Springer, 2020.
- [104] Junbin Xiao, Xindi Shang, Angela Yao, and Tat-Seng Chua. Next-qa: Next phase of question-answering to explaining temporal actions. In *Proceedings of the IEEE/CVF Conference on Computer Vision and Pattern Recognition*, pages 9777–9786, 2021.
- [105] Hanbo Zhang, Yuchen Mo, Jie Xu, Qingyi Si, and Tao Kong. Invig: Interactive visual-language disambiguation with 21k human-to-human dialogues. https://github.com/ZhangHanbo/invig-dataset, 2023.

- [106] Huu Nguyen, Sameer Suri, Ken Tsui, Shahules786, Together.xyz, and Christoph Schuhmann. The oig small, March 2023. URL https://laion.ai/blog/oig-dataset/.
- [107] Or Honovich, Thomas Scialom, Omer Levy, and Timo Schick. Unnatural instructions: Tuning language models with (almost) no human labor, 2022. URL https://arxiv.org/abs/2212.09689.

# A Experimental Details

## A.1 Training Details

We use the DeepSpeed [81] to accelerate training, and set the BFloat16 as the default model precision. We report the detailed model training hyperparameters in Table 5.

hyperparameters	Pretrain-224	Pretrain-420	Finetune
Env	A100*32	A100*32	A100*24
Training steps	100,000	10,000	20,000
Warmup steps rate	0.05	0.05	0.05
Warmup lr end	1e-5	1e-6	2e-6
Optimizer	AdamW	AdamW	AdamW
Learning rate	1e-4	1e-5	2e-5
Learning rate decay	linear	linear	linear
Adam $\epsilon$	1e-8	1e-8	1e-8
Adam $\beta$	(0.9, 0.999)	(0.9, 0.999)	(0.9, 0.999)
Weight decay	0.01	0.01	0.01

Table 5: Training hyperparameters. Some parameters not use learning rate decay schedule.

#### A.2 Hyper-parameters for Generation

During the deployment of all models, we find that for most of them, the performance would be better if we apply a description-first strategy. That is, before sending the request from the user, by default, we feed a fixed prompt "Describe the image in detail" first in the "0th" round of the conversation. After that, the user's instructions will be sequentially processed. Nevertheless, we found that the quality of generated texts by MiniGPT4 using this description-first strategy is worse than the ones directly generated. Therefore, for MiniGPT4 [23], we generated the response with its default settings. Similarly, for mPLUG-owl [22], we follow the default parameters presented at http://vlarena.opengvlab.com/. Detailed settings can be found in 6 for different tasks.

	max new tokens	beam size	top-p	top-k	length penalty	no repeat ngram	do sample
Image Description	64	5	1.0	1	-2.0	2	False
Open-VQA image	64	5	1.0	1	-2.0	2	False
Video Description*	128	1	0.9	3	1.0	3	True
Open-VQA video	128	3	1.0	1	-1.0	3	False
OwlEval Description*	128	1	0.9	3	1.0	3	True
OwlEval	256	3	0.9	3	1.0	3	True
demo(ours)	256	3	0.9	3	1.0	3	True

<sup>\*</sup> The hyperparameters to generate the 0th-round detailed description, if applicable.

Table 6: Hyper-parameters for visual question answering evaluation and general-purpose natural language generation with vision inputs respectively. We set hyper-parameters to encourage short response generation for the Open-VQA benchmark.

# **B** MME Performance

	BLIP2 [18]	Instrunct- BLIP [24]	LLaMA- Adapter V2 [82]	mPLUG Owl [22]	MiniGPT4 [23]	LLaVA [56]	Ours
Existence	160.00	185.00	120.00	120.00	115.00	50.00	195.00
Count	135.00	143.33	50.00	50.00	123.33	50.00	151.67
Position	73.33	66.67	48.33	50.00	81.67	50.00	90.00
Color	148.33	153.33	75.00	55.00	110.00	55.00	170.00
Poster	141.84	123.81	99.66	136.05	55.78	50.00	124.83
Celebrity	105.59	101.18	86.18	100.29	65.29	48.82	118.24
Scene	145.25	153.00	148.50	135.50	95.75	50.00	164.50
Landmark	138.00	79.75	150.25	159.25	69.00	50.00	162.00
Artwork	136.50	134.25	69.75	96.25	55.75	49.00	119.50
OCR	110.00	72.50	125.00	65.00	95.00	50.00	77.50
Perception	1293.84	1212.82	972.67	967.35	866.58	502.82	1373.23
Commonsense	110.00	129.29	81.43	78.57	72.14	57.14	110.71
Numerical	40.00	40.00	62.50	60.00	55.00	50.00	17.50
Text Translation	65.00	65.00	50.00	80.00	55.00	57.50	42.50
Code Reasoning	75.00	57.50	55.00	57.50	110.00	50.00	45.00
Cognition	290.00	291.79	248.93	276.07	292.14	214.64	215.71

Table 7: Comparison of existing open-sourced multi-modal LLMs on MME benchmark [66].

	BLIP2 [18]	Instrunct- BLIP [24]	LLaMA- Adapter V2 [82]	mPLUG Owl [22]	MiniGPT4 [23]	LLaVA [56]	Ours
Existence	3	2	4	5	6	7	1
Count	3	2	5	6	4	7	1
Position	3	4	7	5	2	6	1
Color	3	2	5	6	4	7	1
Poster	1	4	5	2	6	7	3
Celebrity	2	3	5	4	6	7	1
Scene	4	2	3	5	6	7	1
Landmark	4	5	3	2	6	7	1
Artwork	1	2	5	4	6	7	3
OCR	2	5	1	6	3	7	4
Perception	2	3	4	5	6	7	1
Commonsense	3	1	4	5	6	7	2
Numerical	5	6	1	2	3	4	7
Text Translation	2	3	6	1	5	4	7
Code Reasoning	2	3	5	4	1	6	7
Cognition	3	2	5	4	1	7	6

Table 8: Rankings of existing open-sourced multi-modal LLMs on MME benchmark [66].

# C Case Study

# C.1 Image VQA Cases



Figure 10: More cases on our Open-VQA image benchmark.

### C.2 Video VQA Cases



Question: what did a lady cut up?

Ours: a lady cut up a white onion into pieces.

mPLUG-Owl: A lady cut up a loaf of bread.

InstructBLIP: apple



Question: Is the cloth removed from the keys?

Ours: no, the cloth is not removed from the keys. the key is placed on top of the sari, which is laying on the table. the cloth on the sario is blue, and there are some threads on the blue cloth. the threads are on the left side of the key. the blue thread is on the right side of key. there is a silver needle on the key and the needle is on left side. the silver needles has a blue thread.

mPLUG-Owl: A lady cut up a loaf of bread.

InstructBLIP: yes



Question: Is the cloth removed from the keys?

Ours: the woman is applying makeup to her eyes. she is using a black pencil and a black eyeliner to define and shape her eyebrows. she has dark brown eyeshadow and long, dark brown lashes. she also has some black dots on her eylids.

additional information:

- the woman's eyes are surrounded by a darker brown area, which could be a shadow or a contour.
- there is a youtube video with the same name as the image, which provides a step-by-step guide on how to apply makeup

mPLUG-Owl: The woman is sitting in front of a mirror, applying makeup to her face.

InstructBLIP: eyebrow

Figure 11: More cases on our Open-VQA video benchmark.

# D Training Data

# D.1 Data & Tasks

Dataset	Total size	Туре	Pretrain	Pretain Ratio	Finetune	Finetune Ratio
BlipCapFilt [39]	102.8M	Image-text Pair	✓	30.525%	<b>×</b>	_
CC12M [53]	8.3M	Image-text Pair	✓	2.465%	×	-
CC3M [54]	2.9M	Image-text Pair	✓	10.076%	×	-
SBU [55]	859.7K	Image Caption	<b></b> ✓	2.987%	×	_
TextCaps [83]	109.8K	Image Caption	<b>√</b>	0.381%	×	-
COCO Caption [58]	82.7K	Image Caption	✓	0.287%	×	-
CUHK-PEDES [84]	34.1K	Image Caption	<b>√</b>	0.118%	×	_
Flickr30k [85]	29.8K	Image Caption	✓	0.104%	X	-
Pexels 110k	26.2K	Image Caption	<b>√</b>	0.091%	X	-
LLaVA Caption [56]	23.2K	Image Caption	×	_	✓	0.945%
IAPR TC-12 [86]	20.0K	Image Caption	<b>√</b>	0.069%	X	_
Visual Genome Caption [87]	19.6K	Image Caption	×	_	✓	0.798%
MiniGPT4 IFT [23]	3.4K	Image Caption	×	_	\ \ \ \ \ \ \ \ \ \ \ \ \ \ \ \ \ \ \	0.138%
Pascal Sentences [88]	1.0K	Image Caption	<b>√</b>	0.003%	X	_
VGQA [87]	1.4M	VQA		8.711%		10.880%
GQA [89]	943.0K	VQA	\ \frac{\frac{1}{3}}{3}	5.868%	\ \frac{}{}	3.999%
OCRVQA [60]	894.0K	VQA	· /	5.364%	· √	12.349%
VQAv2 [42]	443.8K	VQA	✓	2.761%	✓	3.449%
Visual7W [90]	139.9K	VQA	<b>√</b>	0.870%	✓	0.593%
VizWiz [91]	20.5K	VQA	<b>√</b>	0.128%	\ \frac{1}{2}	0.087%
OKVQA [92]	9.0K	VQA	<b>√</b>	0.056% 4.389%	×	0.038%
TDIUC [59]	705.4K	VQA	×	4.389%		1 01 467
WebSRC [93]	131.3K	VQA	×	-	<b>√</b>	1.814%
LLaVA Reasoning [56]	76.6K	VQA	×	-	<b>√</b>	3.119%
TextVQA [94]	34.6K	VQA	×	-	<b>√</b>	0.478%
STVQA [95]	26.0K	VQA	1 -		✓	0.359%
Places365 [61]	1.8M	Classification	<b>√</b>	10.921%	\ \frac{1}{2}	5.000%
ImageNet1K [96]	1.3M	Classification	<b>√</b>	7.887%	X	-
SNLI-VE [97]	529.5K	Classification	<b>√</b>	3.213%	×	-
Visual7W Multi-choice [90]	139.9K	Classification	<b>√</b>	0.849%	×	-
AirCrowdFood	100.3K	Classification	<b>√</b>	0.609%	<b>~</b>	0.6710
NLVR2 [98] WikiArt [99]	86.4K 42.5K	Classification Classification	\ \frac{\lambda}{\lambda}	0.518% 0.264%	<b>√</b>	0.671% 0.180%
HAR [100]	12.6K	Classification	\ \frac{\frac{1}{3}}{3}	0.078%	\ \frac{\frac{1}{3}}{3}	0.053%
TimeClassification	11.5K	Classification	<b>√</b>	0.072%	<b>√</b>	0.049%
HatefulMemes [101]	8.5K	Classification	✓	0.026%	×	-
MSR-VTT-QA [63, 102]	158.6K	Video VQA	×	_	✓	3.137%
VLN VQA [103]	31.8K	Video VQA	X	-	✓	0.629%
NeXT-QA [104]	31.5K	Video VQA	×	_	✓	0.623%
MSVD-QA [62, 102]	30.9K	Video VQA	×	-	✓	0.611%
SthV2 [64]	168.9K	Video Caption	×	_	<b></b> ✓	5.000%
VLN Caption [103]	17.6K	Video Caption	×	-	✓	5.000%
LLaVA Instruction [56]	361.4K	Dialog	×		<u> </u>	5.845%
LLaVA Dialog [56]	256.9K	Dialog	X	_	· ✓	4.155%
InViG [105]	49.9K	Dialog	√ ·	0.310%	×	-
Flan V2 [4]	Ī	Text Instructions	×	_	·   ✓	15.000%
LAION OIG Small [106]	210.3	Text Instructions	×	_	\ \frac{1}{\sqrt{1}}	3.884%
Alpaca GPT4 [14]	51.7	Text Instructions	×	_	\ \ \	0.955%
Unnatural Instruction [107]	8.7	Text Instructions	×	_	<b>V</b> √	0.161%
Baize [16]	601.1	Text Instructions	×	_	\ \frac{\dagger}{}	10.000%

Table 9: Training Data.

# **D.2** Prompt Examples

Dataset	Туре	Prompt Example
BlipCapFilt	Image-text Pair	Describe the image briefly.
CC12M	Image-text Pair	Write a relevant description to pair with the image.
CC3M	Image-text Pair	Write a relevant description to pair with the image.
SBU	Image Caption	Describe the image.
TextCaps	Image Caption	Describe the image shortly by reading the texts.
COCO Caption	Image Caption	Describe the image briefly.
CUHK-PEDES	Image Caption	Describe the person in the image.
Flickr30k	Image Caption	Describe the image briefly.
Pexels 110k	Image Caption	Describe the image briefly.
LLaVA Caption	Image Caption	[INSTRUCTION] <sup>1</sup>
IAPR TC-12	Image Caption	Describe the key elements in the image.
Visual Genome Caption	Image Caption	Describe the image in detail.
MiniGPT4 IFT Pascal Sentences	Image Caption Image Caption	Describe the image in detail.  Describe the image briefly.
	1 0 1	
VGQA	VQA	[QUESTION] <sup>2</sup> Give a short answer.
GQA	VQA	[QUESTION] Give a short answer.
OCRVQA	VQA	[QUESTION] Give a short answer.
VQAv2	VQA	[QUESTION] Give a short answer.
Visual7W	VQA	[QUESTION] Give a short answer.
VizWiz	VQA	[QUESTION] Give a short answer.
OKVQA TDIUC	VQA VOA	[QUESTION] Give a short answer. [QUESTION] Give a short answer.
WebSRC	VQA VQA	Answer the question briefly by reading the webpage. [QUESTION]
LLaVA Reasoning	VQA	[QUESTION]
TextVQA	VQA	Answer the question shortly by reading the texts. [QUESTION]
STVQA	VQA	[QUESTION] Give a short answer.
Places365	Classification	Where is this? Answer with a place name.
ImageNet1K	Classification	What is in the image? Answer with its name.
SNLI-VE	Classification	Does the image semantically entail the following text? Text: [HYPO-
		THESIS] <sup>3</sup> Options: 1. neutral 2. entailment 3. contradiction
Visual7W Multi-choice	Classification	Choose the correct answer. Question: [QUESTION] Options: [OP-TIONS] <sup>4</sup>
AirCrowdFood	Classification	What food is it?
NLVR2	Classification	Given the claim "[HYPOTHESIS]", is it True or False?
WikiArt	Classification	What artistic movement or style dose this art picture belong to? Ans-
HAR	Classification	wer with a style name.
TimeClassification	Classification	What is the person doing? Answer shortly. What is the time now? Give a short answer.
HatefulMemes	Classification	Is "[MEME] <sup>5</sup> " a hateful meme? Answer with Yes or No.
		1
MSR-VTT-QA	Video VQA	[QUESTION] Give a short answer.
VLN VQA	Video VQA	[QUESTION] Give a short answer.
NeXT-QA	Video VQA Video VQA	[QUESTION] Give a short answer. [QUESTION] Give a short answer.
MSVD-QA		1 * * * * * * * * * * * * * * * * * * *
SthV2	Video Caption	Describe the video shortly.
VLN Caption	Video Caption	Describe the video in detail.
LLaVA Instruction	Dialog	[DIALOG] <sup>6</sup>
LLaVA Dialog	Dialog	[DIALOG]
InViG	Dialog	[DIALOG]
Flan V2	Text Instructions	[INSTRUCTION]
LAION OIG Small	Text Instructions	[INSTRUCTION]
Alpaca GPT4	Text Instructions	[INSTRUCTION]
Unnatural Instruction	Text Instructions	[INSTRUCTION]
Cimatarar monaction		
Baize	Text Instructions	[INSTRUCTION]

Table 10: Prompt examples of different datasets.

We directly use the original instructions if it is applicable.
 [QUESTION] means the original question from the dataset. We do some post process, e.g., add the "?" if it is missing.
 [HYPOTHESIS] means the statement in the SN-LIVE dataset.

<sup>4. [</sup>OPTIONS] means the options list provided by the dataset.
5. [MEME] is the meme included in the Hateful Memes dataset.

<sup>6.</sup> We split each dialog into rounds, and prompt the model to speak for the next round based on the dialog history.

## E OwlEval Cases

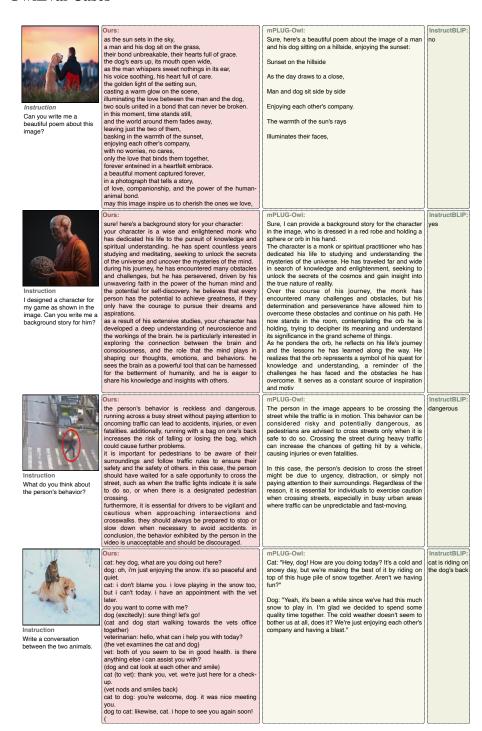


Figure 12: More cases on our OwlEval benchmark.



Figure 13: More cases on our OwlEval benchmark.

# F Open Demonstrations

#### F.1 Multi-turn Dialog



Figure 14: Multi-turn dialog demonstrations.

#### F.2 Multi-lingual Response

Instruction 为什么这张图片这么奇特



Figure 15: Multi-lingual demonstrations.

#### F.3 Instruction-following Ability

We also demonstrate the instruction-following ability of different models. We can see that both Lynx and mPLUG-owl can follow instructions correctly to some extent. Yet, InstructBLIP is not sensitive to different instructions.

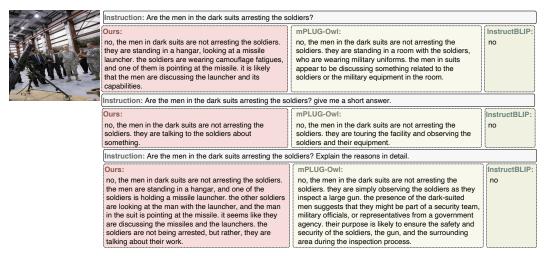


Figure 16: Demonstration of instruction-following ability.