# Electromagnetic form factors for nucleons in short-range correlations

Wanli Xing<sup>a</sup>, Xuan-Gong Wang<sup>a</sup>, Anthony W. Thomas<sup>a</sup>

<sup>a</sup> CSSM, Department of Physics, University of Adelaide, Adelaide SA 5005, Australia

#### Abstract

Abstract
Recent experimental studies have led to the suggestion that short-range correlations may be a major contributor to the nuclear EMC effect. This hypothesis requires that the structure function for nucleons involved in short-range correlations should be heavily suppressed compared to that of a free nucleon. Based on calculations performed within an AdS/QCD motivated, light-front quark-disuppression of the nucleon structure function leads to a strong suppression of the nucleon structure function leads to a strong suppression of the nucleon structure function leads to a strong suppression of the nucleon structure function leads to a strong suppression of the nucleon function leads to a strong suppression of the nucleon structure function leads to a strong suppression of the nucleon structure function leads to a strong suppression of the nucleon function leads to a strong suppression of the nucleon structure function leads to a strong suppression of the nucleon structure function leads to a strong suppression of the nucleon structure function leads to a strong suppression of the nucleon structure function leads to a strong suppression of the nucleon structure function leads to a strong suppression of the nucleon structure function leads to a strong suppression of the nucleon structure function leads to a strong suppression of the nucleon structure function in 1983 [1], the effect heads of the strong mean scalar in the field approach one expects to find significant polarised EMC effect [2]. On the theoretical side, however, the mechanism underlying the effect of the strong mean scalar and vector structure functions in SRC under the hypothesis as evidence that the parton distributions are most promising. On the theoretical side, however, the mechanism underlying from the effects of the strong mean scalar and vector fields inside nucleon structure functions proposed in the SRC under the hypothesis (30). Here we examine the effect on the electromagnetic to searce of the EMC effect [14, 15, 16, 17, 18]

Short range correlations describe the experimentally verified phenomenon that in a nucleus, nucleons sometimes form temporary pairs that scatter into a state of high relative momentum, naturally associated with a short distance scale [21, 22]. If the structure of a nucleon involved in an SRC were modified, the fact that leptons can at times scatter from such a nucleon would lead to a modification of the DIS cross section. Empirically, the probability of a nucleon being found in an SRC pair is strongly correlated with the magnitude of the EMC effect [23]. This observation has led many to consider that SRC may even be the main driving-force behind the EMC effect.

It has been realised that these two models give very different predictions regarding the polarised EMC effect. In particular, within the SRC-driven EMC model there should be essen-

the numerical results in Sec. 4. Finally, in Sec. 5 we summarise our conclusions.

### 2. Structure functions in SRC

The defining feature of the SRC approach is that, for a nucleus with mass number A, the modification to its nuclear structure function,  $F_2^A$ , is caused by proton-neutron (*np*) SRC pairs, of which there are  $n_{\text{SRC}}^A$  in a nucleus. Nucleons not in an SRC pair are unmodified. That is [23],

$$F_2^A = (Z - n_{\text{SRC}}^A)F_2^p + (N - n_{\text{SRC}}^A)F_2^n + n_{\text{SRC}}^A(F_2^{p*} + F_2^{n*}).$$
(1)

March 22, 2024

where  $F_2^p$ ,  $F_2^n$  are the unmodified free nucleon structure functions.  $F_2^{p*}$  and  $F_2^{n*}$  can then be interpreted as the structure functions of nucleons in an SRC pair. Of course, this approach is a little simplified in that the well known growth of the EMC ratio as  $x \rightarrow 1$  caused by Fermi motion [31] is neglected. This leads to the rise in the ratio at large x shown in Fig. 1, which is not directly related to the change in the structure function caused by SRC.

The SRC model of the EMC effect for the deuteron was critically examined in Ref. [32]. An unusual feature of the SRC model, which was pointed out there, is that the ratio of the nucleon structure function in the SRC model against that of deuteron,

$$\frac{F_2^{p^*} + F_2^{n^*}}{F_2^d} \approx \frac{F_2^{p^*} + F_2^{n^*}}{F_2^p + F_2^n},\tag{2}$$

has a very sharp drop-off, as indicated in Fig. 1. The approximation  $F_2^d \approx F_2^p + F_2^n$  is justified because we will be interested in the region  $x \leq 0.7$ , where the ratio  $F_2^d/(F_2^p + F_2^n)$  is typically within a few percent of unity [32, 34]. So Fig. 1 demonstrates that the nucleon structure function in the SRC model is vastly suppressed compared to that of a free nucleon.

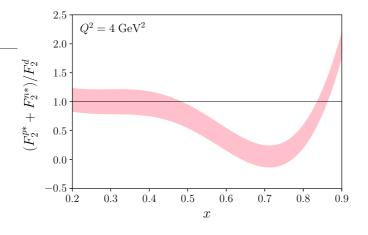


Figure 1: Ratio of the off-shell nucleon structure function in the SRC model to the deuteron structure function  $(F_2^{p^*} + F_2^{n^*})/F_2^d$ . This graph is similar to Fig. 2 of Ref. [32] but recalculated by taking  $n_{\text{SRC}}^d = 0.04$ . Note that for  $x \leq 0.7$ ,  $F_2^d \approx F_2^p + F_2^d$ , the free nucleon structure function.

The structure function ratio in Fig. 1 depends on the value of  $n_{SRC}^d$ . It may drop below 0 at some point if we take  $n_{SRC}^d = 0.03$  [32]. In large x region, the ratio increases because of Fermi motion. The crucial feature is the sharp drop-off of the structure function in the valence region between  $x \sim 0.5$  to  $x \sim 0.7$ . This makes the off-shell structure function predicted by the SRC model drastically different from that in mean-field models. While unusual, this may not be problematic by itself since the individual nucleon structure function is not experimentally observable. However, one might well ask whether such a drastic change in the off-shell DIS structure function might have consequences in other physical observables, such as the form factors describing elastic scattering. A study in a

two-component holographic model by Kim and Miller found relatively small effects [33]. However, we find it interesting to explore the model dependence of that conclusion.

The main objective of this paper is thus to address the question of whether the suppression observed in the structure function shown in Fig. 1 has an impact on the electromagnetic form factors for nucleons in SRC pairs.

### 3. Form Factors in SRC

In this section, we first provide a qualitative response to our central question based on quark-hadron duality [35, 36]. Then we perform a quantitative analysis using the AdS/QCD wave functions corresponding to the light front quark-diquark model introduced in Ref. [37], which connects the structure functions and the form factors in a straightforward manner.

# 3.1. Quark-hadron duality

In a deep-inelastic scattering (DIS) experiment, let the hadron target have momentum p, and the incoming virtual photon have momentum q. The hadronic tensor is then

$$W^{\mu\nu} = W_1(x, Q^2) \left( -g^{\mu\nu} + \frac{q^{\mu}q^{\nu}}{q^2} \right) + \frac{W_2(x, Q^2)}{M^2} \left( p^{\mu} - \frac{q \cdot p}{q^2} q^{\mu} \right) \left( p^{\nu} - \frac{q \cdot p}{q^2} q^{\nu} \right).$$
(3)

In the Bjorken limit, the cross section may be expressed in terms of the DIS structure functions, for example,  $W_2(x, Q^2) \xrightarrow{Bj \lim} W_2^{\text{DIS}}(x)$ . We expect that suppression of the DIS structure function  $W_2^{\text{DIS}}(x)$  might lead to suppressed elastic scattering form factors  $F_{1,2}(Q^2)$ . A quick, albeit qualitative, way to see this is based upon the concept of quark-hadron duality [35, 36]. This begins with the observation that for a structure function, say  $vW_2(x, Q^2)$ , where  $v \equiv q^0$  in the laboratory frame, its integral

$$\int_{x_1}^{x_2} dx \, v W_2(x, Q^2) \,, \tag{4}$$

is roughly constant for different values of  $Q^2$ . This is known as quark-hadron duality, and leads to the result that

$$\int_{1-\epsilon}^{1} dx \, v W_2^{\text{DIS}}(x) \approx \int_{1-\epsilon}^{1} dx \, v W_2(x, Q^2) \,, \tag{5}$$

where the right-hand side is proportional to the elastic form factors. Indeed, for elastic scattering [38]

$$W_2(\nu, Q^2) = \frac{G_E^2(Q^2) + \frac{Q^2}{4M^2}G_M^2(Q^2)}{1 + \frac{Q^2}{4M^2}}\delta(\nu - \frac{Q^2}{2M}), \quad (6)$$

so that, at finite  $Q^2$ ,  $vW_2(x, Q^2)$  contains a spike in the region  $x \rightarrow 1$  representing elastic scattering. A suppression in the DIS structure function  $W_2^{\text{DIS}}(x)$  necessarily leads to a suppression in the elastic form factors, at lower  $Q^2$  notably the electric form factor.

3.2. Light front quark-diquark model with AdS/QCD wave functions

Here we summarise the formalism introduced in Ref. [37], which is used to investigate quantitatively the relationship between DIS structure functions and elastic form factors.

In the quark model, the proton state is represented as  $p = |uud\rangle$  and the neutron as  $n = |udd\rangle$ . In the quark-diquark model, two of the three valence quarks in a proton combine to form a diquark state, which can be a scalar with third component of isospin 0, or a vector with third component of isospin 0 or 1. The three possibilities give rise to states  $|u(ud)^0\rangle \equiv |uS^0\rangle$ ,  $|u(ud)^0\rangle \equiv |uA^0\rangle$  and  $|d(uu)^1\rangle \equiv |dA^1\rangle$  respectively, where the superscripts refer to the third component of isospin. The whole the proton state is thus

$$|P,\pm\rangle = C_S |uS^0\rangle^{\pm} + C_V |uA^0\rangle^{\pm} + C_{VV} |dA^1\rangle^{\pm},$$
 (7)

where the superscript  $\pm$  refers to spin. The constants  $C_S, C_V, C_{VV}$  cannot be calculated from the model and must be fitted to experimental data. We take their values from Ref. [37],  $C_S^2 = 1.3872, C_V^2 = 0.6128$  and  $C_{VV}^2 = 1$ . Note that we obtain the neutron state by interchanging  $u \leftrightarrow d$  in the proton state.

The Dirac and Pauli form factors can be decomposed into flavour form factors as  $F_i^{p(n)} = e_u F_i^{u(d)} + e_d F_i^{d(u)}$  for i = 1, 2, and the flavour form factors themselves can be decomposed into form factors associated with the scalar and vector diquarks [39]:

$$F_i^{(u)}(Q^2) = C_S^2 F_i^S(Q^2) + C_V^2 F_i^{(V)}(Q^2),$$
(8)

$$F_i^{(d)}(Q^2) = C_{VV}^2 F_i^{(VV)}(Q^2).$$
(9)

The form factors,  $F_i$ , assume very simple forms when calculated using light-front wavefunctions [40]. A defining feature of the light-front quark-diquark model used in Ref. [37] is its choice of a modified AdS/QCD wavefunction [37, 41, 42]. Here we simply present the final results:

$$F_1^{(S)}(Q^2) = N_S^2 R_1^{(u)}(Q^2), \tag{10}$$

$$F_2^{(S)}(Q^2) = N_S^2 R_2^{(u)}(Q^2), \tag{11}$$

$$F_1^{(V)}(Q^2) = \left(\frac{1}{3}N_0^{(u)2} + \frac{2}{3}N_1^{(u)2}\right)R_1^{(u)}(Q^2), \qquad (12)$$

$$F_2^{(V)}(Q^2) = -\frac{1}{3}N_0^{(u)2}R_2^{(u)}(Q^2),$$
(13)

$$F_1^{(VV)}(Q^2) = \left(\frac{1}{3}N_0^{(d)2} + \frac{2}{3}N_1^{(d)2}\right)R_1^{(d)}(Q^2), \qquad (14)$$

$$F_2^{(VV)}(Q^2) = -\frac{1}{3}N_0^{(d)2}R_2^{(d)}(Q^2).$$
 (15)

ν	$a_1^{\nu}$	$b_1^{\nu}$	$a_2^{\nu}$	$b_2^{\nu}$	$\delta^{\nu}$
и	0.280	0.1716	0.84	0.2284	1.0
d	0.5850	0.7000	0.9434	0.64	1.0

Table 1: The free parameters at  $\mu_0^2 = 0.098 \text{ GeV}^2$ .

If we let v = u, d, then  $R_1^{(v)}(Q^2)$  and  $R_2^{(v)}(Q^2)$  are given by

$$R_{1}^{(\nu)}(Q^{2}) = \int dx \left[ T_{1}^{(\nu)}(x) \frac{(1-x)^{2}}{\delta^{\nu}} + T_{2}^{(\nu)}(x) \frac{(1-x)^{4}}{(\delta^{\nu})^{2}} \frac{\kappa^{2}}{M^{2}\ln(1/x)} \right] \\ \times \left( 1 - \frac{\delta^{\nu}Q^{2}}{4\kappa^{2}}\ln(1/x) \right) \exp \left[ -\delta^{\nu}\frac{Q^{2}}{4\kappa^{2}}\ln(1/x) \right], \quad (16)$$

$$R_{2}^{(\nu)}(Q^{2}) = \int dx \ 2T_{3}^{(\nu)}(x) \frac{(1-x)^{3}}{\delta^{\nu}} \exp \left[ -\delta^{\nu}\frac{Q^{2}}{4\kappa^{2}}\ln(1/x) \right], \quad (17)$$

where

 $T_1'$ 

Τ

$$x^{\nu}(x) = x^{2a_1^{\nu}}(1-x)^{2b_1^{\nu}-1},$$
 (18)

$$\sum_{2}^{(\nu)}(x) = x^{2a_{2}^{\nu}-2}(1-x)^{2b_{2}^{\nu}-1},$$
(19)

$$T_3^{(\nu)}(x) = x^{a_1^{\nu} + a_2^{\nu} - 1} (1 - x)^{b_1^{\nu} + b_2^{\nu} - 1}.$$
 (20)

Here  $\kappa = 0.4$  GeV [37, 43] and the nucleon mass is set to be M = 0.94 GeV. The remaining variables,  $a_{1,2}^{\nu}, b_{1,2}^{\nu}$ , and  $\delta^{\nu}$  are the 10 free fitting parameters of the model.

The normalisation conditions are determined by the values of  $F_i$  at  $Q^2 = 0$ . For example, for the proton,  $F_1^{(u)}(Q^2 = 0) = n_u = 2$ ,  $F_1^{(d)}(Q^2 = 0) = n_d = 1$ ,  $F_2^{(u)}(Q^2 = 0) = \kappa_u = 1.673$ ,  $F_2^{(d)}(Q^2 = 0) = \kappa_d = -2.033$ . This leads to normalisation  $F_1^{(S)}(0) = 1$ ,  $F_1^{(V)}(0) = 1$ ,  $F_1^{(VV)}(0) = 1$ . These conditions allow one to fix the normalisation factors [37],  $N_S = 2.0191$ ,  $N_0^{(u)} = 3.2050$ ,  $N_0^{(d)} = 5.9423$ ,  $N_1^{(u)} = 0.9895$ ,  $N_1^{(d)} = 1.1616$ .

It is often more convenient to use the Sachs form factors of the nucleons (i = p, n), as they are directly related to the distribution of electric charge and magnetisation:

$$G_E^i(Q^2) = F_1^i(Q^2) - \frac{Q^2}{4M^2} F_2^i(Q^2),$$
(21)

$$G_M^i(Q^2) = F_1^i(Q^2) + F_2^i(Q^2) .$$
(22)

Tab. 1 gives the parameters that reproduce well the world data [39, 44] (the uncertainties in these parameters may be found in the original work).

The values of the parameters in Table 1 correspond to an unknown reference scale,  $\mu_0$ . To determine  $\mu_0$ , we must examine the unpolarised parton distribution functions (PDFs), determined by [37]

$$f_{1}^{\nu} = N^{(\nu)} \left[ \frac{1}{\delta^{\nu}} x^{2a_{1}^{\nu}} (1-x)^{2b_{1}^{\nu}+1} + x^{2a_{2}^{\nu}-2} (1-x)^{2b_{2}^{\nu}+3} \frac{\kappa^{2}}{(\delta^{\nu})^{2} M^{2} \ln(1/x)} \right], \quad (23)$$

where v = u, d and the overall constants are

$$N^{(u)} = C_S^2 N_S^2 + C_V^2 \left(\frac{1}{3}N_0^{(u)2} + \frac{2}{3}N_1^{(u)2}\right),$$
  

$$N^{(d)} = C_{VV}^2 \left(\frac{1}{3}N_0^{(d)2} + \frac{2}{3}N_1^{(d)2}\right).$$
(24)

We optimise the initial scale to be  $\mu_0^2 = 0.098 \text{ GeV}^2$  such that the parton distribution  $x(f_1^u + f_1^d)$  best reproduces the experimental data [37, 45] after next-to-leading order (NLO) evolution [46] to  $Q^2 = 4 \text{ GeV}^2$ . The structure function  $F_2^p + F_2^n$  for free nucleons is shown by the solid curve in Fig. 2.

# 4. Results

Recall from the discussion surrounding Fig. 1 that the SRCdriven EMC model is characterised by a drastic suppression of the structure function in the region 0.5 < x < 0.7, and our aim is to determine the effect of such a suppression on the elastic form factors. To this end, we multiply the solid line in Fig. 2 by the ratio in Fig. 1, and the resulting structure function of nucleons in an SRC pair is shown by the red band in Fig. 2. We then modify the reference free parameters in Tab. 1 to generate a new distribution function which approximates the red band. Finally, we use these new parameters to calculate the form factors in the SRC model.

At the initial scale  $\mu_0^2$ , the parameters  $\delta^{\nu}$  are always equal to 1 for both the *u* and *d* quarks [37]. Despite having 8 free parameters, achieving the desired sharp fall-off at mid-*x* proves difficult. One challenge is that all free parameters enter as powers of *x* or (1-x) in Eqs. (16) to (20), and such functions do not increase or decrease rapidly in the mid-*x* region when all free parameters are assumed to be between 0 and 1, as is the case in Ref. [37].

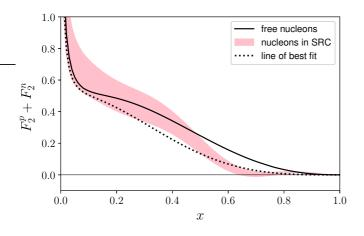


Figure 2: The structure function  $F_2^p + F_2^n$  at  $Q^2 = 4 \text{ GeV}^2$  for free nucleons (black solid line) and SRC nucleons (red band). The black dotted curve shows the fit obtained here after evolving the initial PDFs with the modified parameters given in Tab. 2.

The dotted line in Fig. 2 shows a typical result of the search for parameters that best reproduce the SRC structure function.

ν	$a_1^{\nu}$	$b_1^{\nu}$	$a_2^{\nu}$	$b_2^{\nu}$	$\delta^{\nu}$
u	0.12	1.0	0.92	0.80	1.0
d	0.20	0.75	0.90	0.50	1.0

Table 2: The parameters at  $\mu_0^2 = 0.098 \text{ GeV}^2$ , which have been optimised to best fit the parton distributions of nucleons in SRC at  $Q^2 = 4 \text{ GeV}^2$ .

The modified parameters at the initial scale  $\mu_0^2$  are given in Tab. 2.

The light-front quark-diquark model in Ref. [37] is meant to incorporate the dependence on the scale,  $\mu$ , made possible by making all of the free parameters,  $\{a_i^{\nu}, b_i^{\nu}, \delta^{\nu}\}$ ,  $\mu$ -dependent. Analytic expressions at arbitrary  $\mu$ , chosen to reproduce the result of QCD evolution,  $\{a_i^{\nu}, b_i^{\mu}, \delta^{\nu}\}(\mu)$ , are given in Ref. [37]. However, since these analytic expressions for the scale dependence are obtained by fitting experimental data, one does not expect them to still be valid in the SRC case. Hence, instead of using the analytic expressions at  $\mu$ , we start with  $\mu_0$  and numerically evolve our results to higher  $\mu$ .

In Figs. 3 to 6, we show the various form factors of free nucleons and nucleons in SRC, based on the parameters in Tab. 1 and Tab. 2, respectively. We see that all of the proton elastic form factors in the SRC model are reduced away from  $Q^2 = 0$ . This suppression is most dramatic for the Dirac and the electric form factors, while the Pauli form factor and the magnetic form factor are less affected.

These changes in the elastic form factors would have a significant effect on the cross section for quasi-elastic scattering from a nucleus. In particular, in the case where a proton involved in an SRC is struck, the longitudinal cross section would be reduced dramatically, for example by a factor of 4 at  $Q^2 = 1$ GeV<sup>2</sup>. However, the original investigation of nucleons in SRC, and especially the role of the tensor force, was carried out using quasi-elastic scattering. In this way the number of pairs in SRC was mapped out as a function of mass number [22]. The large reduction in the quasi-elastic scattering cross section found here requires that the number of pairs in SRC deduced from the data would increase dramatically. This would lead to the conclusion that almost all the nucleons in a heavy nucleus must be involved in SRC, rather than the 20-30% reported on the basis of the analysis using the free elastic form factors.

# 5. Conclusion

Within a model based upon AdS/QCD [37], we have investigated the implications of the proposed suppression in the off-shell nucleon structure function for nucleons in SRC. We showed that this suppression in the deep inelastic structure functions leads to a sizeable suppression of the elastic form factors for nucleons in SRC. At least within this model, this suggests an inconsistency in the SRC model of the EMC effect. In particular, the suppression of the quasi-elastic scattering cross section for protons in SRC would imply that the number of neutron-proton pairs involved in SRC could have been underestimated by a large factor.

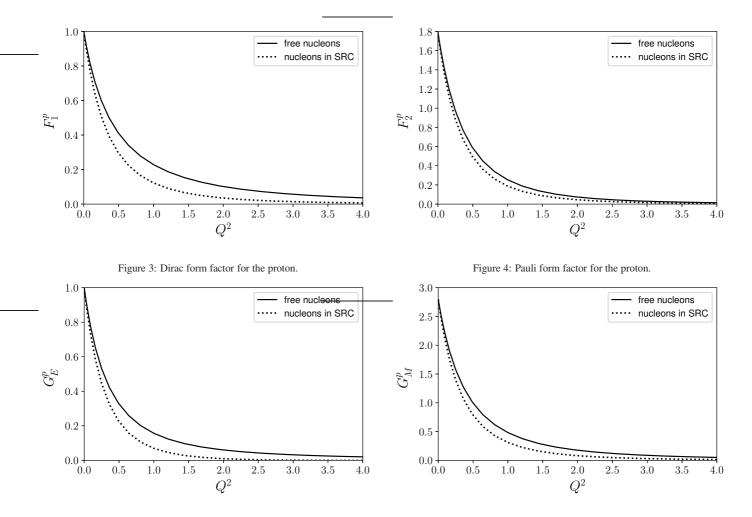


Figure 5: Electric form factor for the proton.



Our findings are supported both by qualitative arguments based on quark-hadron duality and a quantitative analysis using a light-front quark-diquark model. Given the potential importance of this result for the interpretation of the EMC effect, further investigation into the relationship between the off-shell nucleon structure function and the elastic form factors is urgently needed.

# Acknowledgement

We are pleased to acknowledge helpful discussions with W. Melnitchouk.

## References

- J. J. Aubert *et al.* [European Muon], Phys. Lett. B 123 (1983), 275-278 doi:10.1016/0370-2693(83)90437-9
- [2] A. C. Benvenuti et al. [BCDMS], JINR-E1-87-99.
- [3] J. Ashman et al. [European Muon], Phys. Lett. B 202 (1988), 603-610 doi:10.1016/0370-2693(88)91872-2
- [4] J. Gomez, R. G. Arnold, P. E. Bosted, C. C. Chang, A. T. Katramatou, G. G. Petratos, A. A. Rahbar, S. E. Rock, A. F. Sill and Z. M. Szalata, *et al.* Phys. Rev. D **49** (1994), 4348-4372 doi:10.1103/PhysRevD.49.4348
- [5] D. F. Geesaman, K. Saito and A. W. Thomas, Ann. Rev. Nucl. Part. Sci. 45 (1995), 337-390 doi:10.1146/annurev.ns.45.120195.002005
- [6] P. R. Norton, Rept. Prog. Phys. 66 (2003), 1253-1297 doi:10.1088/0034-4885/66/8/201
- [7] S. Malace, D. Gaskell, D. W. Higinbotham and I. Cloët, Int. J. Mod. Phys. E 23 (2014) no.08, 1430013 doi:10.1142/S0218301314300136 [arXiv:1405.1270 [nucl-ex]].
- [8] K. Rith, Subnucl. Ser. 51 (2015), 431-449 [arXiv:1402.5000 [hep-ex]].
- [9] M. Ericson and A. W. Thomas, Phys. Lett. B 128 (1983), 112-116 doi:10.1016/0370-2693(83)90085-0
- [10] C. H. Llewellyn Smith, Phys. Lett. B 128 (1983), 107-111 doi:10.1016/0370-2693(83)90084-9
- [11] F. E. Close, R. G. Roberts and G. G. Ross, Phys. Lett. B 129 (1983), 346-350 doi:10.1016/0370-2693(83)90679-2
- [12] F. E. Close, R. G. Roberts and G. G. Ross, Phys. Lett. B 142 (1984), 202-206 doi:10.1016/0370-2693(84)91262-0
- [13] G. V. Dunne and A. W. Thomas, Nucl. Phys. A 455 (1986), 701-719 doi:10.1016/0375-9474(86)90458-6
- [14] A. W. Thomas, A. Michels, A. W. Schreiber and P. A. M. Guichon, Phys. Lett. B 233 (1989), 43-47 doi:10.1016/0370-2693(89)90612-6
- [15] K. Saito, A. Michels and A. W. Thomas, Phys. Rev. C 46 (1992), R2149-R2152 doi:10.1103/PhysRevC.46.R2149
- [16] J. R. Smith and G. A. Miller, Phys. Rev. C 65 (2002), 055206 doi:10.1103/PhysRevC.65.055206 [arXiv:nucl-th/0202016 [nucl-th]].
- [17] H. Mineo, W. Bentz, N. Ishii, A. W. Thomas and K. Yazaki, Nucl. Phys. A 735 (2004), 482-514 doi:10.1016/j.nuclphysa.2004.02.011 [arXiv:nuclth/0312097 [nucl-th]].
- [18] I. C. Cloët, W. Bentz and A. W. Thomas, Phys. Lett. B 642 (2006), 210-217 doi:10.1016/j.physletb.2006.08.076 [arXiv:nucl-th/0605061 [nucl-th]].
- [19] L. L. Frankfurt and M. I. Strikman, Phys. Rept. 160 (1988), 235-427 doi:10.1016/0370-1573(88)90179-2
- [20] L. B. Weinstein, E. Piasetzky, D. W. Higinbotham, J. Gomez, O. Hen and R. Shneor, Phys. Rev. Lett. **106** (2011), 052301 doi:10.1103/PhysRevLett.106.052301 [arXiv:1009.5666 [hep-ph]].
- [21] O. Hen, G. A. Miller, E. Piasetzky and L. B. Weinstein, Rev. Mod. Phys. 89 (2017) no.4, 045002 doi:10.1103/RevModPhys.89.045002 [arXiv:1611.09748 [nucl-ex]].
- [22] M. Duer et al. [CLAS], Nature 560 (2018) no.7720, 617-621 doi:10.1038/s41586-018-0400-z
- [23] B. Schmookler et al. [CLAS], Nature 566 (2019) no.7744, 354-358 doi:10.1038/s41586-019-0925-9 [arXiv:2004.12065 [nucl-ex]].
- [24] A. W. Thomas, Int. J. Mod. Phys. E 27 (2019) no.12, 1840001 doi:10.1142/S0218301318400013 [arXiv:1809.06622 [hep-ph]].

- [25] I. C. Cloët, W. Bentz and A. W. Thomas, Phys. Rev. Lett. 95 (2005), 052302 doi:10.1103/PhysRevLett.95.052302 [arXiv:nuclth/0504019 [nucl-th]].
- [26] X. G. Wang, W. Bentz, I. C. Cloët and A. W. Thomas, J. Phys. G 49 (2022) no.3, 03LT01 doi:10.1088/1361-6471/ac4c90 [arXiv:2109.03591 [hep-ph]].
- [27] The EMC Effect in Spin structure Functions (https://www.jlab.org/exp\_prog/proposals/14/PR12-14-001.pdf).
- [28] A. Accardi, J. L. Albacete, M. Anselmino, N. Armesto, E. C. Aschenauer, A. Bacchetta, D. Boer, W. K. Brooks, T. Burton and N. B. Chang, *et al.* Eur. Phys. J. A **52** (2016) no.9, 268 doi:10.1140/epja/i2016-16268-9 [arXiv:1212.1701 [nucl-ex]].
- [29] R. Abdul Khalek, A. Accardi, J. Adam, D. Adamiak, W. Akers, M. Albaladejo, A. Al-bataineh, M. G. Alexeev, F. Ameli and P. Antonioli, *et al.* Nucl. Phys. A **1026** (2022), 122447 doi:10.1016/j.nuclphysa.2022.122447 [arXiv:2103.05419 [physics.insdet]].
- [30] R. Wang, N. N. Ma and T. F. Wang, Chin. Phys. C 47 (2023) no.4, 044103 doi:10.1088/1674-1137/acb7d0 [arXiv:2207.10980 [nucl-th]].
- [31] R. P. Bickerstaff and A. W. Thomas, J. Phys. G 15 (1989), 1523-1569 doi:10.1088/0954-3899/15/10/006
- [32] X. G. Wang, A. W. Thomas and W. Melnitchouk, Phys. Rev. Lett. **125** (2020), 262002 doi:10.1103/PhysRevLett.125.262002 [arXiv:2004.03789 [hep-ph]].
- [33] D. N. Kim and G. A. Miller, Phys. Rev. C 106 (2022) no.5, 055202 doi:10.1103/PhysRevC.106.055202 [arXiv:2209.13753 [nucl-th]].
- [34] C. Cocuzza et al. [Jefferson Lab Angular Momentum (JAM)], Phys. Rev. Lett. 127 (2021) no.24, 242001 doi:10.1103/PhysRevLett.127.242001 [arXiv:2104.06946 [hep-ph]].
- [35] W. Melnitchouk, R. Ent and C. Keppel, Phys. Rept. 406 (2005), 127-301 doi:10.1016/j.physrep.2004.10.004 [arXiv:hep-ph/0501217 [hep-ph]].
- [36] M. A. DeWitt and S. Jeschonnek, Quark-hadron duality: A pedagogical introduction, in: J. Goity, C. Keppel and G. Prezeau (Eds.), Quarks, Hadrons, and Nuclei, World Scientific Publishing Co Pte Ltd., 2004, pp. 130-167.
- [37] T. Maji and D. Chakrabarti, Phys. Rev. D 94 (2016) no.9, 094020 doi:10.1103/PhysRevD.94.094020 [arXiv:1608.07776 [hep-ph]].
- [38] A. W. Thomas and W. Weise, Wiley, 2001, ISBN 978-3-527-40297-7, 978-3-527-60314-5 doi:10.1002/352760314X
- [39] G. D. Cates, C. W. de Jager, S. Riordan and B. Wojtsekhowski, Phys. Rev. Lett. **106** (2011), 252003 doi:10.1103/PhysRevLett.106.252003 [arXiv:1103.1808 [nucl-ex]].
- [40] S. J. Brodsky, H. C. Pauli and S. S. Pinsky, Phys. Rept. **301** (1998), 299-486 doi:10.1016/S0370-1573(97)00089-6 [arXiv:hep-ph/9705477 [hepph]].
- [41] S. J. Brodsky and G. F. de Teramond, Phys. Rev. D 77 (2008), 056007 doi:10.1103/PhysRevD.77.056007 [arXiv:0707.3859 [hep-ph]].
- [42] G. F. de Teramond and S. J. Brodsky, [arXiv:1203.4025 [hep-ph]].
- [43] D. Chakrabarti and C. Mondal, Eur. Phys. J. C 73 (2013), 2671 doi:10.1140/epjc/s10052-013-2671-8 [arXiv:1307.7995 [hep-ph]].
- [44] M. Diehl and P. Kroll, Eur. Phys. J. C 73 (2013) no.4, 2397 doi:10.1140/epjc/s10052-013-2397-7 [arXiv:1302.4604 [hep-ph]].
- [45] W. Broniowski, E. Ruiz Arriola and K. Golec-Biernat, Phys. Rev. D 77 (2008), 034023 doi:10.1103/PhysRevD.77.034023 [arXiv:0712.1012 [hep-ph]].
- [46] V. Bertone *et al.* [APFEL], Comput. Phys. Commun. **185** (2014), 1647-1668 doi:10.1016/j.cpc.2014.03.007 [arXiv:1310.1394 [hep-ph]].