¹⁰He low-lying states structure uncovered by correlations

S.I. Sidorchuk,¹ A.A. Bezbakh,¹ V. Chudoba,^{1,2} I.A. Egorova,³ A.S. Fomichev,¹ M.S. Golovkov,¹ A.V. Gorshkov,¹

V.A. Gorshkov,¹ L.V. Grigorenko,^{1,4,5} G. Kaminski,^{1,6} S.A. Krupko,¹ E.A. Kuzmin,⁵ E.Yu. Nikolskii,^{5,7}

Yu.Ts. Oganessian,¹ Yu.L. Parfenova,^{1,8} P.G. Sharov,¹ R.S. Slepnev,¹ S.V. Stepantsov,¹ G.M. Ter-Akopian,¹

R. Wolski,^{1,6} A.A. Yukhimchuk,⁹ S.V. Filchagin,⁹ A.A. Kirdyashkin,⁹ I.P. Maksimkin,⁹ and O.P. Vikhlyantsev⁹

¹Flerov Laboratory of Nuclear Reactions, JINR, Dubna, RU-141980 Russia

²Institute of Physics, Silesian University in Opava, Bezručovo nám. 13, 74601 Czech Republic

³Bogolyubov Laboratory of Theoretical Physics, JINR, Dubna, 141980 Russia

⁴GSI Helmholtzzentrum für Schwerionenforschung, Planckstraße 1, D-64291 Darmstadt, Germany

⁵National Research Centre "Kurchatov Institute", Kurchatov sq. 1, RU-123182 Moscow, Russia

⁶Institute of Nuclear Physics PAN, Radzikowskiego 152, PL-31342 Kraków, Poland

⁷RIKEN Nishina Center, Hirosawa 2-1, Wako, Saitama 351-0198, Japan

⁸Skobeltsyn Institute of Nuclear Physics, Moscow State University, 119991 Moscow, Russia

⁹All-Russian Research Institute of Experimental Physics, RU-607190 Sarov, Russia

(Dated: October 14, 2018. File: he10-10.tex)

The 0⁺ ground state of the ¹⁰He nucleus produced in the ³H(⁸He,p)¹⁰He reaction was found at about 2.1 ± 0.2 MeV ($\Gamma \sim 2$ MeV) above the three-body ⁸He+n+n breakup threshold. Angular correlations observed for ¹⁰He decay products show prominent interference patterns allowing to draw conclusions about the structure of low-energy excited states. We interpret the observed correlations as a coherent superposition of the broad 1⁻ state having a maximum at energy 4 – 6 MeV and the 2⁺ state above 6 MeV, setting both on top of the 0⁺ state "tail". This anomalous level ordering indicates that the breakdown of the N = 8 shell known in ¹²Be thus extends also to the ¹⁰He system.

PACS numbers: 24.50.+g, 24.70.+s, 25.45.Hi, 27.20.+n

Introduction. With the improvement of knowledge about the nuclei far from the "stability valley" and with the development of experimental techniques the interests of researchers are naturally shifting to the regions beyond the nuclear stability lines. The understanding of such systems is indispensable for deeper insights into the nuclear dynamics, for further development of nuclear models, and for nuclear astrophysics applications. Among the isotopes observed as resonances ¹⁰He has the largest N/Z ratio on nuclear chart, thus representing the most extreme nuclear matter asymmetry. According to natural shell-model considerations ¹⁰He should be the second lightest double-magic nucleus after ⁴He. However, the search for nuclear-stable ¹⁰He was in vain and in 1994 it was observed as a resonance [1]. Thus an additional stabilizing effect of shell closure was not observed. Our new results cast even more doubt in magic nature of this nucleus giving less binding than expected [1–3] and providing evidence for the low-lying negative parity intruder state.

This isotope is difficult to study as there are very few ways to produce the nucleus with such an enormous neutron excess. There are several qualitatively different experimental results on the ¹⁰He spectrum. A broad ($\Gamma \leq 1.2$ MeV) resonance at energy $E_T = 1.2(3)$ MeV was observed [1] as a result of proton knockout from ¹¹Li (E_T is the energy relative to the three-body ⁸He+n+n decay threshold). A very similar excitation spectrum was obtained for ¹⁰He in the analogous reaction at higher beam energy [2]. However, the authors of this work came to somewhat different parameters for the 0⁺ ¹⁰He ground state (g.s.) resonance: $E_T = 1.5$ MeV and $\Gamma = 1.9$ MeV. Also the existence of 2^+ excited state was inferred with $E_T = 4$ MeV and $\Gamma = 1.6$ MeV basing on three-body ⁸He+n+n correlations [3]. The authors of Ref. [4] reported a *narrow* ($\Gamma = 0.3$ MeV) ¹⁰He 0⁺ g.s. at $E_T = 1.07(7)$ MeV populated in a double chargeexchange reaction. Besides, the two peaks at 4.3 and 7.9 MeV [4] were interpreted as excited states of ¹⁰He with spin-parities 2^+ and 3^- .

Neutron transfer is known to be a reliable tool for the study of nuclear systems with large neutron excess. No ¹⁰He resonance peak in the vicinity of $E_T \sim 1$ MeV was found in the 2n transfer reaction ³H(⁸He,p)¹⁰He [5]. The observed ¹⁰He spectrum showed a *broad* group of events at 2.5 - 4.5 MeV. In this Letter we report about a refined experiment on the ³H(⁸He,p)¹⁰He reaction which gives the ¹⁰He g.s. position at $E_T \sim 2.1$ MeV. The new work comprises a convincing statistics with correlation results enabling spin-parity assignments.

Experiment. A primary ¹¹B beam with energy 36A MeV was delivered by the U-400M cyclotron (JINR, Dubna). The secondary 21.5A MeV beam of ⁸He with intensity ~ $1.5 \cdot 10^4 \ s^{-1}$ obtained with the fragment-separator ACCULINNA [6] hit a gaseous tritium target [7], see Fig. 1. The two thin plastic scintillators set on a 8 m base before the target allowed the beam particle identification and the time-of-flight (TOF) measurement with an accuracy of about 0.5 ns. The two multiwire proportional chambers performed tracking for incoming ⁸He ions providing hit positions on the target cell with accuracy ~1.5 mm. The target windows of 25 mm in diameter were sealed with two pairs of 8.4 μ stainless steel foils. The 6 mm thick target cell was filled with tritium with a

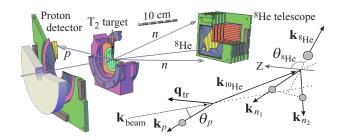


FIG. 1. Experimental layout and kinematical scheme for the ${}^{3}\text{H}({}^{8}\text{He},p){}^{10}\text{He}$ reaction. The proton and ${}^{10}\text{He}$ momenta are shown in the lab system, the variables applied to the ${}^{10}\text{He}$ decay products are presented in the ${}^{10}\text{He}$ center-of-mass system with Z axis parallel to the transferred momentum vector.

gas pressure of 0.92 atm and cooled down to 26 K. The total integral flux of ⁸He was $\sim 1.4 \cdot 10^{10}$. The concept of the experiment was similar to that applied in our previous works [8–10]. This approach implies the detection of recoil protons emitted from the target in backward direction in the lab system. This low-background kinematical range corresponds to small angles in the center-of-mass (c.m.) system. The protons were detected with a 1 mm thick annular Si detector with the inner and outer diameters of its sensitive area of 32 and 82 mm, respectively. The two detector sides were segmented in 16 rings and 16 sectors. With the proton detector installed 100 mm upstream the target the ¹⁰He missing mass was measured with resolution of about 0.5 MeV (FWHM). This estimate followed from a Monte-Carlo simulation and was found to be in a good agreement with the results obtained for the ${}^{3}\mathrm{H}({}^{6}\mathrm{He},p){}^{8}\mathrm{He}$ reaction populating the well known 0^+ and 2^+ states of ⁸He. A telescope composed of six square, 1 mm thick, 61×61 mm² Si detectors (having 16 strips each) was placed 250 mm downstream the target to detect the ⁸He fragments originating from the ¹⁰He decay in coincidence with the recoil protons.

"Triangle" presentation of the data. The energy $E(^{8}\text{He})$ of ⁸He in the c.m. of ¹⁰He is plotted vs. E_{T} in Fig. 2 (a). This presentation allows to estimate background conditions and reject events located outside the kinematically allowed region. Events appearing below the solid line in Fig. 2 (a) satisfy the condition $E(^{8}\text{He}) < E_{T}/5$. To take into account the experimental resolution we present below results obtained for events located inside the broader shaded triangle. The background inside the triangle was measured in irradiations made with empty target and was found to be negligible.

Missing mass of 10 He. The projected missing mass spectrum from the data of Fig. 2 (a) is shown by points with error bars in Fig. 2 (b). The 10 He g.s. peak is clearly seen at about 2.1 MeV. Above the g.s. the spectrum is quite featureless showing a smooth rise after 4 MeV. Superimposed on the experimental points in Fig. 2 (b) is the $J^{\pi} = 0^+$ g.s. spectrum of 10 He theoretically predicted in Ref. [11]. Note the good correspondence between experimentally observed spectrum and theory within the main

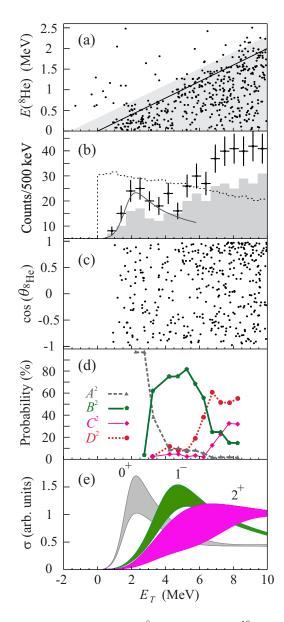


FIG. 2. (a) Scatter plot of $E(^{8}\text{He})$ vs. E_{T} . (b) ^{10}He missing mass spectrum. Points with error bars correspond to the total bulk of events, while the grey histogram is obtained under condition $\varepsilon < 0.5$. The dotted histogram shows the detection efficiency. The theoretical curve from the panel (e) is given to guide eye. (c) Angular distribution of ⁸He in the ¹⁰He c.m. frame. (d) Squared amplitudes (they do not change signs) of different partial contributions in Eq. (1) deduced from the angular distribution. (e) Theoretically predicted ¹⁰He spectra for different J^{π} . Shaded areas reflect the uncertainty of these calculations.

part of the ¹⁰He g.s. peak.

Angular distribution of ⁸He. Angular correlations obtained for ⁸He emitted from ¹⁰He were analyzed using a specific frame with Z axis coinciding in the direction with the transferred momentum vector $\mathbf{q}_{\rm tr} = (1/4)\mathbf{k}_{\rm beam} - \mathbf{k}_{\rm p}$. The angular distribution of ⁸He vs. ¹⁰He decay energy is shown in Fig. 2 (c). Three regions with prominent

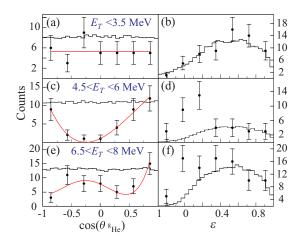


FIG. 3. Panels (a,c,e) show the angular distributions of ⁸He measured in different energy ranges of ¹⁰He excitation. Curves show fits made by using Eq. (1). Panels (b,d,f) present energy distributions between neutrons obtained for the same energy ranges. Dots with error bars are experimental data, the histograms show the detection system response to the phase volume.

and qualitatively different correlation patterns are seen in this plot: (i) "s-wave" range $E_T < 4$ MeV, (ii) "s/pinterference" range $4 < E_T < 6$ MeV, (iii) "s/p/d interference" range $6 < E_T < 8$ MeV. The angular distributions for these energy ranges obtained under the condition $\varepsilon = E_{nn}/E_T < 0.5$ (E_{nn} is the n-n relative energy) are shown in Fig. 3 (a,c,e) together with fits obtained by the expression

$$w = \left[AP_0(x) + B\sqrt{3}P_1(x) + C\sqrt{5}P_2(x)\right]^2 + D^2.$$
 (1)

Here P_l are Legendre polynomials with $x = \cos(\theta_{^8\text{He}})$. Coefficients A, B and C are the amplitudes of coherent s-, p- and d-wave contributions, respectively, while D takes into account a decoherent "background". The energy behavior of these amplitudes is presented in Fig. 2 (d). We put an additional condition $\varepsilon < 0.5$ as in the limiting case $\varepsilon \to 1$ the angle $\theta_{^8\text{He}}$ becomes degenerate. It is also obvious that at ε close to unity this angle is poorly defined from data due to errors in the momentum reconstruction.

Note the region (ii) [Fig. 3 (c)] where the distribution tends to zero around small $|\cos(\theta_{^{8}\text{He}})|$ indicating that only *coherent contributions* take place in this energy range. Why there are such expressed correlation patterns for ⁸He fragment distribution and how they could be connected to the quantum numbers of the whole ¹⁰He system? In our analysis we base on earlier experience obtained in analogous correlation studies of the threebody decay of the ⁵H system (t+n+n channel) populated in the (t,p) transfer reaction [8, 9]. In such three-body systems prominent correlation patterns could be formed if the reaction mechanism is one-step (a direct reaction mechanism) and the transferred spin is zero ($\Delta S = 0$).

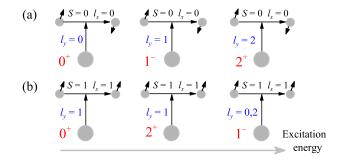


FIG. 4. Expected major components of ¹⁰He wave function with different J^{π} in the cluster ⁸He+n+n representation. The rows (a) and (b) demonstrate the two sets of components which may interfere in the angular distributions of ⁸He in the ¹⁰He c.m. frame. States with different J^{π} are ordered by energy position expected for a particular configuration.

For such conditions the formed correlations could be revealed in the frame where Z axis coincides with the transferred momentum vector, because only zero magnetic substates of orbital momentum are transferred resulting in the population of completely aligned configurations in the final state.

To understand how the alignment of the whole threebody system is converted into the expressed correlation patterns for the selected ⁸He fragment one needs to consider the structure of the ¹⁰He states. There are two sets of possible major configurations for the $^{10}\mathrm{He}$ wave function with different J^{π} which interfere with each other, see Fig. 4. The set with S = 1 can be rejected for the following reasons: (i) the transfer of two neutrons with S = 1 configuration is very unlikely. Extensive experience gained in (t,p) reaction studies points to strong dominance of "dineutron" (S = 0 "particle") transfer; (ii) ⁸He in *p*-wave configuration $(l_y = 1)$ for the g.s. leads to a contradiction, compare Fig. 3 (a) and Fig. 4 (b); (iii) for the 0⁺ and 2⁺ states the orbital momentum l_{ν} of ⁸He is coupled with the orbital momentum l_x of two neutrons to total orbital momentum L = 1. Complete alignment of L does not mean any specific alignment of the 8 He orbital momentum l_y . In contrast, for the S = 0 configurations the $l_x = 0$ dominance is expected and complete alignment of the total orbital momentum L is immediately transferred into a complete alignment of ⁸He orbital momentum l_y . In this case the amplitudes for the angular distributions of ⁸He in the selected ¹⁰He c.m. frame are obtained as a result of coherent summation of Legendre polynomials $P_l^0(x)$. This provides the explanation for Eq. (1).

Level ordering 0^+ , 1^- , 2^+ is inferred from the configuration choice shown in Fig. 4 (a). Thus, the correlation data provide evidence for anomalous level ordering in ¹⁰He. For the 1^- state the proposed correlation analysis gives the energy and width around 5.5 and 2.5 MeV, respectively. For the 2^+ state we can establish only an energy range where the corresponding set of quantum numbers is important, see Fig. 2 (d). The interpretation of the data presented in this section is minimal required. Indeed, the Legendre polinomials with l not less than 1 are needed to describe the angular distribution in the energy range $4 < E_T < 6$ MeV. Then, a visible asymmetry of the angular distribution presented in Fig. 3 (c) is a proof for the positive/negative parity state interference. Taking into account the structural arguments of Fig. 4 we conclude that the s/p interference is a minimal required set of components for this energy range. Analogous argumentation leads to the s/p/d assignment for the energy range $6 < E_T < 8$ MeV, see Fig. 3 (e). More complex interpretations would require much more conditions to be fulfilled strictly and simultaneously.

Energy distributions in ¹⁰He. Additional qualitative support for the conclusion made about the population of different states at $E_T < 4$ MeV, $4 < E_T < 6$ MeV, and $6 < E_T < 8$ MeV can be found in the energy correlations occurring within these ranges, see Fig. 3 (b,d,f). The energy distribution parameter ε shows how the energy is shared between the ⁸He and "dineutron" subsystems. This distribution is close to the phase volume for the ground state, see Fig. 3 (b). However, it is qualitatively different for the excited states where the "dineutron" energy correlations ($\varepsilon \sim 0$) are enhanced. This effect is especially strong for the energy range $4 < E_T < 6$ MeV where the 1^{-} state shows up. The observation of the expressed "dineutron" energy correlations is an additional argument supporting the $\Delta S = 0$ transfer in our experiment, see discussion of Fig. 4 above. We can expect the low-energy enhancement in the n-n channel in the case of attractive n-n final state interaction available in the $S = 0, l_x = 0$ configurations.

Theoretical calculations. The g.s. of ¹⁰He was extensively studied theoretically in Ref. [11] focusing on a possible existence of a "three-body virtual state" (an extremely low-energy peak with $[s_{1/2}^2]$ structure). Several versions of calculations were provided depending on the scattering length in the ⁸He-*n* channel. The recent experimental results [2, 10] do not support the existence of a virtual state in ⁹He with a large negative scattering length. So, considering the ¹⁰He g.s. we can stick to the predictions based on the ⁸He-*n* interactions with the *s*-wave scattering length around zero. Such calculations provide the g.s. of ¹⁰He with the dominant $[p_{1/2}^2]$ structure at about 2 MeV in a nice agreement with the present experimental result, see Fig. 2 (e).

According to calculations [11] the results reported in Refs. [1, 2] do not contradict the g.s. energy of ¹⁰He obtained in the present work. In these works the ¹⁰He spectrum was populated by the proton knockout from ¹¹Li. It was demonstrated in [11] that the ¹⁰He g.s. observed at about 2.0 - 2.5 MeV in "conventional" reactions [like the (t,p) transfer used in our work] should have observable position 1.0 - 1.5 MeV for the reactions with ¹¹Li due to the strong initial state effect. The observable g.s. peak position is shifted towards lower energy because of the abnormal size of ¹¹Li possessing one of the most de-

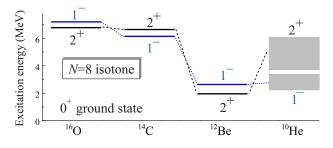


FIG. 5. Low-lying 2^+ and 1^- states for the N = 8 isotone chain of *p*-shell nuclei. Gray rectangles indicate the uncertainty of the ¹⁰He level positions in our analysis.

veloped known neutron halos.

In this Letter we extend the calculations of Ref. [11] to the 1^- and 2^+ excitations of 10 He. The model predictions for the 10 He spectrum population give quite broad structures with very asymmetric shapes, see Fig. 2 (e). The shaded areas show the ranges provided by theoretical calculations with a realistic parameter variation. The calculation results are very stable for the g.s. energy but demonstrate increasing uncertainty for the higher-lying excitation spectra. However, in all the calculations the lowest excitation is 1^- providing additional support to the proposed experimental spin assignment.

Discussion. Observation of the 1^- configuration as the first excited state in ¹⁰He is the most intriguing finding of this work. The existence of such low-lying excitations is not something totally unexpected in the nearby exotic nuclei. Such excitations in the form of soft dipole mode are known for ⁶He [12], ¹¹Li [13] and there is evidence that 1^- is the lowest excitation of ⁸He [5].

The importance of the intruder configuration is evident in ¹¹Be where the existence of neutron halo is connected to the anomalous $1/2^+$ spin-parity of the ground state. In the ¹²Be spectrum the breakdown of the N = 8 shell closure is seen due to the existence of the low-lying 1⁻ state. The importance of this phenomenon was broadly discussed both from experimental [14, 15] and theoretical points of view [16, 17]. Our results provide novel information on the evolution of low-lying level ordering of the N = 8 isotones, see Fig. 5. In ¹⁰He the 1⁻ state is found to be at the energy comparable to that in ¹²Be, while the 2⁺ state is at the energy comparable to that in the other members of the isotone chain.

Conclusions. The low-lying spectrum of ¹⁰He was studied in the transfer reaction ${}^{3}\text{H}({}^{8}\text{He},p){}^{10}\text{He}$. The 0⁺ g.s. energy and width are found to be 2.1 ± 0.2 and ~ 2 MeV, respectively. Owing to specific angular correlations for the first time the spin-parity assignment is made for the low-lying states of ¹⁰He: the analysis of experimental data allowed to interpret the ¹⁰He spectrum as a superposition of the 0⁺, 1⁻ ($E_T > 4$ MeV) and 2⁺ ($E_T > 6$ MeV) states. The established level sequence shows that ¹⁰He is one more dripline nucleus demonstrating the shell structure breakdown.

Acknowledgments. The authors are grateful to Profs.

5

B. Jonson, M.V. Zhukov, S.N. Ershov and I.G. Mukha for useful discussions. This work was supported by the Russian RFBR 11-02-00657-a grant. L.V.G., S.A.K., A.V.G., and I.A.E. are supported by FAIR-Russia Research Center grant. L.V.G. acknowledges the support by HIC for FAIR research grant, and Russian Ministry of Industry and Science grant NSh-7235.2010.2.

- [1] A.A. Korsheninnikov et al., Phys. Lett. **B326**, 31 (1994).
- [2] H.T. Johansson *et al.*, Nucl. Phys. **A842**, 15 (2010).
- [3] H.T. Johansson et al., Nucl. Phys. A847, 66 (2010).
- [4] A.N. Ostrowski *et al.*, Phys. Lett. **B338**, 13 (1994).
- [5] M.S. Golovkov *et al.*, Phys. Lett. **B672**, 22 (2009).
- [6] A.M. Rodin et al., Nucl. Phys. A626, 567c (1997).
- [7] A.A. Yukhimchuk *et al.*, Nucl. Instr. Meth. A513, 439 (2003).
- [8] M.S. Golovkov et al., Phys. Rev. Lett. 93, 262501 (2004).
- [9] M.S. Golovkov et al., Phys. Rev. C 72, 064612 (2005).

- [10] M.S. Golovkov et al., Phys. Rev. C 76, 021605(R) (2007).
- [11] L.V. Grigorenko and M.V. Zhukov, Phys. Rev. C 77, 034611 (2008).
- [12] T. Aumann, Eur. Phys. J. A 26 (2005) 441.
- [13] T. Nakamura et al., Phys. Rev. Lett. 96, 252502 (2006).
- [14] H. Iwasaki *et al.*, Phys. Lett. **B491**, 8 (2000).
- [15] S.D. Pain et al., Phys. Rev. Lett. 96, 032502 (2006).
- [16] B.A. Brown, Prog. Part. Nucl. Phys. 47, 517 (2001).
- [17] G. Gori, F. Barranco, E. Vigezzi and R.A. Broglia, Phys. Rev. C 69, 041302(R) (2004).