# Enhancement of hyperon production at central rapidity in 158 A GeV/c Pb-Pb collisions

```
F Antinori<sup>l</sup>, P Bacon<sup>e</sup>, A Badalà<sup>f</sup>, R Barbera<sup>f</sup>, A Belogianni<sup>a</sup>,
W Beusch<sup>g</sup>, I J Bloodworth<sup>e</sup>, M Bombara<sup>h</sup>, G E Bruno<sup>b</sup>,
S A Bull<sup>e</sup>, R Caliandro<sup>b</sup>, M Campbell<sup>g</sup>, W Carena<sup>g</sup>, N Carrer<sup>g</sup>,
R F Clarke<sup>e</sup>, A Dainese<sup>l</sup>, D Di Bari<sup>b</sup>, S Di Liberto<sup>o</sup>, R Divià<sup>g</sup>,
D Elia<sup>b</sup>, D Evans<sup>e</sup>, G A Feofilov<sup>q</sup>, R A Fini<sup>b</sup>, P Ganoti<sup>a</sup>,
B Ghidini<sup>b</sup>, G Grella<sup>p</sup>, H Helstrup<sup>d</sup>, K F Hetland<sup>d</sup>,
A K Holme<sup>k</sup>, D Huss<sup>j</sup>, A Jacholkowski<sup>f</sup>, G T Jones<sup>e</sup>,
P Jovanovic<sup>e</sup>, A Jusko<sup>e</sup>, R Kamermans<sup>s</sup>, J B Kinson<sup>e</sup>,
K Knudson<sup>g</sup>, V Kondratiev<sup>q</sup>, I Králik<sup>h</sup>, A Kravčáková<sup>i</sup>,
P Kuijer<sup>s</sup>, V Lenti<sup>b</sup>, R Lietava<sup>e</sup>, R A Loconsole<sup>b</sup>, G Løvhøiden<sup>k</sup>,
V Manzari<sup>b</sup>, M A Mazzoni<sup>o</sup>, F Meddi<sup>o</sup>,
M E Michalon-Mentzer, A Michalon, M Morandol,
P I Norman<sup>e</sup>, A Palmeri<sup>f</sup>, G S Pappalardo<sup>f</sup>, B Pastirčák<sup>h</sup>,
R J Platt<sup>e</sup>, E Quercigh<sup>l</sup>, F Riggi<sup>f</sup>, D Röhrich<sup>c</sup>, G Romano<sup>p</sup>,
K Šafařík<sup>g</sup>, L Šándor<sup>h</sup>, E Schillings<sup>s</sup>, G Segato<sup>l</sup>, M Sené<sup>m</sup>,
R Sené<sup>m</sup>, W Snoeys<sup>g</sup>, F Soramel<sup>l</sup> ‡, M Spyropoulou-Stassinaki<sup>a</sup>,
P Staroba<sup>n</sup>, M Thompson<sup>e</sup>, R Turrisi<sup>l</sup>, T S Tveter<sup>k</sup>, J Urbán<sup>i</sup>,
P van de Ven<sup>s</sup>, P Vande Vyvre<sup>g</sup>, A Vascotto<sup>g</sup>, T Vik<sup>k</sup>,
O Villalobos Baillie<sup>e</sup>, L Vinogradov<sup>q</sup>, T Virgili<sup>p</sup>, M F Votruba<sup>e</sup>,
```

J Vrláková<sup>i</sup> and P Závada<sup>n</sup>

<sup>&</sup>lt;sup>a</sup> Physics Department, University of Athens, Athens, Greece

<sup>&</sup>lt;sup>b</sup> Dipartimento IA di Fisica dell'Università e del Politecnico di Bari and INFN, Bari, Italy

<sup>&</sup>lt;sup>c</sup> Fysisk Institutt, Universitetet i Bergen, Bergen, Norway

<sup>&</sup>lt;sup>d</sup> Høgskolen i Bergen, Bergen, Norway

<sup>&</sup>lt;sup>e</sup> University of Birmingham, Birmingham, UK

f University of Catania and INFN, Catania, Italy

<sup>&</sup>lt;sup>g</sup> CERN, European Laboratory for Particle Physics, Geneva, Switzerland

<sup>&</sup>lt;sup>h</sup> Institute of Experimental Physics, Slovak Academy of Science, Košice, Slovakia

<sup>&</sup>lt;sup>i</sup> P J Šafárik University, Košice, Slovakia

 $<sup>^{</sup>j}$  GRPHE, Université de Haute Alsace, Mulhouse, France

<sup>&</sup>lt;sup>k</sup> Fysisk Institutt, Universitetet i Oslo, Oslo, Norway

<sup>&</sup>lt;sup>l</sup> University of Padua and INFN, Padua, Italy

<sup>&</sup>lt;sup>m</sup> Collège de France, Paris, France

<sup>&</sup>lt;sup>n</sup> Institute of Physics, Prague, Czech Republic

<sup>&</sup>lt;sup>o</sup> University "La Sapienza" and INFN, Rome, Italy

- <sup>p</sup> Dipartimento di Scienze Fisiche "E.R. Caianiello" dell'Università and INFN, Salerno, Italy
- <sup>q</sup> State University of St. Petersburg, St. Petersburg, Russia
- <sup>r</sup> IReS/ULP, Strasbourg, France
- <sup>s</sup> Utrecht University and NIKHEF, Utrecht, The Netherlands

E-mail: Giuseppe.Bruno@ba.infn.it, Bruno.Ghidini@ba.infn.it

#### Abstract.

Results are presented on hyperon and antihyperon production in Pb–Pb, pPb and pBe collisions at 158 GeV/c per nucleon.  $\Lambda$ ,  $\Xi$  and  $\Omega$  yields have been measured at central rapidity and medium transverse momentum as functions of the centrality of the collision. Comparing the yields in Pb–Pb to those in pBe interactions, strangeness enhancement is observed. The enhancement increases with the centrality and with the strangeness content of the hyperons, reaching a factor of about 20 for the  $\Omega$  in the central Pb–Pb collisions.

#### 1. Introduction

Collisions between heavy nuclei at very high energy provide a unique opportunity of producing and studying in laboratory the QCD-predicted phase transition from ordinary nuclear matter to a colour-deconfined Quark-Gluon Plasma (QGP) [1]. The plasma occurrence and its properties can only be inferred from a study of the characteristics of the colourless particles finally emerging from the collision. Several experimental signatures for the QGP have been proposed, among which the production of strange particles, in particular, is considered to be a powerful diagnostic tool [2]. If a QGP state is formed, an increased production of s and  $\bar{s}$  quarks with respect to normal hadronic interactions is expected, because the production of  $s\bar{s}$  pairs becomes competitive with that of  $u\bar{u}$  and  $d\bar{d}$  pairs due to partial chiral symmetry restoration and, at SPS energies, also because of the Pauli blocking of the production of light quarks in a d and u rich environment. The production of  $s\bar{s}$  pairs is expected to equilibrate in a few fm/c, comparable with the plasma lifetime. The net result, after statistical hadronisation, would be an enhancement of strange and multistrange particle production in ion—ion interactions with respect to nucleon-nucleon interactions.

An increased production of strange particles would also be possible in a purely hadronic scenario (hot and dense hadron gas) where the relative abundance of strange particles could grow gradually in a chain of rescattering processes. Such a mechanism is however hindered by the high threshold for associated production and, therefore, the characteristic time scale would be much longer than in a QGP, particularly for multistrange antibaryons.

The NA57 experiment [3] at the CERN SPS has been designed to study the strange baryon enhancement in Pb–Pb collisions already observed by its predecessor WA97[4] with the hierarchy expected in a QGP scenario:  $\Omega$  being more enhanced than  $\Xi$  and  $\Xi$  more than  $\Lambda$ . In particular, the aim of NA57 is to investigate the dependence of the strangeness enhancement on the collision centrality (measured by the number of

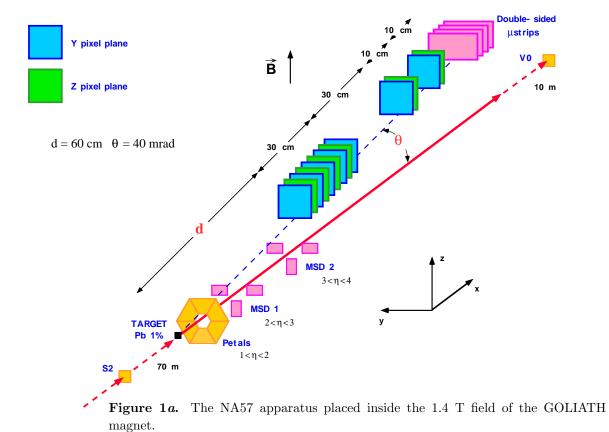
nucleons taking part in the collision) and also on the collision energy. For these reasons the NA57 experiment has extended the centrality range covered by WA97 towards lower centrality and has collected Pb–Pb data at two beam momenta, 158 and 40 A GeV/c. As a reference for the enhancement evaluation, we use hyperon production in pBe interactions, which provide a good approximation to elementary nucleon-nucleon interactions. NA57 has collected data on pBe interactions at 40 GeV/c only, while at 158 GeV/c the pBe data available from the WA97 experiment have been used. In this paper, results on strange baryon and antibaryon production at the upper energy are presented as function of the centrality. In addition, hyperon production in pPb interactions at 158 A GeV/c (from the WA97 experiment) is presented for comparison.

The paper is organised as follows. The NA57 apparatus is described in section 2, along with that for WA97, as used for the pBe and pPb data taking. In section 3 the strange particle reconstruction procedure is explained and the extraction of clean samples of the hyperons under study is discussed. Section 4 deals with the evaluation of yields and enhancements as functions of the centrality. A discussion of the results is presented in section 5. Finally, conclusions are drawn in section 6.

## 2. The experiments

The layouts for the NA57 and WA97 experiments (figures 1a,1b) are conceptually similar [5, 6]. In both experiments the charged tracks coming from strange particle decays are reconstructed in a telescope made from an array of silicon detector planes of  $5x5 \text{ cm}^2$  cross-section placed in an approximately uniform magnetic field perpendicular to the beam line; the bulk of the detectors was closely packed in approximately 30 cm length, this compact part being used for pattern recognition. The telescope was placed above the beam line, inclined and aligned with the lower edge of the detectors laying on a line pointing to the target. The inclination angle  $\theta$  and the distance d of the first plane from the target are set so as to accept particles produced in about a unit of rapidity around mid-rapidity, with transverse momentum above a few hundred MeV/c. In such conditions the track densities reach about  $10 \text{ cm}^{-2}$  for central Pb–Pb collisions at 158 GeV/c. The detectors employed have good granularity and precision, allowing them to handle such high particle densities. The two experimental setups are outlined in the following.

The NA57 telescope (figure 1a) was entirely made of hybrid silicon pixel detectors. This technique was successfully pioneered by the WA97 experiment together with the RD19 collaboration [7]. A hybrid pixel detector is a matrix of reverse-biased silicon detector diodes, bump-bonded to front-end electronics chips, as sketched in figure 2a. Two generations of silicon pixel detectors were used: Omega2 [8], with a pixel size of  $75 \times 500 \,\mu m^2$ , and Omega3 [9], with a pixel size of  $50 \times 500 \,\mu m^2$ . In both cases, six integrated front-end/readout chips were bump-bonded to a silicon sensor segmented into pixels, to form the basic building block of the detector, called a "ladder". Several ladders, six for the Omega2 and four for the Omega3, were then glued on a ceramic



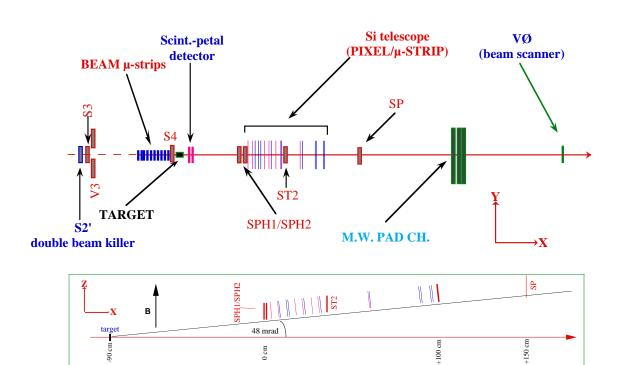


Figure 1b. The WA97 apparatus placed inside the 1.8 T field of the OMEGA magnet.

carrier; each plane of the telescope consisted of two such arrays mounted face-to-face, suitably staggered, to hermetically cover a sensitive area of  $5 \times 5$  cm<sup>2</sup> with active elements, as shown in figure 2b. In total, the telescope contained seven Omega2 and six Omega3 planes, with the long pixel edge alternately oriented along the magnetic field and the bend direction (z and y respectively in figure 1a), for a total of about 10<sup>6</sup> channels. Nine of them were in the 30 cm long compact part of the telescope, while the remaining four pixel planes together with four double-sided silicon microstrip detectors (95  $\mu$ m pitch, stereo angle  $\pm 17.5^{\circ}$ ) with analogue read-out formed a lever arm system, placed downstream in the magnetic field to improve the momentum resolution of the high momentum tracks. An array of 6 scintillation counters (Petals), located 10 cm downstream of the target, provided a fast signal to trigger on central collisions. The Petals covered the pseudorapidity region  $1 < \eta < 2$  and their thresholds were set so as to accept events with track multiplicities above an adjustable limit. This was tuned so that the triggered event sample correspond to approximately the most central 60% of the Pb-Pb inelastic cross-section. The thickness of the Pb target was of 1% of the interaction length, which made the trigger rate and the data acquisition capability properly matched. The centrality of the collisions has been determined off-line by analysing the charged particle multiplicity measured by two stations of microstrip silicon detectors (MSD) which together sampled the pseudorapidity interval  $2 < \eta < 4$ . The whole apparatus was placed inside the 1.4 T magnetic field of the GOLIATH magnet in the CERN North experimental Area. A total sample of about  $460 \times 10^6$  Pb-Pb interactions at 158 A GeV/c has been recorded.

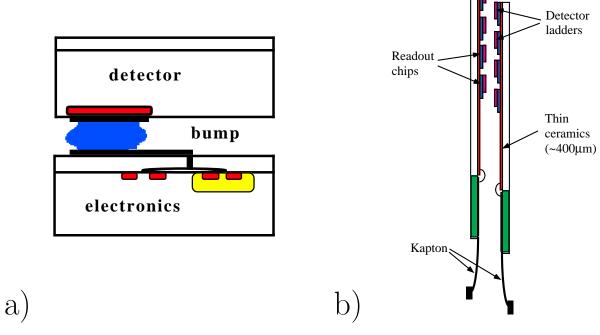


Figure 2a. Flip-chip assembly.

**Figure 2b.** Two arrays mounted face to face and staggered to form a plane.

For the WA97 experiment the 1.8 T OMEGA magnet in the CERN West experimental Area was used. The telescope consisted of 10 silicon microstrip planes (50  $\mu$ m pitch with binary readout) with the strips oriented alternately in the horizontal and vertical direction, interleaved with seven pixel planes providing altogether  $0.5 \times 10^6$ detecting elements (figure 1b). The compact part consisted of six pixel and five microstrip planes, while the lever arm system used the remaining pixel and microstrip planes distributed along the telescope line inside the magnet, followed by three multiwire proportional chambers with pad cathode readout located just outside the magnetic field. In the pBe and pPb runs, scintillation counters placed before and behind the compact part of the telescope have been used in the trigger to require at least one track traversing the telescope; for most of the data taking, the additional condition of two tracks entering the telescope was applied in order to increase the recorded sample of hyperon events. The protons in the beam were selected using two Cerenkov CEDAR detectors [10]. In order to allow the event-by-event evaluation of the position of the main interaction vertex, an array of 10 microstrip detectors of 20  $\mu$ m pitch was mounted before the 8% interaction length beryllium target with the strips oriented alternately in the horizontal and vertical direction. This beam telescope was not present for the pPb run; in this case, however, a shorter target was used and therefore the position of the primary vertex was better constrained due to the smaller thickness of the target. The total recorded data sample consists of  $219 \times 10^6$  pBe and  $287 \times 10^6$  pPb interactions at 158 GeV/c beam momentum.

#### 3. Data analysis

#### 3.1. Extraction of the signals

The  $\Lambda$ ,  $\Xi^-$ ,  $\Omega^-$  hyperons and their antiparticles were identified through their weak decays into charged particles only, namely:

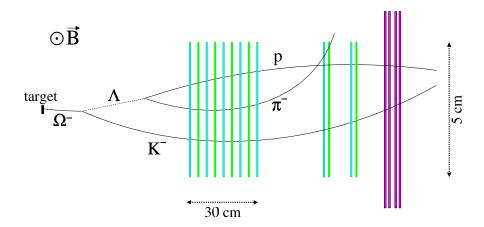
with the corresponding charge conjugates for the anti-hyperons; all the secondary charged tracks were required to be reconstructed in the compact part of the telescope. The physical signals have been extracted using geometrical and kinematical constraints with a procedure similar to that explained in reference [11] and described below. Slightly different selection criteria have been employed for Pb–Pb, pBe and pPb analysis. In the following we discuss the most important ones. The complete sets of conditions and numerical values of the cuts for both  $\Lambda$  and cascade selection are described in reference [12] for Pb–Pb, in [13] for pBe, in [14] for pPb.

The  $\Lambda$  and  $\overline{\Lambda}$  hyperons (as well as the  $K_S^0$  mesons) have been searched for by combining any pair of oppositely charged tracks in an event to find what is usually called

<sup>§</sup> The apparatus being not able to detect the electromagnetic decay  $\Sigma^0 \to \Lambda \gamma$ , in the following the symbol " $\Lambda$ " indicates the unresolved  $\Lambda/\Sigma^0$  signal.

a V<sup>0</sup> topology: the two tracks were required to cross in space within a predetermined tolerance (distance of closest approach smaller than 0.3 mm in the Pb–Pb sample, 1 mm in pBe and pPb), in a fiducial region located between the target and the telescope, whose actual dimensions were tuned separately for each experimental setup (e.g., 30 cm length in Pb–Pb). The V<sup>0</sup> line of flight was required to point to the vertex within a transverse region which extends, e.g. for Pb–Pb, to ±0.9 mm in y and ±1.8 mm in z. To improve the signal quality, only those V<sup>0</sup>s have been retained for which the tracks cross again in the bending-plane projection after leaving the decay vertex ("cowboy" topology). The  $\Lambda$  ( $\overline{\Lambda}$ ) candidates were required to lie in the regions of the Podolanski-Armenteros plot [15]  $|\alpha| > 0.45$ ¶, eliminating the bulk of the contamination from K<sup>0</sup><sub>S</sub> decays; the remaining contamination was then removed by demanding that the effective mass combination of the pair, treated as a  $\pi^+\pi^-$  pair, differs by more than  $\simeq 30 \ {\rm MeV}/c^2$  from the nominal K<sup>0</sup> mass. Finally, to remove background from photon conversions the transverse momentum of the decay tracks with respect to the V<sup>0</sup> line of flight was required to be greater than a few tens of MeV/c.

The cascade candidates were selected by combining a  $V^0$  (required not to point to the vertex) with a charged track of the proper sign and requiring a set of conditions similar to those employed for the  $V^0$ s (e.g., on the distance of closest approach between the  $V^0$  and the charged track, on the fiducial region, on the impact parameter at the vertex). In addition, the  $V^0$  decay vertex was required to be located downstream of the cascade decay vertex and the  $\Omega$  candidates were required not to be kinematically ambiguous with the decay of a  $\Xi$ . Figure 3 shows as an example a sketch of the reconstruction of the cascade decay for an  $\Omega^-$ .



**Figure 3.** Example of the reconstruction of a cascade decay (not to scale).

¶ The  $\alpha$  variable is defined as  $\alpha=(q_L^+-q_L^-)/(q_L^++q_L^-)$  where  $q_L^+$  and  $q_L^-$  represent respectively the positive and negative decay track momentum component along the direction of motion of the V<sup>0</sup>. A detailed description of the use of the Podolanski-Armenteros variables to separate  $\Lambda$ ,  $\overline{\Lambda}$  and K<sup>0</sup><sub>S</sub> can be found in references [16, 12].

Accurate knowledge of the position of the production vertex is crucial both for the selection analysis and for the subsequent correction procedure, explained in the next section. In the analysis of the pBe sample the vertex position has been calculated for each candidate by minimising the distance in space between the hyperon line of flight and the beam track measured by the beam telescope. In the Pb–Pb data sample, where the track multiplicity is large and a thinner target was used, the vertex has been determined on an event-by-event basis by averaging the intersections of the tracks extrapolated back to the target plane and then taking the average over a "run" (i. e., a data portion containing  $\simeq 10^4$  events). Finally, for the pPb data, where the track multiplicity is comparable to that for the pBe collisions but the longitudinal position of the vertex was better constrained due to the shorter target, the average over several events has been taken.

The quality of the NA57 data can be appreciated from figure 4a, where the invariant mass spectra of  $p\pi$ ,  $\Lambda\pi$ ,  $\Lambda K$  combinations obtained after applying all the selection criteria are displayed. Hyperon peaks stand out over a small background; they are centred at the PDG values [17] with FWHM of about 10 MeV. The background level in figure 4a is very low; however a detailed study has been carried out, as explained in reference [18], in order to evaluate the residual combinatorial background. This has been found to be 0.3% and 1.2% for  $\Lambda$  and  $\overline{\Lambda}$  respectively. For the cascade hyperons the background has been estimated to be less than 4% for  $\Xi$  and less than 6% for  $\Omega$ . It has been accounted for in the evaluation of the systematic errors.

The corresponding plots for the pBe data are shown in figure 4b. The hyperon peaks are again well centred, with FWHM of about 6 MeV. Distributions of comparable quality were obtained for the pPb data.

### 3.2. Corrections for experimental biases

The NA57 and WA97 experiments have been designed to accept particles produced at central rapidity (y) and medium  $p_{\rm T}$ . The exact limits of the acceptance region depend on the particle species; they have been refined off-line using a Monte Carlo simulation of the apparatus in order to define fiducial acceptance windows excluding the borders where the systematic errors are more difficult to evaluate. Sketches of the  $y-p_{\rm T}$  acceptance windows obtained for  $\Lambda$ ,  $\Xi$  and  $\Omega$  in Pb-Pb and pBe interactions are shown in figure 5a and 5b, respectively. Those for pPb are similar to those for pBe interactions.

Data have been corrected for geometrical acceptance and for reconstruction and signal selection inefficiencies, using a Monte Carlo weighting procedure on a particle-by-particle basis. For each reconstructed hyperon, the measured values of rapidity y and transverse momentum  $p_{\rm T}$  have been used to generate a large sample of Monte Carlo particles with random azimuthal angle and the primary vertex position distributed according to the measured beam profile. The generated particles were then propagated through the NA57 set-up, simulated using the GEANT3 detector description and simulation tool [19], and allowed to decay into the final states listed in equation 1

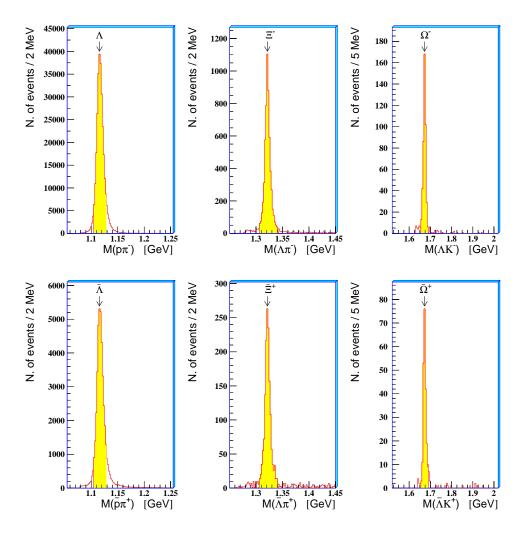
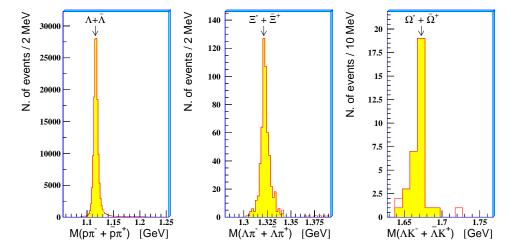


Figure 4a. Sample invariant mass spectra for  $p\pi$ ,  $\Lambda\pi$  and  $\Lambda K$  in Pb–Pb collisions.



**Figure 4b.** Sample invariant mass spectra for  $p\pi$ ,  $\Lambda\pi$  and  $\Lambda K$  in pBe collisions. In all histograms the shaded area indicates the selected invariant mass intervals.

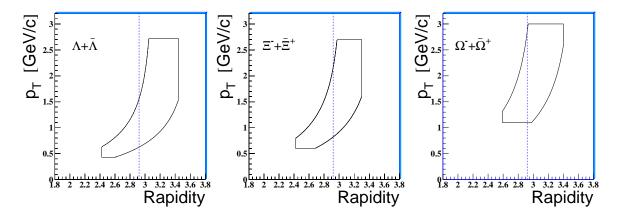
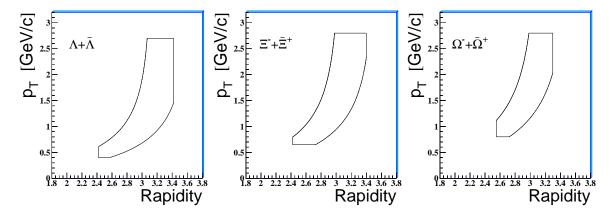


Figure 5a. The  $y-p_T$  acceptance windows in Pb-Pb collisions. Dashed lines show the position of mid-rapidity ( $y_{cm} = 2.92$ ).



**Figure 5b.** The  $y-p_T$  acceptance windows in pBe collisions.

according to their lifetimes. The detector efficiencies have been determined individually for each read-out chip in the pixel planes and as an average for each microstrip plane, and were taken into account in the simulation.

For each Monte Carlo particle with all decay tracks passing the silicon telescope the influence of background tracks and of the electronic noise was simulated by embedding the hits generated by the Monte Carlo into a real event with hit multiplicity and reconstructed primary vertex position close to those of the original hyperon event. These mixed events were then processed by the same program chain (pattern recognition, track reconstruction, hyperon reconstruction and selection) as the real data. The resulting weight assigned to the real event was calculated as the ratio of the number of generated Monte Carlo events to the number of Monte Carlo events successfully reconstructed and passing through all the analysis criteria. An additional correction for the beam telescope efficiency has been applied for the pBe data.

The simulation program used for the calculation of the correction factors has been tested by comparing real and simulated distributions for all the main parameters used in the selection of the signals. A good agreement of real and simulated spectra has been

found [18, 20].

We have calculated weights for all the reconstructed multi-strange particle candidates. However, the weighting procedure is very CPU intensive and therefore for the much more abundant  $\Lambda$  and  $\overline{\Lambda}$  samples we only corrected a fraction of the total data in order to reach a statistical precision better than the limits imposed by the systematics.

Given the geometry of the two experiments the feed-down from weak decays is of minor importance. It has been estimated to be less than 5% for  $\Lambda$  from  $\Xi^-$  and less than 10% for  $\overline{\Lambda}$  from  $\overline{\Xi}^+$ ; for both  $\Xi^-$  and  $\overline{\Xi}^+$ the feed-down from  $\Omega$  decays is less than 2%.

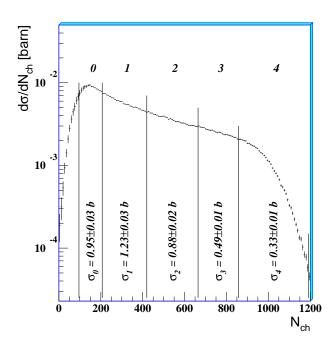
## 3.3. Centrality determination

As a measure of the collision centrality we use the number of wounded nucleons  $N_{\rm wound}$  [21, 22] extracted from the charged particle multiplicity measurement. The details of the multiplicity detector and reconstruction of the charged multiplicity distribution are described in [23, 24]. Figure 6 shows the charged particle multiplicity distribution for Pb–Pb collisions at 158 A GeV/c as measured by the NA57 experiment. The drop at low multiplicities is due to the threshold of the centrality trigger. The data have been binned in five classes as indicated in figure 6. The events with multiplicity below class 0 have been excluded from the subsequent analysis; the final sample corresponds to the most central 53% of the Pb–Pb inelastic cross-section. The distribution of  $N_{\rm wound}$  for the five multiplicity classes was computed from the measured trigger cross sections and a modified Wounded Nucleon Model fit to the multiplicity distribution using the Glauber model [21, 23]. The fractions of inelastic cross section for the selected classes, as well as the corresponding average numbers of wounded nucleons  $\langle N_{\rm wound} \rangle$  are shown in table 1.

**Table 1.** Centrality ranges and values of  $\langle N_{\text{wound}} \rangle$  for the selected classes. Statistical (first) and systematic (second) errors are quoted.

Class	0	1	2	3	4
$\sigma/\sigma_{inel}$ (%)	40 to 53	23 to 40	11 to 23	4.5 to 11	0 to 4.5
$\langle N_{ m wound}  angle$	$62 \pm 4 \pm 6$	$121\pm4\pm7$	$209 \pm 3 \pm 6$	$290\pm2\pm4$	$349 \pm 1 \pm 1.4$

The number of wounded nucleons in pBe collisions ( $\langle N_{\text{wound}} \rangle = 2.5$ ) and in pPb collisions ( $\langle N_{\text{wound}} \rangle = 4.75$ ) have been determined from a Glauber model calculation as an average over all inelastic collisions.



**Figure 6.** Charged particle multiplicity distribution and centrality classes for 158 A GeV/c Pb–Pb collisions.

### 4. Particle yields and strangeness enhancements

The double differential cross sections for each particle under study were fitted using the expression

$$\frac{\mathrm{d}^2 N}{\mathrm{d}m_{\mathrm{T}}\,\mathrm{d}y} = f(y)\,m_{\mathrm{T}}\,\exp\left(-\frac{m_{\mathrm{T}}}{T}\right),\tag{2}$$

where  $m_{\rm T} = \sqrt{m^2 + p_{\rm T}^2}$  is the transverse mass and y is the rapidity. The inverse slope T is interpreted as an apparent temperature due to the thermal motion coupled with a collective transverse flow of the fireball components [18, 25]. The fit was performed using the method of maximum likelihood, keeping T as a free parameter. The complete results concerning the inverse slopes from the NA57 and WA97 experiments are given in references [18] and [26], respectively.

For the present analysis we assumed a flat rapidity distribution (f(y) = const) in our acceptance region for all particles except  $\overline{\Lambda}$  in Pb-Pb; the rapidity distribution of the  $\overline{\Lambda}$  is significantly non-flat within our rapidity window and it has been parametrised as a Gaussian [27].

Using the parametrisation of the differential cross section given by equation 2 with the inverse slope values obtained from fits, we have determined the yield Y of each particle under study, extrapolated to a common phase space region covering the full  $m_{\rm T}$ 

range and one unit of rapidity centred at mid-rapidity  $y_{\rm cm}$ :

$$Y = \int_{m}^{\infty} dm_{\rm T} \int_{y_{cm}-0.5}^{y_{cm}+0.5} \frac{d^{2}N}{dm_{\rm T} dy} dy .$$
 (3)

Extrapolated yields were calculated for each centrality class (0–4) of Pb–Pb collisions. The resulting values are presented in table 2. We also report the yields for the pBe and pPb interactions measured in the WA97 experiment. The assumption of a flat rapidity distribution, in the case of asymmetric collisions (p–nucleus) induces a systematic error on the particle yields which is at most of order 5-6 % [28].

**Table 2.** Strange particle yields in Pb–Pb for the five centrality classes (top) and for pBe and pPb collisions (bottom). The first error is statistical, the second one is systematic.

	0	1	2	3	4
Λ	$2.30 \pm 0.22 \pm 0.23$	$5.19 \pm 0.29 \pm 0.51$	$9.5 \pm 0.5 \pm 0.9$	$15.0 \pm 0.8 \pm 1.5$	$18.5 \pm 1.1 \pm 1.8$
$\overline{\Lambda}$	$0.41 \pm 0.03 \pm 0.04$	$0.80 \pm 0.04 \pm 0.08$	$1.58 \pm 0.07 \pm 0.16$	$1.81 \pm 0.10 \pm 0.18$	$2.44 \pm 0.14 \pm 2.4$
Ξ	$0.181 \pm 0.013 \pm 0.018$	$0.52 \pm 0.02 \pm 0.05$	$1.07 \pm 0.04 \pm 0.11$	$1.80 \pm 0.07 \pm 0.18$	$2.08 \pm 0.09 \pm 0.21$
Ξ	$0.045 \pm 0.007 \pm 0.004$	$0.14 \pm 0.01 \pm 0.01$	$0.29 \pm 0.02 \pm 0.03$	$0.37 \pm 0.03 \pm 0.04$	$0.51 \pm 0.04 \pm 0.05$
$\sigma_{-}$	$0.024 \pm 0.016 \pm 0.004$	$0.064 \pm 0.013 \pm 0.010$	$0.17 \pm 0.03 \pm 0.03$	$0.22 \pm 0.04 \pm 0.03$	$0.31 \pm 0.07 \pm 0.05$
$\overline{\Omega}^+$	$0.013 \pm 0.008 \pm 0.002$	$0.031 \pm 0.010 \pm 0.004$	$0.064 \pm 0.015 \pm 0.010$	$0.11 \pm 0.03 \pm 0.02$	$0.16 \pm 0.04 \pm 0.02$

	pBe	pPb
Λ	$0.0334 \pm 0.0005 \pm 0.003$	$0.060 \pm 0.002 \pm 0.006$
$\overline{\Lambda}$	$0.0111 \pm 0.0002 \pm 0.001$	$0.015 \pm 0.001 \pm 0.002$
Ξ	$0.0015 \pm 0.0001 \pm 0.0002$	$0.0030 \pm 0.0002 \pm 0.0003$
Ξ	$0.0007 \pm 0.0001 \pm 0.0001$	$0.0012 \pm 0.0001 \pm 0.0001$
$\Omega_{-}$	$0.00012 \pm 0.00006 \pm 0.00002$	$0.00022 \pm 0.00008 \pm 0.00003$
$\overline{\Omega}^+$	$0.00004 \pm 0.00002 \pm 0.00001$	$0.00005 \pm 0.00003 \pm 0.00001$

We have performed a number of stability tests, changing the choice of the acceptance region or the set of the analysis cuts, and analysing separately data samples taken with opposite magnetic field polarities and data samples recorded in different data taking periods [20, 12]. This study demonstrated good stability for the procedure for extracting yields. The overall systematic errors, both for particle yields and transverse mass distributions, are estimated to be about 10% for  $\Lambda$  and  $\Xi$  and about 15% for  $\Omega$ .

Centrality classes 1 to 4 correspond to those of the WA97 experiment. In this common centrality range the yield values from the NA57 and WA97 experiments agree within 20-30%. This difference has been investigated [20] and has been understood as due mainly to a bias introduced by the treatment of the uncertainty in the position of the primary vertex in WA97. This comes about because of fluctuations in the beamposition. This bias has not affected the pBe and pPb data due to the greater stability of the proton beam; in addition, in the case of pBe the beam position was accurately measured with the beam telescope.

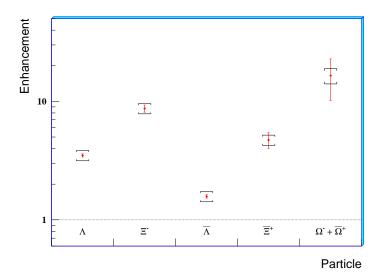


Figure 7. Hyperon enhancement versus strangeness content for 53% most central Pb–Pb events. Errors on the pBe yields have been propagated. The symbol  $\Box$  shows the systematic error. Due to the limited statistics in the pBe sample the  $\Omega^-$  and  $\overline{\Omega}^+$  signals have been combined.

Using the extrapolated yields we have determined the strangeness enhancement E, which we define as the yield per participant in Pb–Pb (or pPb) collisions normalised to the yield per participant in pBe collisions:

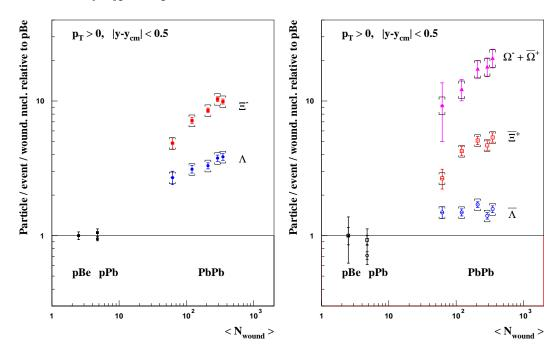
$$E = \left(\frac{Y}{\langle N_{\text{wound}} \rangle}\right) / \left(\frac{Y}{\langle N_{\text{wound}} \rangle}\right)_{\text{pBe}}$$
(4)

The hyperon enhancements in the full centrality region (53% most central Pb–Pb events) are shown in figure 7 as functions of the strangeness content of the particle. A clear hierarchy of the enhancements is visible: they increase with the strangeness content of the particle, for both hyperons and antihyperons, reaching a factor of about 20 for the triply-strange  $\Omega$ .

The behaviour of the enhancements with the centrality of the collision is displayed in figure 8, where the NA57 data for the five centrality classes defined above are plotted as a function of the number of wounded nucleons, together with the pBe and pPb results from the WA97 experiment. The enhancements are shown separately for particles containing at least one valence quark in common with the nucleon (left) and for the other particles (right), kept separate since in principle they may have different production features.

It is worth noting that the normalized yields for the pBe and pPb data are compatible with each other within the error limits, as expected from  $N_{\text{wound}}$  scaling.<sup>+</sup> The Pb–Pb data exhibit a significant centrality dependence of the enhancements for all particles except  $\overline{\Lambda}$ . However, for the two most central classes 3 and 4 ( $\simeq 10\%$  of most

 $<sup>^{+}</sup>$  For a discussion of the  $N_{\text{wound}}$  scaling in pA see reference [29].



**Figure 8.** Hyperon enhancements E as a function of the number of wounded nucleons. The symbol  $\prod_{i=1}^{n}$  shows the systematic error.

central collisions) a saturation of the enhancements cannot be ruled out, in particular for  $\Xi^-$  and  $\overline{\Xi}^+$ .

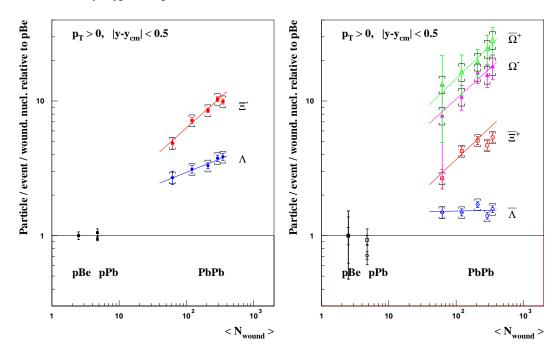
### 5. Discussion

The results presented above refine and extend the study of strangeness enhancements initiated by the WA97 experiment [28, 30]. In particular the increase of the magnitude of the enhancement with the strangeness content of the particles is confirmed, as expected in a QGP scenario [2]. The highest enhancement is measured for the triply-strange  $\Omega$  hyperon and amounts to about a factor 20 in the most central class.

In order to study the behaviour of the enhancements with the centrality of the collision, we have fitted the Pb–Pb data of figure 8 with a power law  $E = A\langle N_{\rm wound}\rangle^b$  Good fits were obtained for all particles except  $\Xi^-$  and  $\overline{\Xi}^+$ , for which a possible saturation in the most central classes cannot be ruled out, as mentioned above. Excluding from the fit the two most central values gives good  $\chi^2$  also for the  $\Xi^-$  and  $\overline{\Xi}^+$  distributions. The results of the fits are shown in figure 9 superimposed on the enhancement distributions; the values of the exponent b are given in table 3.

**Table 3.** Results from the power law fits to the enhancement distributions (see text).

	Λ	$\Xi^-$	$\Omega$	$\overline{\Lambda}$	Ξ	$\overline{\Omega}^+$
b	$0.21 \pm 0.05$	$0.45 \pm 0.04$	$0.45 \pm 0.28$	$0.01 \pm 0.07$	$0.47 \pm 0.10$	$0.49 \pm 0.29$



**Figure 9.** Power law fit to the hyperon enhancements. Statistical errors only are used in the fits. For the  $\overline{\Xi}^+$  distribution, the last two points have been excluded from the fit. For the  $\Xi^-$  distribution, the last point only has been dropped; however, excluding from the fit one or two points makes no appreciable differences in the parameters.

From figure 9 and table 3 one can see that for all multistrange hyperons and antihyperons we measure similar values of the exponent b. The  $\Lambda$  enhancement is slightly less centrality dependent, while the  $\overline{\Lambda}$  enhancement is compatible with being flat with centrality. Given the similarity of the behaviour of doubly and triply-strange hyperons and antihyperons, the difference between  $\Lambda$  and  $\overline{\Lambda}$  is surprising. This could be due to a difference in the initial production mechanism, or it could be the consequence of, e.g., a centrality-dependent  $\overline{\Lambda}$  absorption in a nucleon-rich environment. It is worth recalling, as described in section 4, that within the NA57 acceptance  $\overline{\Lambda}$  is the only strange baryon for which we observe a significantly non-flat rapidity distribution, which we parametrised as a Gaussian [27].

Extrapolating down to 1 the curves of figure 9, all of them miss the pPb points by more than 6 standard deviations, with the exception of that of  $\overline{\Xi}^+$  which is fully compatible with the pPb point. They also miss the pBe points by a number of standard deviations ranging from 2 to 27. As already mentioned, we observe scaling between pBe and pPb; therefore, our data disfavour the hypothesis of a regular increase (power law-type) of the enhancements with centrality starting from pA.

### 6. Conclusions

The hyperon yields per wounded nucleon at 158 A GeV/c are enhanced with respect to pBe and pPb interactions, these two being compatible with  $N_{\text{wound}}$  scaling. As

already observed by the predecessor WA97 experiment, the global enhancement in the full centrality region (53% most central Pb–Pb events) increases with the content of valence strange quarks, reaching a factor of about 20 for the triply-strange  $\Omega$ . This pattern is consistent with the QGP creation hypothesis, while it is hard to accommodate it into standard hadronic transport models. We observe a significant centrality dependence of the strangeness enhancement for all hyperons and anti-hyperons except for the  $\overline{\Lambda}$ . The enhancements increase with centrality according to a power law whose exponents are compatible for multistrange hyperons and anti-hyperons, a factor two smaller for the  $\Lambda$ , while the  $\overline{\Lambda}$  enhancement exhibits no centrality dependence. A saturation of the yields per participant cannot be ruled out, at least for the  $\simeq 10\%$  most central collisions.

#### References

- [1] Cabibbo N and Parisi G 1975 Phys. Lett. B 59 67
   For a recent review see Quark Matter Conference Proceedings 2004 J. Phys. G: Nucl. Phys. 30 s633-s1430
- Rafelski J and Müller B 1982 Phys. Rev. Lett. 48 1066
   Rafelski J and Müller B 1986 Phys. Rev. Lett. 56 2334
   Koch P, Müller B and Rafelski J 1986 Phys. Rep. 142 167
   Rafelski J 1991 Phys. Lett. B 262 333
- [3] Caliandro R et al "NA57 Proposal", 1996 CERN/SPSLC 96-40 SPSLC/P300
- [4] Armenise N et al "WA97 Proposal" 1991 CERN/SPSLC 91-29 SPSLC/P263
- [5] Manzari V et al 1999 J. Phys. G: Nucl. Phys. 25 473
   Manzari V et al 1999 Nucl. Phys. A 661 716c
   Virgili T et al 2001 Nucl. Phys. A 681 165c
- [6] Alexeev G et al 1995 Nucl. Phys. A 590 139c
   Andersen E et al 1998 Nucl. Phys. A 630 582c
   Elia D et al 1999 Nucl. Phys. A 661 470c
- Heijne E H M et al 1994 Nucl. Instrum. Methods A 349 138
   Antinori F et al 1995 Nucl. Instrum. Methods A 360 91
   Middlekamp P et al 1996 Nucl. Instrum. Methods A 377 532
- [8] Campbell M et al 1994 Nucl. Instrum. Methods A 342 52
- [9] Heijne E H M et al 1996 Nucl. Instrum. Methods A 383 55
- [10] Bovet C et al 1982 CERN Yellow Report CERN 82-13
- [11] Abatzis S et al 1995 Nucl. Phys. A 590 317c
   Abatzis S et al 1997 Phys. Lett. B 400 239
   Sandor L et al 1999 Nucl. Phys. B (Proc. Suppl.) 71 270
- [12] Bruno G E 2002 *Ph.D. Thesis* "Studio della produzione di particelle strane e della dinamica di espansione in collisioni nucleari ultra-relativistiche all'SPS" University of Bari (*Preprint* nuclear/0402014)
- ex/0402014)
  [13] Norman P I 1999 *Ph.D. Thesis* "Hyperon production in Lead-Lead and Proton-Beryllium Interactions" University of Birmingham
  - http://www.ep.ph.bham.ac.uk/publications/thesis/pin\_thesis.ps.gz
    Thompson M 1999 *Ph.D. Thesis* "Hyperon Production in Proton-Beryllium Interactions at the WA97 CERN Experiment" University of Birmingham http://www.ep.ph.bham.ac.uk/publications/thesis/mt\_thesis.ps.gz
- [14] Caliandro R 2000 Ph.D. Thesis "Produzione di particelle strane in interazioni piombo-piombo e protone-piombo a 160 GeV/c per nucleone" University of Bari (Preprint nucl-ex/0509029)
- [15] Podolanski J and Armenteros R 1954 Phil. Mag. 45 13

- [16] Abatzis S et al 1990 Phys. Lett. B **244** 130
- [17] Eidelman S et al 2004 Review of Particle Properties Phys. Lett. B 592 1
- [18] Antinori F et al 2004 J. Phys. G: Nucl. Part. Phys. 30 823
- [19] GEANT, CERN Program Library Long Writeup W5013
- [20] Fanebust K et al 2002 J. Phys. G: Nucl. Part. Phys. 28 1607
- [21] Glauber R J 1959 Lectures in Theoretical Physics edited by Brittin W E and Dunham L G Interscience New York 1 315.
- [22] Białas A, Bleszyński M and Czyż W 1976 Nucl. Phys. B 111 461
- [23] Carrer N et al 2001 J. Phys. G: Nucl. Part. Phys. 27 391
- [24] Antinori F et al 2005 J. Phys. G: Nucl. Part. Phys. 31 321
- [25] Bearden I G 1997 Phys. Rev. Lett. **78** 2080
- [26] Fini R A et al 2001 Nucl. Phys. A 681 141c
- [27] Antinori F et al 2005 J. Phys. G: Nucl. Part. Phys. 31 1345
- [28] Andersen E et al 1999 Phys. Lett. B **449** 401
- [29] Antinori F 2004 J. Phys. G: Nucl. Phys. **30** s725
- [30] Antinori F et al 1999 Nucl. Phys. A **661** 130c