## EUROPEAN ORGANISATION FOR NUCLEAR RESEARCH (CERN)





September 7, 2019

# Measurements of production and inelastic cross sections for p + C, p + Be, and p + Al at 60 GeV/cand p + C and p + Be at 120 GeV/c

The NA61/SHINE Collaboration

© 2019 CERN for the benefit of the NA61/SHINE Collaboration. Reproduction of this article or parts of it is allowed as specified in the CC-BY-4.0 license.

## <sup>1</sup> The NA61/SHINE Collaboration

A. Aduszkiewicz<sup>15</sup>, E.V. Andronov<sup>21</sup>, T. Antićić<sup>3</sup>, V. Babkin<sup>19</sup>, M. Baszczyk<sup>13</sup>, S. Bhosale<sup>10</sup>, A. Blondel<sup>23</sup>, M. Bogomilov<sup>2</sup>, A. Brandin<sup>20</sup>, A. Bravar<sup>23</sup>, W. Bryliński<sup>17</sup>, J. Brzychczyk<sup>12</sup>, M. Buryakov<sup>19</sup>, O. Busygina<sup>18</sup>, 3 A. Bzdak<sup>13</sup>, H. Cherif<sup>6</sup>, M. Ćirković<sup>22</sup>, M. Csanad<sup>7</sup>, J. Cybowska<sup>17</sup>, T. Czopowicz<sup>17</sup>, A. Damyanova<sup>23</sup>, N. Davis<sup>10</sup>, M. Deliyergiyev<sup>9</sup>, M. Deveaux<sup>6</sup>, A. Dmitriev<sup>19</sup>, W. Dominik<sup>15</sup>, P. Dorosz<sup>13</sup>, J. Dumarchez<sup>4</sup>, R. Engel<sup>5</sup>, G.A. Feofilov<sup>21</sup>, L. Fields<sup>24</sup>, Z. Fodor<sup>7,16</sup>, A. Garibov<sup>1</sup>, M. Gaździcki<sup>6,9</sup>, O. Golosov<sup>20</sup>, M. Golubeva<sup>18</sup>, K. Grebieszkow<sup>17</sup>, F. Guber<sup>18</sup>, A. Haesler<sup>23</sup>, S.N. Igolkin<sup>21</sup>, S. Ilieva<sup>2</sup>, A. Ivashkin<sup>18</sup> S.R. Johnson<sup>26</sup>, K. Kadija<sup>3</sup>, E. Kaptur<sup>14</sup>, N. Kargin<sup>20</sup>, E. Kashirin<sup>20</sup>, M. Kiełbowicz<sup>10</sup>, V.A. Kireyeu<sup>19</sup> V. Klochkov<sup>6</sup>, V.I. Kolesnikov<sup>19</sup>, D. Kolev<sup>2</sup>, A. Korzenev<sup>23</sup>, V.N. Kovalenko<sup>21</sup>, K. Kowalik<sup>11</sup>, S. Kowalski<sup>14</sup> M. Koziel<sup>6</sup>, A. Krasnoperov<sup>19</sup>, W. Kucewicz<sup>13</sup>, M. Kuich<sup>15</sup>, A. Kurepin<sup>18</sup>, D. Larsen<sup>12</sup>, A. László<sup>7</sup>, 10 T.V. Lazareva<sup>21</sup>, M. Lewicki<sup>16</sup>, K. Łojek<sup>12</sup>, B. Łysakowski<sup>14</sup>, V.V. Lyubushkin<sup>19</sup>, M. Maćkowiak-11 Pawłowska<sup>17</sup>, Z. Majka<sup>12</sup>, B. Maksiak<sup>11</sup>, A.I. Malakhov<sup>19</sup>, A. Marchionni<sup>24</sup>, A. Marcinek<sup>10</sup>, A.D. Marino<sup>26</sup> 12 K. Marton<sup>7</sup>, H.-J. Mathes<sup>5</sup>, T. Matulewicz<sup>15</sup>, V. Matveev<sup>19</sup>, G.L. Melkumov<sup>19</sup>, A.O. Merzlaya<sup>12</sup> 13 B. Messerly<sup>27</sup>, Ł. Mik<sup>13</sup>, G.B. Mills<sup>25</sup>, S. Morozov<sup>18,20</sup>, S. Mrówczyński<sup>9</sup>, Y. Nagai<sup>26</sup>, M. Naskręt<sup>16</sup>, 14 V. Ozvenchuk<sup>10</sup>, V. Paolone<sup>27</sup>, M. Pavin<sup>4,3</sup>, O. Petukhov<sup>18</sup>, R. Płaneta<sup>12</sup>, P. Podlaski<sup>15</sup>, B.A. Popov<sup>19,4</sup>, 15 B. Porfy<sup>7</sup>, M. Posiadała-Zezula<sup>15</sup>, D.S. Prokhorova<sup>21</sup>, D. Pszczel<sup>11</sup>, S. Puławski<sup>14</sup>, J. Puzović<sup>22</sup> 16 M. Ravonel<sup>23</sup>, R. Renfordt<sup>6</sup>, E. Richter-Wąs<sup>12</sup>, D. Röhrich<sup>8</sup>, E. Rondio<sup>11</sup>, M. Roth<sup>5</sup>, B.T. Rumberger<sup>26</sup>, 17 M. Rumyantsev<sup>19</sup>, A. Rustamov<sup>1,6</sup>, M. Rybczynski<sup>9</sup>, A. Rybicki<sup>10</sup>, A. Sadovsky<sup>18</sup>, K. Schmidt<sup>14</sup>, 18 I. Selyuzhenkov<sup>20</sup>, A. Yu. Seryakov<sup>21</sup>, P. Seyboth<sup>9</sup>, M. Słodkowski<sup>17</sup>, A. Snoch<sup>6</sup>, P. Staszel<sup>12</sup>, G. Stefanek<sup>9</sup> 19 J. Stepaniak<sup>11</sup>, M. Strikhanov<sup>20</sup>, H. Ströbele<sup>6</sup>, T. Šuša<sup>3</sup>, A. Taranenko<sup>20</sup>, A. Tefelska<sup>17</sup>, D. Tefelski<sup>17</sup>, 20 V. Tereshchenko<sup>19</sup>, A. Toia<sup>6</sup>, R. Tsenov<sup>2</sup>, L. Turko<sup>16</sup>, R. Ulrich<sup>5</sup>, M. Unger<sup>5</sup>, F.F. Valiev<sup>21</sup>, D. Ve-21 berič<sup>5</sup>, V.V. Vechernin<sup>21</sup>, A. Wickremasinghe<sup>27</sup>, Z. Włodarczyk<sup>9</sup>, A. Wojtaszek-Szwarc<sup>9</sup>, K. Wójcik<sup>14</sup>, 22 O. Wyszyński<sup>12</sup>, L. Zambelli<sup>4</sup>, E.D. Zimmerman<sup>26</sup>, and R. Zwaska<sup>24</sup> 23 <sup>1</sup> National Nuclear Research Center, Baku, Azerbaijan 24 <sup>2</sup> Faculty of Physics, University of Sofia, Sofia, Bulgaria 25

- <sup>26</sup> <sup>3</sup> Ruđer Bošković Institute, Zagreb, Croatia
- <sup>27</sup> <sup>4</sup> LPNHE, University of Paris VI and VII, Paris, France
- <sup>28</sup> <sup>5</sup> Karlsruhe Institute of Technology, Karlsruhe, Germany
- <sup>29</sup> <sup>6</sup> University of Frankfurt, Frankfurt, Germany
- <sup>30</sup> <sup>7</sup> Wigner Research Centre for Physics of the Hungarian Academy of Sciences, Budapest, Hungary
- <sup>31</sup> <sup>8</sup> University of Bergen, Bergen, Norway
- <sup>32</sup> <sup>9</sup> Jan Kochanowski University in Kielce, Poland
- <sup>33</sup> <sup>10</sup> Institute of Nuclear Physics, Polish Academy of Sciences, Cracow, Poland
- <sup>34</sup> <sup>11</sup> National Centre for Nuclear Research, Warsaw, Poland
- <sup>12</sup> Jagiellonian University, Cracow, Poland
- <sup>36</sup> <sup>13</sup> AGH University of Science and Technology, Cracow, Poland
- <sup>37</sup> <sup>14</sup> University of Silesia, Katowice, Poland
- <sup>15</sup> University of Warsaw, Warsaw, Poland
- <sup>39</sup> <sup>16</sup> University of Wrocław, Wrocław, Poland
- <sup>40</sup> <sup>17</sup> Warsaw University of Technology, Warsaw, Poland
- <sup>41</sup> <sup>18</sup> Institute for Nuclear Research, Moscow, Russia
- <sup>42</sup> <sup>19</sup> Joint Institute for Nuclear Research, Dubna, Russia
- <sup>43</sup> <sup>20</sup> National Research Nuclear University (Moscow Engineering Physics Institute), Moscow, Russia
- <sup>44</sup> <sup>21</sup> St. Petersburg State University, St. Petersburg, Russia
- <sup>45</sup> <sup>22</sup> University of Belgrade, Belgrade, Serbia

- <sup>23</sup> University of Geneva, Geneva, Switzerland
- <sup>24</sup> Fermilab, Batavia, USA
   <sup>25</sup> Los Alamos National Laboratory, Los Alamos, USA
- <sup>26</sup> University of Colorado, Boulder, USA
   <sup>27</sup> University of Pittsburgh, Pittsburgh, USA

52 This paper presents measurements of production cross sections and inelastic cross sections for the following

<sup>53</sup> reactions: 60 GeV/c protons with C, Be, Al targets and 120 GeV/c protons with C and Be targets. The

<sup>54</sup> analysis was performed using the NA61/SHINE spectrometer at the CERN SPS. First measurements

ss were obtained using protons at 120 GeV/c, while the results for protons at 60 GeV/c were compared with

56 previously published measurements. These interaction cross section measurements are critical inputs for

<sup>57</sup> neutrino flux prediction in current and future accelerator-based long-baseline neutrino experiments.

## 58 1 Introduction

Long-baseline neutrino beams are typically initiated by high-energy protons that strike a long target, 59 yielding hadrons that can decay to neutrinos or can reinteract in the target (carbon and beryllium being 60 the most frequently used materials) or in the aluminum focussing horns, potentially producing additional 61 neutrino-yielding hadrons. The NA61/SPS Heavy Ion and Neutrino Experiment (NA61/SHINE) [1], which 62 is a fixed-target experiment at the CERN Super Proton Synchrotron (SPS), has already been very successful 63 at measuring the yields of secondary hadrons generated by protons at 31 GeV/c on carbon targets [2, 3, 4] 64 for the T2K long-baseline neutrino oscillation experiment [5]. NA61/SHINE has recently completed 65 data collection at higher energies to benefit other accelerator-based long-baseline neutrino experiments, 66 particularly experiments that use the NuMI beamline or the future LBNF beamline at Fermilab. NuMI is 67 initiated by 120 GeV/c protons on a carbon target, while LBNF will use 60-120 GeV/c protons on a carbon 68 target. 69

<sup>70</sup> NA61/SHINE has already measured integrated cross sections of pions and kaons to constrain predictions

of the neutrino flux coming from reinteractions of pions and kaons [6]. This paper presents measurements

<sup>72</sup> of proton integrated cross sections to further improve neutrino flux predictions coming from the primary

<sup>73</sup> interactions in the neutrino beam targets or reinteractions of protons in the target and aluminum horns.

<sup>74</sup> During the 2016 data collection, NA61/SHINE recorded interactions of protons on thin carbon, beryllium,

and aluminum targets using beam momenta of 60 GeV/c and 120 GeV/c. Interactions were recorded with

<sup>76</sup> all three targets at 60 GeV/c, while interactions on thin carbon and beryllium targets were recorded at <sup>77</sup> 120 GeV/c.

The methodology to measure the inelastic cross section  $\sigma_{\text{inel}}$  and the production cross section  $\sigma_{\text{prod}}$  follows

<sup>79</sup> the same approach as the previous NA61/SHINE measurements [6]. The inelastic process is defined as

<sup>80</sup> the sum of all strong-interaction processes that result in the disintegration of the target nucleus (including

quasi-elastic interactions). This is equivalent to the total cross section minus the coherent elastic cross

section. The production process is defined as those in which new hadrons are produced. Using the coherent

elastic cross section,  $\sigma_{\rm el}$ , and the quasi-elastic cross section,  $\sigma_{\rm qe}$ , one can define  $\sigma_{\rm inel}$  and  $\sigma_{\rm prod}$  as:

$$\sigma_{\rm inel} = \sigma_{\rm total} - \sigma_{\rm el},\tag{1}$$

$$\sigma_{\rm prod} = \sigma_{\rm inel} - \sigma_{\rm qe}.\tag{2}$$

<sup>84</sup> It is worth noting that not all measurements and experiments use the same terminology for these processes.

For instance, the MINER $\nu$ A experiment [7] on the NuMI beamline uses the term "absorption" cross section

<sup>86</sup> for  $\sigma_{\text{inel}}$ , while previous measurements sometimes refer to either  $\sigma_{\text{prod}}$  or  $\sigma_{\text{inel}}$  with the term "absorption"

 $_{87}$  cross section (for example, Carroll et al. [8] used  $\sigma_{\rm prod}$  as the "absorption" cross section, while Denisov et

al. [9] used  $\sigma_{\rm inel}$  as the "absorption" cross section).

<sup>89</sup> This paper is organized as follows: Section 2 describes the experimental setup. Section 3 describes the event

<sup>90</sup> selection. Section 4 describes the procedure for measuring integrated cross sections. Section 5 describes

<sup>91</sup> the corrections to the raw trigger probability. Section 6 discusses systematic uncertainties. The final results

<sup>92</sup> and discussion are presented in Sections 7.

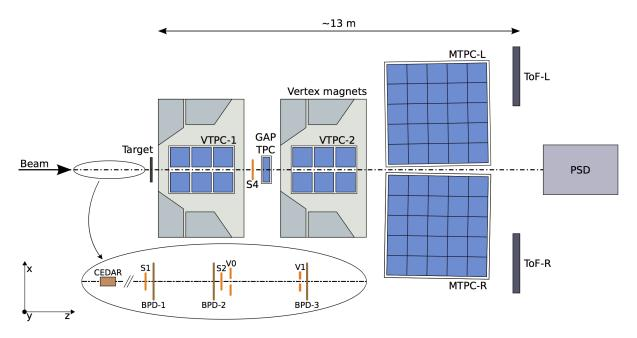


Figure 1: The schematic top-view layout of the NA61/SHINE experiment in the configuration used during the 2016 data-taking.

## <sup>93</sup> 2 Experimental Setup

NA61/SHINE receives a secondary hadron beam from the 400 GeV/c SPS proton beam. Upstream of the

NA61/SHINE detector, a magnet system is used to select the desired beam momentum between 13 GeV/cand 350 GeV/c.

The NA61/SHINE detector [1] is shown in Figure 1. It comprises two superconducting magnets, five 97 Time Projection Chambers (TPCs), a Time of Flight (ToF) system, and a forward hadron calorimeter 98 (the Projectile Spectator Detector, PSD). Two of the TPCs, Vertex TPC 1 (VTPC-1), and Vertex TPC 2 99 (VTPC-2), are contained within superconducting magnets, capable of generating a combined maximum 100 bending power of 9 T·m. The most critical systems for integrated cross section measurements are the trigger 101 system and the Beam Position Detectors (BPDs). The trigger system uses two scintillator counters (S1 and 102 S2) to trigger on beam particles and two annular scintillation counters (V0 and V1) to veto divergent beam 103 particles upstream of the target. The 1 cm radius S4 scintillator sits downstream of the target and is used to 104 determine whether or not an interaction has occurred. A Cherenkov Differential Counter with Achromatic 105 Ring Focus (CEDAR) [10, 11] selects beam particles of the desired species. For the 2016 data at 60 GeV/c 106

 $(120 \,\text{GeV}/c)$ , the beam was composed of approximately 22% (40%) protons.

Beam particles are selected by defining the beam trigger  $(T_{\text{beam}})$  as the coincidence of  $S1 \wedge S2 \wedge \overline{V0} \wedge$ 

<sup>109</sup>  $\overline{V1} \wedge CEDAR$ . The interaction trigger ( $T_{int}$ ) is defined by the coincidence of  $T_{beam} \wedge \overline{S4}$  to select beam <sup>110</sup> particles which have interacted with the target. A correction factor for interactions that result in an S4 hit

will be discussed in detail in Section 5.1. Three BPDs, which are proportional wire chambers, are located

<sup>112</sup> 30.39 m, 9.09 m, and 0.89 m upstream of the target and determine the trajectory of the incident beam

particle to an accuracy of approximately  $100 \,\mu\text{m}$ .

The interactions of proton beams were measured on thin carbon, beryllium, and aluminum targets. Two

types of carbon targets were used: one composed of graphite of a density of  $\rho = 1.84$  g/cm<sup>3</sup> with dimensions

of 25 mm (W) x 25 mm (H) x 20 mm (L) for 60 GeV/c proton beam, corresponding to roughly 4.2% of

<sup>117</sup> a proton-nuclear interaction length, and one composed of graphite of a density of  $\rho = 1.80$  g/cm<sup>3</sup> with

dimensions of 25 mm (W) x 25 mm (H) x 14.8 mm (L) for 120 GeV/c proton beam, corresponding to roughly

<sup>119</sup> 3.1% of a proton-nuclear interaction length. The beryllium target has a density of  $\rho = 1.85$  g/cm<sup>3</sup> with

dimensions of 25 mm (W) x 25 mm (H) x 14.9 mm (L), corresponding to roughly 3.5% of a proton-nuclear

interaction length. The aluminum target has a density of  $\rho = 2.70 \text{ g/cm}^3$  with dimensions of 25 mm (W) x

<sup>122</sup> 25 mm (H) x 14.8 mm (L), corresponding to roughly 3.6% of a proton-nuclear interaction length.

## <sup>123</sup> 3 Event Selection

Several cuts were applied to events to ensure the purity of the samples and to control the systematic effects caused by beam divergence. First, the so-called WFA (Wave Form Analyzer) cut was used. The WFA determines the timing of beam particles that pass through the S1 scintillator. If another beam particle passes through the beam line close in time, it could cause a false trigger in the S4. In order to mitigate this effect, a conservative cut of  $\pm 2 \ \mu s$  was applied, ensuring that only one particle is allowed to pass through the S1 in a 4  $\mu s$  time window.

Beam trajectory measurements are especially important for estimating the effects of beam divergence. 130 To understand these effects, tracks are fitted to the reconstructed BPD clusters, and these tracks are 131 extrapolated to the S4 location. The so-called "Good BPD" cut requires that the event includes a cluster in 132 the most-downstream BPD and that a track was successfully fit to the BPDs. Figure 2 shows examples of 133 the resulting BPD extrapolation to the S4. As seen in the left plot of Figure 2, a halo of beam particles can 134 miss the S4, mimicking the interaction trigger. To avoid such an effect and also to minimize the effect of 135 the S4 size and position uncertainties, which will be discussed in Section 6, a radial cut of 0.75 cm was 136 applied to the tracks extrapolated from the BPDs, as indicated in Figure 2. After the p + C 60 GeV/c data 137 collection, the S4 position was realigned for other measurements which can also be seen in Figure 2. 138

About two third of data was collected with target inserted and one third of data was collected with target removed. The number of events remaining after the described selection cuts for target inserted and removed

are shown in Tables 1 - 3 for C, Be and Al, respectively.

p + C	600	GeV/c	$120 \mathrm{GeV}/c$		
Target	Inserted	Removed	Inserted	Removed	
Total	254k	116k	393k	217k	
WFA	224k	102k	358k	196k	
Good BPD	215k	98k	257k	140k	
Radial cut	210k	95k	214k	117k	

Table 1: Number of selected events for p + C at 60 and 120 GeV/c.

## <sup>142</sup> 4 Interaction Trigger Cross Sections

The probability of a beam particle interaction inside a thin target is proportional to the thickness, L, and the

number density of the target nuclei, n, in the thin target approximation. Thus, the interaction probability,

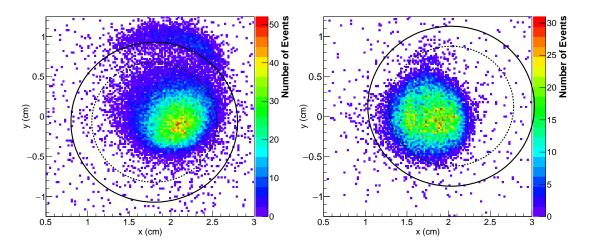


Figure 2: Positions of BPD tracks extrapolated to the S4 plane in Target Removed data runs from the p + C at 60 GeV/c (left) and p + Be at 120 GeV/c (right). The measured S4 position is shown as a black circle and the BPD radius cut is shown as a dotted black circle. Events are taken by the interaction trigger defined as  $T_{\text{int}}$  in Section 2.

p + Be	600	GeV/c	120GeV/c		
Target	Inserted Removed		Inserted	Removed	
Total	132k	64k	187k	112k	
WFA	119k	58k	173k	103k	
Good BPD	67k	33k	108k	64k	
Radial cut	65k	31k	104k	62k	

Table 2: Number of selected events for p + Be at 60 and 120 GeV/c.

p + Al	$60 \mathrm{GeV}/c$				
Target	Inserted	Removed			
Total	208k	105k			
WFA	188k	94k			
Good BPD	117k	58k			
Radial cut	113k	57k			

Table 3: Number of selected events for p + A1 at 60 GeV/c.

<sup>145</sup> *P*, can be defined in terms of the interaction cross section,  $\sigma$ :

$$P_{int} = \frac{\text{Number of events}}{\text{Number of beam particles}} = n \cdot L \cdot \sigma.$$
(3)

The counts of beam and interaction triggers as described in Section 2 can be used to estimate the trigger probability as follows:

$$P_{\rm Tint} = \frac{N(T_{\rm beam} \wedge T_{\rm int})}{N(T_{\rm beam})},\tag{4}$$

where  $N(T_{beam})$  is the number of beam events passing the event selection cuts and  $N(T_{beam} \wedge T_{int})$  is the number of selected beam events that also have an interaction trigger. In order to correct for events in which the beam particle interacts outside of the target, such as interactions on beamline materials or air, data were also recorded with the target removed from the beam. Table 4 summarizes the total trigger probabilities for both the Target Inserted (I) and Removed (R) data.

Taking into account the trigger probabilities with the target inserted and removed,  $P_{\text{Tint}}^{\text{I}}$  and  $P_{\text{Tint}}^{\text{R}}$ , the interaction probability  $P_{\text{int}}$  can be obtained as:

$$P_{\rm int} = \frac{P_{\rm Tint}^{\rm I} - P_{\rm Tint}^{\rm R}}{1 - P_{\rm Tint}^{\rm R}}.$$
(5)

Using Equations 3 - 5, the trigger cross section,  $\sigma_{\rm trig}$ , can be written as:

$$\sigma_{\rm trig} = -\frac{m_A}{\rho L N_A} \ln(1 - P_{\rm int}),\tag{6}$$

where  $N_A$ ,  $\rho$ , and  $m_A$  are Avogadro's number, the material density, and the atomic mass. The detailed calculation is described in Ref. [6].

Interaction	$p\left(\mathrm{GeV}/c\right)$	$P_{\mathrm{Tint}}^{\mathrm{I}}$	$P_{\mathrm{Tint}}^{\mathrm{R}}$
p + C	60	$0.0516 \pm 0.0005$	$0.0047 \pm 0.0002$
p + Be	60	$0.0414 \pm 0.0008$	$0.0031 \pm 0.0003$
p + Al	60	$0.0431 \pm 0.0006$	$0.0034 \pm 0.0002$
p + C	120	$0.0320 \pm 0.0004$	$0.0024 \pm 0.0001$
p + Be	120	$0.0362 \pm 0.0006$	$0.0022 \pm 0.0002$

Table 4: Trigger probabilities in data. For each configuration, the observed probabilities for Target Inserted and Target Removed data are given.

### <sup>158</sup> 5 Correction Factors

#### <sup>159</sup> 5.1 S4 trigger correction factors

The trigger cross section comprises interactions where the resulting particles miss the S4 scintillator counter. But even when there has been an interaction in the target, there is a possibility that a forward-going particle will strike the S4 counter. Moreover, not all elastically scattered beam particles strike the S4. Corrections must be applied to account for these effects. From Equations 1 and 2, the trigger cross section can be related to the production and inelastic cross sections with correction factors:

$$\sigma_{\rm prod} = \frac{1}{f_{\rm prod}} (\sigma_{\rm trig} - \sigma_{\rm qe} \cdot f_{\rm qe} - \sigma_{\rm el} \cdot f_{\rm el}), \tag{7}$$

165 and

$$\sigma_{\rm inel} = \frac{1}{f_{\rm inel}} (\sigma_{\rm trig} - \sigma_{\rm el} \cdot f_{\rm el}). \tag{8}$$

Here,  $f_{\rm prod}$ ,  $f_{\rm qe}$ , and  $f_{\rm el}$  are the fractions of production, quasi-elastic, and elastic events that miss the S4 counter. These correction factors, as well as  $\sigma_{\rm qe}$  and  $\sigma_{\rm el}$ , are estimated from Monte Carlo simulations

168 (MC).

<sup>169</sup> GEANT4 version 10.4.p03 [12, 13, 14] was used to estimate the MC correction factors. The QBBC physics

list was used to estimate correction factors relating to elastic events, while the FTFP\_BERT physics list was

used to estimate correction factors for other events. The resulting MC correction factors are summarized in

172 Table 5 (nominal).

Interaction	p		MC Correction Factors (nominal)						MC C	orrection Facto	ors (system	atic)	
	(GeV/c)	$\sigma_{\rm el}~({\rm mb})$	$f_{el}$	$\sigma_{\rm qe}$ (mb)	$f_{qe}$	$f_{\rm prod}$	$f_{\rm inel}$	$\sigma_{\rm el}~({\rm mb})$	$f_{\rm el}$	$\sigma_{\rm qe}$ (mb)	$f_{qe}$	$f_{prod}$	$f_{\text{inel}}$
p + C	60	66.6	0.308	25.4	0.788	0.973	0.954	73.9	0.308	24.0	0.850	0.976	0.964
p + Be	60	47.7	0.319	22.4	0.782	0.972	0.951	54.5	0.318	21.0	0.879	0.978	0.968
p + Al	60	126.2	0.231	34.9	0.786	0.974	0.958	137.2	0.231	33.1	0.801	0.975	0.962
p + C	120	65.1	0.085	23.3	0.425	0.926	0.877	70.1	0.085	22.3	0.740	0.948	0.929
p + Be	120	48.9	0.072	21.2	0.409	0.925	0.871	52.8	0.071	20.1	0.804	0.957	0.942

Table 5: Correction factors to the nominal MC simulation for the elastic process, obtained with QBBC, and for other processes, obtained with FTFP\_BERT. The right hand side shows the same correction factors for a sample used to assess systematic uncertainties; these factors were obtained using FTFP\_BERT for the elastic process and FTF\_BIC for other processes. Model uncertainty treatment is further discussed in Section 6.3.

#### 173 5.2 Beam purity

Kaons are the most probable source of contamination for proton beams. In the case of proton beams

at 60 GeV/c and 120 GeV/c, the CEDAR detector has enough power to discriminate protons from other

charged particles. The upper limit on kaon contamination was found to be smaller than 0.1% for the

177 120 GeV/c beam from pressure scans taken of the CEDAR detector and even lower for the 60 GeV/c beam.

<sup>178</sup> It was concluded that the beam purity has a negligible impact on integrated cross section measurements

and no correction factor was applied.

## <sup>180</sup> 6 Systematic Uncertainties

#### 181 6.1 Target density

The uncertainty on the target density affects the calculation of the trigger cross section as shown in Equation 6. The density uncertainty for each target was estimated by calculating the standard deviation of the target densities determined from measurements of the mass and dimensions of the machined target samples. (There were several machined samples fabricated for each target type.) This evaluation led to a 0.69% uncertainty on the density of carbon, 0.19% uncertainty on the density of beryllium, and a 0.29% uncertainty on the density of aluminum, respectively.

#### <sup>188</sup> 6.2 S4 size and position

Another systematic uncertainty comes from the size and position of the S4 scintillator. The diameter of the S4 has previously been found to have an uncertainty of  $\pm 0.40$  mm. The S4 position has been determined using BPD tracks extrapolated to the S4 location. A conservative S4 position uncertainty of  $\pm 1.0$  mm in X and Y coordinates is assigned. In order to propagate these uncertainties to  $\sigma_{\text{inel}}$  and  $\sigma_{\text{prod}}$ , two additional MC simulation samples with the S4 diameter modified and four additional MC simulation samples with the S4 position chifted wave generated

<sup>194</sup> S4 position shifted were generated.

#### 6.3 Model uncertainties 195

Physics model uncertainties on the S4 trigger correction factors were estimated for elastic and other processes 196 separately. GEANT4 version 10.4.p03 has two models for the elastic process: Barashenkov-Glauber-Gribov 197 and Chips. The former is available with the OBBC physics list, is used for the nominal correction, and is the 198 recommended model by GEANT4. The latter is available with other physics lists including FTFP\_BERT. In 199 order to estimate the model uncertainties associated with the elastic process, the S4 correction factors  $f_{el}$  and 200  $\sigma_{\rm el}$  were recalculated with FTFP\_BERT physics list and are shown in Table 5 (systematic). Additionally, 201 validity of the model uncertainties on  $\sigma_{el}$  for p + C at 60 and 120 GeV/c have been evaluated with former 202  $\sigma_{\rm el}$  measurements by Bellettini et al. at 21.5 GeV/c [15] and Schiz et al. at 70 GeV/c [16] and found to be 203 consistent within uncertainty. 204

The S4 correction factors  $f_{\text{prod}}$ ,  $f_{\text{inel}}$ , and  $f_{\text{qe}}$  as well as  $\sigma_{\text{qe}}$  were estimated using the FTFP\_BERT physics 205 list. In order to estimate the model uncertainties associated with these correction factors, the correction 206 factors were recalculated with three additional physics lists: QBBC, QGSP\_BERT and FTF\_BIC. Using 207 these additional correction factors, the model dependence of the integrated cross section measurements was 208 studied. As an example, obtained correction factors with FTF\_BIC are shown in Table 5 (systematic). 209

All systematic uncertainties discussed in this Section are summarized in Tables 6 and 7 for production and 210 inelastic cross section measurements. 211

	Systematic uncertainties for $\sigma_{\rm prod}$ (mb)										
	p			Total Syst.	Elastic	Other	Total Model				
Interaction	(GeV/c)	Density	S4	Uncer.	Model	Model	Uncer.				
p + C	60	$\pm 1.9$	$\pm^{1.8}_{2.2}$	$\pm^{2.6}_{2.9}$	$\pm^{0.0}_{2.2}$	$\pm^{0.2}_{4.3}$	$\pm^{0.2}_{4.8}$				
p + Be	60	$\pm 0.4$	$\pm^{1.0}_{1.4}$	$\pm^{1.1}_{1.5}$	$\pm^{0.0}_{2.2}$	$\pm^{0.0}_{4.7}$	$\pm^{0.0}_{5.2}$				
p + Al	60	$\pm 1.4$	$\pm^{2.6}_{4.9}$	$\pm^{3.0}_{5.1}$	$\pm^{0.0}_{2.6}$	$\pm^{0.2}_{8.0}$	$\pm^{0.2}_{8.4}$				
p + C	120	$\pm 1.7$	$\pm^{1.9}_{3.1}$	$\pm^{2.5}_{3.5}$	$\pm^{0.0}_{0.4}$	$\pm^{0.0}_{12.2}$	$\pm^{0.0}_{12.2}$				
p + Be	120	$\pm 0.4$	$\pm^{1.7}_{1.8}$	$\pm^{1.7}_{1.8}$	$\pm^{0.0}_{0.2}$	$\pm^{0.1}_{14.3}$	$\pm^{0.1}_{14.3}$				

Table 6: Breakdown of systematic uncertainties for production cross section measurements with the NA61/SHINE data.

	Systematic uncertainties for $\sigma_{\text{inel}}$ (mb)									
	p			Total Syst.	Elastic	Other	Total Model			
Interaction	(GeV/c)	Density	S4	Uncer.	Model	Model	Uncer.			
p+C	60	$\pm 1.9$	$\pm^{1.7}_{2.2}$	$\pm^{2.5}_{2.9}$	$\pm^{0.0}_{2.3}$	$\pm^{0.0}_{4.2}$	$\pm^{0.0}_{4.8}$			
p + Be	60	$\pm 0.5$	$\pm^{1.1}_{1.3}$	$\pm^{1.2}_{1.4}$	$\pm^{0.0}_{2.2}$	$\pm^{0.0}_{3.7}$	$\pm^{0.0}_{4.3}$			
p + Al	60	$\pm 1.4$	$\pm^{2.7}_{4.9}$	$\pm^{3.0}_{5.1}$	$\pm^{0.0}_{2.6}$	$\pm^{0.0}_{6.5}$	$\pm^{0.0}_{7.0}$			
p + C	120	$\pm 1.8$	$\pm^{2.0}_{3.2}$	$\pm^{2.7}_{3.7}$	$\pm^{0.0}_{0.4}$	$\pm^{0.0}_{14.1}$	$\pm^{0.0}_{14.1}$			
p + Be	120	$\pm 0.4$	$\pm^{1.9}_{1.8}$	$\pm^{1.9}_{1.8}$	$\pm^{0.0}_{0.3}$	$\pm^{0.2}_{16.0}$	$\pm^{0.2}_{16.0}$			

Table 7: Breakdown of systematic uncertainties for inelastic cross section measurements with the NA61/SHINE data.

## <sup>212</sup> 7 Results and Discussion

Several production cross sections have been measured in this analysis. Statistical, systematic, and physics model uncertainties were estimated separately and are summarized in Table 8. For comparison, the production cross sections predicted by the GEANT4 10.4.p03 FTFP\_BERT physics list are also shown in Table 8. Production cross sections were measured to be higher than the predictions of GEANT4. The p + C and p + Al at 60 GeV/*c* measurements are compared with the results by Carroll et al. [8] as shown in Figure 3 (Left). The new NA61/SHINE results are consistent within errors with the previous measurements, and our statistical and systematic uncertainties are smaller.

Several inelastic cross sections have also been determined in this analysis. Statistical, systematic, and physics model uncertainties were estimated separately and are summarized in Table 9. For comparison, the inelastic cross sections predicted by the GEANT4 10.4.p03 FTFP\_BERT physics list are also shown in Table 9. Inelastic cross sections were measured to be higher than the predictions of GEANT4. The

measurements with 60 GeV/c protons are compared with the results by Denisov et al. [9] in Figure 3 (Right).

The measurements of p + C and p + Al at 60 GeV/c are found to be consistent within errors, while the

p + Be at 60 GeV/c inelastic cross section is found to be slightly lower by about one standard deviation.

For the proton beam at 120 GeV/*c*, large GEANT4 physics model dependencies were observed. This is due to differences between the correction factors predicted by different physics list, and in particular from

<sup>229</sup> FTF BIC, which has large differences from other physics lists. Differences in these values compared to the

nominal values in Table 5 cause large model uncertainties on non-elastic processes. One possible reason

is that the size and position of the S4 scintillator was not optimal for a 120 GeV/c beam. Furthermore,

<sup>232</sup> future direct measurements of quasi-elastic processes will help to reduce model uncertainties, since the

<sup>233</sup> measurements presented in this paper have achieved a few % level statistical and systematics uncertainties.

Interaction	<i>p</i> Production cross section (mb)							
	(GeV/c)	$\sigma_{ m prod}$	$\Delta_{\rm stat}$	$\Delta_{\rm syst}$	$\Delta_{\rm model}$	$\Delta_{\rm total}$	$\sigma_{ m prod}^{ m G4}$	
p+C	60	226.9	$\pm 3.1$	$\pm^{2.6}_{2.9}$	$\pm^{0.2}_{4.8}$	$\pm^{4.1}_{6.4}$	215.9	
p + Be	60	185.3	$\pm 4.9$	$\pm^{1.1}_{1.5}$	$\pm^{0.0}_{5.2}$	$\pm^{5.0}_{7.3}$	179.1	
p + Al	60	409.3	$\pm 7.8$	$\pm^{3.0}_{5.1}$	$\pm^{0.2}_{8.4}$	$\pm^{8.4}_{12.5}$	389.7	
$\mathbf{p} + \mathbf{C}$	120	227.1	$\pm 3.4$	$\pm^{2.5}_{3.5}$	$\pm^{0.0}_{12.2}$	$\pm^{4.2}_{13.1}$	212.8	
p + Be	120	190.8	$\pm 3.7$	$\pm^{1.7}_{1.8}$	$\pm^{0.1}_{14.3}$	$\pm^{4.1}_{14.9}$	183.1	

Table 8: Production cross section measurements with the NA61/SHINE data. The central value as well as the statistical ( $\Delta_{stat}$ ), systematic ( $\Delta_{syst}$ ), and model ( $\Delta_{model}$ ) uncertainties are shown. The total uncertainty ( $\Delta_{total}$ ) is the sum of the statistical, systematic, and model uncertainties in quadrature. For comparison, GEANT4 predictions with the FTFP\_BERT physics list ( $\sigma_{prod}^{G4}$ ) are also shown.

## 234 8 Summary

In summary, production and inelastic cross sections of protons on carbon, beryllium, and aluminum targets
 have been measured.

The production cross section with a proton beam at 120 GeV/c was measured for the first time with a

precision of about 6% (8%) for p + C (p + Be) including statistical, systematic, and model uncertainties.

Interaction	<i>p</i> Inelastic cross section (mb)							
	(GeV/c)	$\sigma_{ m inel}$	$\Delta_{\rm stat}$	$\Delta_{\rm syst}$	$\Delta_{\rm model}$	$\Delta_{\rm total}$	$\sigma_{ m inel}^{ m G4}$	
p + C	60	252.6	$\pm 3.2$	$\pm^{2.5}_{2.9}$	$\pm^{0.0}_{4.8}$	$\pm^{4.1}_{6.5}$	241.4	
p + Be	60	207.8	$\pm 5.0$	$\pm^{1.2}_{1.4}$	$\pm^{0.0}_{4.3}$	$\pm^{5.1}_{6.7}$	201.6	
p + Al	60	444.5	$\pm 7.9$	$\pm^{3.0}_{5.1}$	$\pm^{0.0}_{7.0}$	$\pm^{8.5}_{11.7}$	424.6	
p + C	120	251.3	$\pm 3.6$	$\pm^{2.7}_{3.7}$	$\pm^{0.0}_{14.1}$	$\pm^{4.5}_{15.0}$	236.2	
p + Be	120	212.5	$\pm 3.9$	$\pm^{1.9}_{1.8}$	$\pm^{0.2}_{16.0}$	$\pm^{4.3}_{16.6}$	204.3	

Table 9: Inelastic cross section measurements with the NA61/SHINE data. The central value as well as the statistical  $(\Delta_{stat})$ , systematic  $(\Delta_{syst})$ , and model  $(\Delta_{model})$  uncertainties are shown. The total uncertainty  $(\Delta_{total})$  is the sum of the statistical, systematic, and model uncertainties in quadrature. For comparison, GEANT4 predictions with the FTFP\_BERT physics list  $(\sigma_{inel}^{G4})$  are also shown.

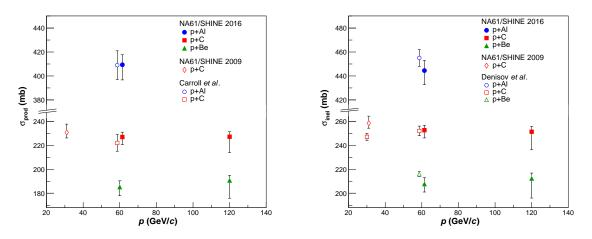


Figure 3: (Left) Summary of production cross section measurements. The results are compared to results by Carroll et al. [8]. (Right) Summary of inelastic cross section measurements. The results are compared to results by Denisov et al. [9].

At 60 GeV/c, the measured production cross sections are comparable to previous results for p + C and

 $_{240}$  p + Al, and the precision was improved to about 3%. The production cross section of p + Be at 60 GeV/c

was measured for the first time with a precision of about 4% including statistical, systematic, and model
 uncertainties.

The inelastic cross section with a proton beam at 120 GeV/c was measured for the first time with a precision of about 6% (8%) for p + C (p + Be) including statistical, systematic, and model uncertainties. For the inelastic production cross section of the proton beam at 60 GeV/c, reasonable agreement with a previous measurement was found.

<sup>247</sup> The current uncertainties on NuMI and LBNF beam predictions have to extrapolate from data at lower or

higher energy than the actual beam energy. Thus, new measurements presented in this paper will improve

<sup>249</sup> flux predictions by removing the necessity to extrapolate from different energies.

## 250 Acknowledgments

We would like to thank the CERN EP, BE and EN Departments for the strong support of NA61/SHINE. We would like to thank Alberto Ribon for his suggestions on GEANT4 model treatment.

This work was supported by the Hungarian Scientific Research Fund (grant NKFIH 123842/123959), 253 the Polish Ministry of Science and Higher Education (grants 667/N-CERN/2010/0, NN 202484339 and 254 NN 202 23 1837), the National Science Centre, Poland (grants 2011/03/N/ST2/03691, 2013/10/A/ST2/ 255 00106, 2013/11/N/ST2/03879, 2014/13/N/ST2/02565, 2014/14/E/ST2/00018, 2014/15/B/ST2/02537 and 256 2015/18/M/ST2/00125, 2015/19/N/ST2 /01689, 2016/23/B/ST2/00692, 2017/25/N/ST2/02575, 2018/30/ 257 A/ST2/00226), the Russian Science Foundation, grant 16-12-10176, the Russian Academy of Science 258 and the Russian Foundation for Basic Research (grants 08-02-00018, 09-02-00664 and 12-02-91503-259 CERN), the Ministry of Science and Education of the Russian Federation, grant No. 3.3380.2017/4.6, 260 the National Research Nuclear University MEPhI in the framework of the Russian Academic Excellence 261 Project (contract No. 02.a03.21.0005, 27.08.2013), the Ministry of Education, Culture, Sports, Science and 262 Technology, Japan, Grant-in-Aid for Scientific Research (grants 18071005, 19034011, 19740162, 20740160 263 and 20039012), the German Research Foundation (grant GA 1480/2-2), the Bulgarian Nuclear Regulatory 264 Agency and the Joint Institute for Nuclear Research, Dubna (bilateral contract No. 4799-1-18/20), Bulgarian 265 National Science Fund (grant DN08/11), Ministry of Education and Science of the Republic of Serbia (grant 266 OI171002), Swiss Nationalfonds Foundation (grant 200020117913/1), ETH Research Grant TH-0107-3 267 and the U.S. Department of Energy. 268

- 269 References
- [1] N. Abgrall et al., [NA61/SHINE Collab.] JINST 9 (2014) P06005, arXiv:1401.4699 [physics.ins-det].
- [2] N. Abgrall et al., [NA61/SHINE Collab.] Eur. Phys. J. C76 no. 2, (2016) 84, arXiv:1510.02703
   [hep-ex].
- [3] N. Abgrall et al., [NA61/SHINE Collab.] Eur. Phys. J. C76 no. 11, (2016) 617, arXiv:1603.06774
   [hep-ex].
- [4] N. Abgrall et al., [NA61/SHINE Collab.] Eur. Phys. J. C79 no. 2, (2019) 100, arXiv:1808.04927
   [hep-ex].
- [5] K. Abe et al., [T2K Collab.] Nucl.Instrum.Meth. A659 (2011) 106–135.
- [6] A. Aduszkiewicz et al., [NA61/SHINE Collab.] Phys. Rev. D98 no. 5, (2018) 052001,
   arXiv:1805.04546 [hep-ex].
- [7] L. Aliaga et al., [MINERvA Collab.] Nucl. Instrum. Meth. A743 (2014) 130–159, arXiv:1305.5199
   [physics.ins-det].
- <sup>282</sup> [8] A. Carroll et al. Phys. Lett. B80 (1979) 319.
- [9] S. P. Denisov, S. V. Donskov, Yu. P. Gorin, R. N. Krasnokutsky, A. I. Petrukhin, Yu. D. Prokoshkin,
   and D. A. Stoyanova Nucl. Phys. B61 (1973) 62–76.
- <sup>285</sup> [10] C. Bovet, S. Milner, and A. Placci IEEE Trans. Nucl. Sci. 25 (1978) 572–576.

- [11] C. Bovet, R. Maleyran, L. Piemontese, A. Placci, and M. Placidi CERN-82-13,
- 287 CERN-YELLOW-82-13 (1982).
- <sup>288</sup> [12] S. Agostinelli et al., [GEANT4 Collab.] Nucl. Instrum. Meth. A506 (2003) 250–303.
- 289 [13] J. Allison et al. IEEE Trans. Nucl. Sci. 53 (2006) 270.
- <sup>290</sup> [14] J. Allison et al. Nucl. Instrum. Meth. A835 (2016) 186–225.
- [15] G. Bellettini, G. Cocconi, A. N. Diddens, E. Lillethun, G. Matthiae, J. P. Scanlon, and A. M.
- <sup>292</sup> Wetherell Nucl. Phys. 79 (1966) 609–624.
- <sup>293</sup> [16] A. Schiz et al. Phys. Rev. D21 (1980) 3010.