

Contents lists available at SciVerse ScienceDirect

Physics Letters B

www.elsevier.com/locate/physletb



Measurement of the time-dependent *CP* asymmetry in $B^0 \to J/\psi K_S^0$ decays

LHCb Collaboration

ARTICLE INFO

Article history:
Received 26 November 2012
Received in revised form 18 February 2013
Accepted 28 February 2013
Available online 6 March 2013
Editor: H. Weerts

ABSTRACT

This Letter reports a measurement of the CP violation observables $S_{J/\psi K_S^0}$ and $C_{J/\psi K_S^0}$ in the decay channel $B^0 \to J/\psi K_S^0$ performed with 1.0 fb $^{-1}$ of pp collisions at $\sqrt{s}=7$ TeV collected by the LHCb experiment. The fit to the data yields $S_{J/\psi K_S^0}=0.73\pm0.07({\rm stat})\pm0.04({\rm syst})$ and $C_{J/\psi K_S^0}=0.03\pm0.09({\rm stat})\pm0.01({\rm syst})$. Both values are consistent with the current world averages and within expectations from the Standard Model.

© 2013 CERN. Published by Elsevier B.V. All rights reserved.

1. Introduction

The source of CP violation in the electroweak sector of the Standard Model (SM) is the single irreducible complex phase of the Cabibbo–Kobayashi–Maskawa (CKM) quark mixing matrix [1,2]. The decay $B^0 \to J/\psi K_S^0$ is one of the theoretically cleanest modes for the study of CP violation in the B^0 meson system. Here, the B^0 and \overline{B}^0 mesons decay to a common CP-odd eigenstate allowing for interference through $B^0-\overline{B}^0$ mixing.

In the B^0 system the decay width difference $\Delta \Gamma_d$ between the heavy and light mass eigenstates is negligible. Therefore, the time-dependent decay rate asymmetry can be written as [3,4]

$$\begin{split} \mathcal{A}_{J/\psi K_S^0}(t) &\equiv \frac{\Gamma(\overline{B}^0(t) \to J/\psi K_S^0) - \Gamma(B^0(t) \to J/\psi K_S^0)}{\Gamma(\overline{B}^0(t) \to J/\psi K_S^0) + \Gamma(B^0(t) \to J/\psi K_S^0)} \\ &= S_{J/\psi K_S^0} \sin(\Delta m_d t) - C_{J/\psi K_S^0} \cos(\Delta m_d t). \end{split} \tag{1}$$

Here $B^0(t)$ and $\overline{B}^0(t)$ are the states into which particles produced at t=0 as B^0 and \overline{B}^0 respectively have evolved, when decaying at time t. The parameter Δm_d is the mass difference between the two B^0 mass eigenstates. The sine term results from the interference between direct decay and decay after $B^0-\overline{B}^0$ mixing. The cosine term arises either from the interference between decay amplitudes with different weak and strong phases (direct CP violation) or from CP violation in $B^0-\overline{B}^0$ mixing.

In the SM, CP violation in mixing and direct CP violation are both negligible in $B^0 \to J/\psi K^0_S$ decays, hence $C_{J/\psi K^0_S} \approx 0$, while $S_{J/\psi K^0_S} \approx \sin 2\beta$, where the CKM angle β can be expressed in terms of the CKM matrix elements as $\arg |-V_{cd}V^*_{cb}/V_{td}V^*_{tb}|$. It can also be measured in other B^0 decays to final states including charmonium such as $J/\psi K^0_L$, $J/\psi K^{*0}$, $\psi(2S)K^{(*)0}$, which have

been used in measurements by the BaBar and Belle Collaborations [5,6]. Currently, the world averages are $S_{J/\psi K_S^0}=0.679\pm0.020$ and $C_{J/\psi K_S^0}=0.005\pm0.017$ [7].

The time-dependent measurement of the CP parameters $S_{J/\psi K_S^0}$ and $C_{J/\psi K_S^0}$ requires flavour tagging, i.e. the knowledge whether the decaying particle was produced as a B^0 or a \overline{B}^0 meson. If a fraction ω of candidates is tagged incorrectly, the accessible time-dependent asymmetry $\mathcal{A}_{J/\psi K_S^0}(t)$ is diluted by a factor $(1-2\omega)$. Hence, a measurement of the CP parameters requires precise knowledge of the wrong tag fraction. Additionally, the asymmetry between the production rates of B^0 and \overline{B}^0 has to be determined as it affects the observed asymmetries.

In this Letter, the most precise measurement of $S_{J/\psi K^0_S}$ and $C_{J/\psi K^0_S}$ to date at a hadron collider is presented using approximately 8200 flavour-tagged $B^0 \to J/\psi K^0_S$ decays.

2. Data samples and selection requirements

The data sample consists of $1.0~{\rm fb}^{-1}$ of pp collisions recorded in 2011 at a centre-of-mass energy of $\sqrt{s}=7~{\rm TeV}$ with the LHCb experiment at CERN. The detector [8] is a single-arm forward spectrometer covering the pseudorapidity range 2 to 5, designed for the study of particles containing b or c quarks. It includes a high precision tracking system consisting of a silicon-strip vertex detector surrounding the pp interaction region, a large-area siliconstrip detector located upstream of a dipole magnet with a bending power of about $4~{\rm Tm}$, and three stations of silicon-strip detectors and straw drift-tubes placed downstream. The combined tracking system has a momentum resolution $\Delta p/p$ that varies from 0.4% at $5~{\rm GeV}/c$ to 0.6% at $100~{\rm GeV}/c$, and an impact parameter resolution of $20~{\rm \mu m}$ for tracks with high transverse momentum. Charged hadrons are identified using two ring-imaging Cherenkov detectors. Photon, electron and hadron candidates are identified by a

[©] CERN for the benefit of the LHCb Collaboration.

calorimeter system consisting of scintillating-pad and preshower detectors, an electromagnetic and a hadronic calorimeter. Muons are identified by a system composed of alternating layers of iron and multiwire proportional chambers.

The analysis is performed on events with reconstructed $B^0 \to J/\psi K_S^0$ candidates with subsequent $J/\psi \to \mu^+\mu^-$ and $K_S^0 \to \pi^+\pi^-$ decays. Events are selected by the trigger consisting of hardware and software stages. The hardware stage accepts events if muon or hadron candidates with high transverse momentum (p_T) with respect to the beam axis are detected. In the software stage, events are required to contain two oppositely-charged particles, both compatible with a muon hypothesis, that form an invariant mass greater than 2.7 GeV/ c^2 . The resulting J/ψ candidate has to be clearly separated (decay length significance greater than 3) from the production vertex (PV) with which it is associated on the basis of the impact parameter. The overall signal efficiency of these triggers is found to be 64%.

Further selection criteria are applied offline to decrease the number of background candidates. The J/ψ candidates are reconstructed from two oppositely-charged, well identified muons with $p_{\rm T} > 500 \; {\rm MeV}/c$ that form a common vertex with a fit $\chi^2/{\rm ndf}$ of less than 11, where ndf is the number of degrees of freedom, and with an invariant mass in the range 3035–3160 MeV/ c^2 . It is required that the J/ψ candidate fulfils the trigger requirements described above. The K_S^0 candidates are formed from two oppositely-charged pions, both with (long K^0_S candidate) or without (downstream K^0_S candidate) hits in the vertex detector. Any K_s^0 candidates where both pion tracks have hits in the tracking stations but only one has additional hits in the vertex detector are ignored, as they would only contribute to < 2% of the events. Each pion must have p > 2 GeV/c and a clear separation from any PV. Furthermore, they must form a common vertex with a fit χ^2 /ndf of less than 20 and an invariant mass within the range 485.6–509.6 MeV/ c^2 (long K_S^0 candidates) or 476.6–518.6 MeV/ c^2 (downstream K_s^0 candidates). Different mass windows are chosen to account for different mass resolutions for long and downstream K_s^0 candidates. The K_s^0 candidate's decay vertex is required to be significantly displaced with respect to the associated PV.

The B^0 candidates are constructed from combinations of J/ψ and K_S^0 candidates that form a vertex with a reconstructed mass $m_{J/\psi K_S^0}$ in the range 5230–5330 MeV/ c^2 . The value of $m_{J/\psi K_S^0}$ is computed constraining the invariant masses of the $\mu^+\mu^-$ and $\pi^+\pi^-$ to the known J/ψ and K_S^0 masses [9], respectively. As most events involve more than one reconstructed PV, B^0 candidates are required to be associated to one PV only and are therefore omitted if their impact parameter significance with respect to other PVs in the event is too small. Additionally, the K_S^0 candidate's decay vertex is required to be separated from the B^0 decay vertex by a decay time significance of the K_S^0 greater than 5.

The decay time t of the B^0 candidates is determined from a vertex fit to the whole decay chain under the constraint that the B^0 candidate originates from the associated PV [10]. Only candidates with a good quality vertex fit and with 0.3 < t < 18.3 ps are retained. In case more than one candidate is selected in an event, that with the best vertex fit quality is chosen. The fit uncertainty on t is used as an estimate of the decay time resolution σ_t , which is required to be less than 0.2 ps. Finally, candidates are only retained if the flavour tagging algorithms provide a prediction for the production flavour of the candidate, as discussed in Section 3.

Simulated samples are used for cross-checks and studies of decay time distributions. For the simulation, *pp* collisions are generated using PYTHIA 6.4 [11] with a specific LHCb configuration [12]. Decays of hadronic particles are described by EVTGEN [13] in which final state radiation is generated using PHOTOS [14]. The interaction

of the generated particles with the detector is implemented using the GEANT4 toolkit [15] as described in Ref. [16].

3. Flavour tagging

A mandatory step for the study of CP violating quantities is to tag the initial, *i.e.* production, flavour of the decaying B^0 meson. Since b quarks are predominantly produced in $b\bar{b}$ pairs in LHCb, the flavour tagging algorithms used in this analysis [17] reconstruct the flavour of the non-signal b hadron. The flavour of the non-signal b hadron is determined by identifying the charge of its decay products, such as that of an electron or a muon from a semileptonic b decay, a kaon from a $b \to c \to s$ decay chain, or the charge of its inclusively reconstructed decay vertex. The algorithms use this information to provide a tag d that takes the value +1 (-1) in the case where the signal candidate is tagged as an initial B^0 (\overline{B}^0) meson.

A careful study of the fraction of candidates that are wrongly tagged (mistag fraction) is necessary as the measured asymmetry is diluted due to the imperfect tagging performance. The mistag fraction (ω) is extracted on an event-by-event basis from the combined per-event mistag probability prediction η of the tagging algorithms. On average, the mistag fraction is found to depend linearly on η and is parameterised as

$$\omega(\eta) = p_1 \cdot (\eta - \langle \eta \rangle) + p_0. \tag{2}$$

Using events from the self-tagging control channel $B^+ \to J/\psi K^+$, the parameters are determined to be $p_1=1.035\pm0.021$ (stat) ±0.012 (syst), $p_0=0.392\pm0.002$ (stat) ±0.009 (syst) and $\langle\eta\rangle=0.391$ [18]. The systematic uncertainties on the tagging calibration parameters are estimated by comparing the tagging performance obtained in different decay channels such as $B^0 \to J/\psi K^{*0}$, in B^+ and B^- subsamples separately, and in different data taking periods

The difference in tagging response between B^0 and $\overline{B}{}^0$ is parameterised by using

$$\omega = \omega(\eta) \pm \frac{\Delta p_0}{2},\tag{3}$$

where the + (-) is used for a B^0 (\overline{B}^0) meson at production and Δp_0 is the mistag fraction asymmetry parameter, which is the difference of p_0 for B^0 and \overline{B}^0 mesons. It is measured as $\Delta p_0 = 0.011 \pm 0.003$ using events from the control channel $B^+ \rightarrow J/\psi K^+$. By using Δp_0 in the analysis, the systematic uncertainty on the p_0 parameter is reduced to 0.008. The difference of tagging efficiency for B^0 and \overline{B}^0 mesons is measured in the same control channel as $\Delta \varepsilon_{\rm tag} = 0.000 \pm 0.001$ and is therefore negligible. Thus, it is only used to estimate possible systematic uncertainties in the analysis.

The effect of imperfect tagging is the reduction of the statistical power by a factor $\varepsilon_{\rm tag}\mathcal{D}^2$, where $\varepsilon_{\rm tag}$ is the tagging efficiency and $\mathcal{D}=1-2\omega$ is the dilution factor. The effective $\varepsilon_{\rm tag}$ and \mathcal{D} values are measured as $\varepsilon_{\rm tag}=(32.65\pm0.31)\%$ and $\mathcal{D}=0.270\pm0.015$, resulting in $\varepsilon_{\rm tag}\mathcal{D}^2=(2.38\pm0.27)\%$, where combined systematic and statistical uncertainties are quoted. The measured dilution corresponds to a mistag fraction of $\omega=0.365\pm0.008$.

4. Decay time acceptance and resolution

The bias on the decay time distribution due to the trigger is estimated by comparing candidates selected using different trigger requirements. In the selection, the reconstructed decay times of the $B^0 \to J/\psi K_S^0$ candidates are required to be greater than 0.3 ps. This requirement makes the acceptance effects of the trigger nearly negligible. However, some small efficiency loss remains

for small decay times. Neglecting this efficiency loss is treated as a source of systematic uncertainty.

A decrease of efficiency is also observed at large decay times, mostly affecting the candidates in the long K_S^0 subsample. This can be described with a linear efficiency function with parameters determined from simulated data for the downstream and long K_S^0 subsamples separately. The efficiency function is then used to correct the description of the decay time distribution.

The finite decay time resolution of the detector leads to an additional dilution of the experimentally accessible asymmetry. It is modelled event-by-event with a triple Gaussian function,

$$\mathcal{R}(t - t' | \sigma_t) = \sum_{i=1}^{3} f_i \frac{1}{\sqrt{2\pi} s_i \sigma_t} \exp\left(-\frac{(t - t' - b\sigma_t)^2}{2(s_i \sigma_t)^2}\right), \tag{4}$$

where t is the reconstructed decay time, t' is the true decay time, and σ_t is the per-event decay time resolution estimate. The parameters are: the three fractions f_i , which sum to unity, the three scale factors s_i , and a relative bias b, which is found to be small. They are determined from a fit to the t and σ_t distributions of prompt J/ψ events that pass the selection and trigger criteria for $B^0 \to J/\psi K_S^0$, except for decay time biasing requirements. The parameters are determined separately for the subsamples formed from downstream and long K_S^0 candidates. This results in an average effective decay time resolution of 55.6 fs (65.6 fs) for candidates with long (downstream) K_S^0 .

5. Measurement of $S_{J/\psi K_s^0}$ and $C_{J/\psi K_s^0}$

The analysis is performed using the following set of observables: the reconstructed mass $m_{J/\psi K_S^0}$, the decay time t, the estimated decay time resolution σ_t , the flavour tag d, and the perevent mistag probability η . The CP observables $S_{J/\psi K_S^0}$ and $C_{J/\psi K_S^0}$ are determined as parameters in an unbinned extended maximum likelihood fit to the data.

Due to different resolution and acceptance effects for the downstream and long K_S^0 subsamples, a simultaneous fit to both subsamples is performed. In each subsample, the probability density function (PDF) is defined as the sum of two individual PDFs, one for each of the components of the fit: the B^0 signal and the background. The latter component contains both combinatorial background and mis-reconstructed b-hadron decays.

The reconstructed mass distribution of the signal is described by the sum of two Gaussian PDFs with common mean but different widths. Only the mean is shared between the two subsamples. The background component is parameterised as an exponential function, different for each subsample.

The signal and background distributions of the per-event mistag probability η are modelled with PDFs formed from histograms obtained with the *sPlot* technique [19] on the reconstructed mass distribution. In both subsamples the same signal and background models are used.

The distributions of the estimated decay time resolution σ_t are different in each component and each subsample. Hence, no parameters are shared between subsamples or components. All σ_t PDFs are modelled with lognormal functions

$$\operatorname{Ln}(\sigma_t; M_{\sigma_t}, k) = \frac{1}{\sqrt{2\pi}\sigma_t \ln k} \exp\left(-\frac{\ln^2(\sigma_t/M_{\sigma_t})}{2\ln^2(k)}\right),\tag{5}$$

where M_{σ_t} is the median and k the tail parameter. The background components in both subsamples are parameterised by single lognormal functions. For the signal a sum of two lognormals with common (different) median parameter(s) is chosen for the long K_S^0 (downstream K_S^0) subsample.

The background PDFs of the decay time are modelled in each subsample by the sum of two exponential functions. These are convolved with the corresponding resolution function $\mathcal{R}(t-t'|\sigma_t)$. The parameters are not shared between the two subsamples. The background distribution of tags d is described as a uniform distribution.

The signal PDF for the decay time simultaneously describes the distribution of tags d, and is given by

$$\mathcal{P}(t, d|\sigma_t, \eta) = \epsilon(t) \cdot \mathcal{P}_{CP}(t', d|\sigma_t, \eta) \otimes \mathcal{R}(t - t'|\sigma_t), \tag{6}$$
with

$$\mathcal{P}_{CP}(t',d|\sigma_{t},\eta)$$

$$\propto e^{-t'/\tau} \left(1 - d\Delta p_{0} - dA_{P}(1 - 2\omega(\eta))\right)$$

$$- \left(d(1 - 2\omega(\eta)) - A_{P}(1 - d\Delta p_{0})\right) S_{J/\psi K_{S}^{0}} \sin \Delta m_{d}t'$$

$$+ \left(d(1 - 2\omega(\eta)) - A_{P}(1 - d\Delta p_{0})\right) C_{J/\psi K_{S}^{0}} \cos \Delta m_{d}t'\right). (7)$$

This PDF description exploits time-dependent asymmetries, while its normalisation adds sensitivity by accessing time-integrated asymmetries. The lifetime τ , the mass difference Δm_d , and the CP parameters $S_{J/\psi K_S^0}$ and $C_{J/\psi K_S^0}$ are shared in the PDFs of the downstream and long K_S^0 subsamples, as well as the asymmetry $A_P = (R_{\overline{B}^0} - R_{B^0})/(R_{\overline{B}^0} + R_{B^0})$ of the production rates R for \overline{B}^0 and B^0 mesons in pp collisions at LHCb. The latter value has been measured in Refs. [20,21] to be $A_P = -0.015 \pm 0.013$.

In the fit all parameters related to decay time resolution and acceptance are fixed. The tagging parameters and the production asymmetry parameter are constrained within their statistical uncertainties by Gaussian constraints in the likelihood. The fit yields

$$S_{J/\psi K_S^0} = 0.73 \pm 0.07, \qquad C_{J/\psi K_S^0} = 0.03 \pm 0.09,$$

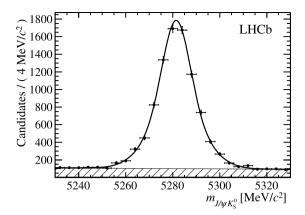
with a correlation coefficient $\rho(S_{J/\psi K_S^0}, C_{J/\psi K_S^0}) = 0.42$. Both of the uncertainties and the correlation are statistical only. The lifetime is fitted as $\tau = 1.496 \pm 0.018$ ps and the oscillation frequency as $\Delta m_d = 0.53 \pm 0.05 \text{ ps}^{-1}$, both in good agreement with the world averages [7,22]. The mass and decay time distributions are shown in Fig. 1. The measured signal asymmetry and the projection of the signal PDF are shown in Fig. 2.

6. Systematic uncertainties

Most systematic uncertainties are estimated by generating a large number of pseudo-experiments from a modified PDF and fitting each sample with the nominal PDF. The PDF used in the generation is chosen according to the source of systematic uncertainty that is being investigated. The variation of the fitted values of the *CP* parameters is used to estimate systematic effects on the measurement.

The largest systematic uncertainty arises from the limited knowledge of the accuracy of the tagging calibration. It is estimated by varying the calibration parameters within their systematic uncertainties in the pseudo-experiments. Another minor systematic uncertainty related to tagging emerges from ignoring a possible difference of tagging efficiencies of B^0 and \overline{B}^0 .

The effect of an incorrect description of the decay time resolution model is derived from pseudo-experiments in which the scale factors of the resolution model are multiplied by a factor of either 0.5 or 2 in the generation. As the mean decay time resolution of LHCb is much smaller than the oscillation period of the B^0 system this variation leads only to a small systematic uncertainty. The omission of acceptance effects for low decay times is estimated



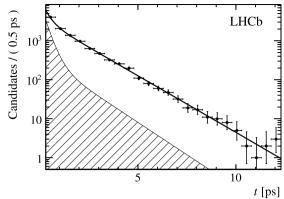


Fig. 1. Invariant mass (left) and decay time (right) distributions of the $B^0 \to J/\psi \, K_S^0$ candidates. The solid line shows the projection of the full PDF and the shaded area the projection of the background component.

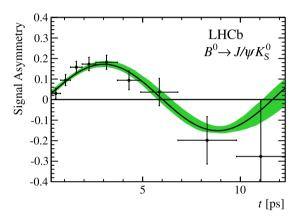


Fig. 2. (Colour online.) Time-dependent asymmetry $(N_{\overline{B}^0} - N_{B^0})/(N_{\overline{B}^0} + N_{B^0})$. Here, N_{B^0} ($N_{\overline{B}^0}$) is the number of $B^0 \to J/\psi K_S^0$ decays with a B^0 (\overline{B}^0) flavour tag. The data points are obtained with the *sPlot* technique, assigning signal weights to the events based on a fit to the reconstructed mass distributions. The solid curve is the signal projection of the PDF. The green shaded band corresponds to the one standard deviation statistical error.

from pseudo-experiments where the time-dependent efficiencies measured from data are used in the generation but omitted in the fits. Additionally, a possible inaccuracy in the description of the efficiency decrease at large decay times is checked by varying the parameters within their errors, but is found to be negligible.

The uncertainty induced by the limited knowledge of the background distributions is evaluated from a fit method based on the *sPlot* technique. A fit with the PDFs for the reconstructed mass is performed to extract signal weights for the distributions in the other observable dimensions. These weights are then used to perform a fit with the PDF of the signal component only. The difference in fit results is treated as an estimate of the systematic uncertainty.

To estimate the influence of possible biases in the *CP* parameters emerging from the fit method itself, the method is probed with a large set of pseudo-experiments. Systematic uncertainties of 0.004 for $S_{J/\psi K_S^0}$ and 0.005 for $C_{J/\psi K_S^0}$ are assigned based on the biases observed in different fit settings.

The uncertainty on the scale of the longitudinal axis and on the scale of the momentum [23] sum to a total uncertainty of < 0.1% on the decay time. This has a negligible effect on the *CP* parameters. Likewise, potential biases from a non-random choice of the B^0 candidate in events with multiple candidates are found to be negligible.

The sources of systematic effects and the resulting systematic uncertainties on the *CP* parameters are quoted in Table 1 where

Table 1Summary of systematic uncertainties on the *CP* parameters.

Origin	$\sigma(S_{J/\psi K_S^0})$	$\sigma(C_{J/\psi K_S^0})$
Tagging calibration	0.034	0.001
Tagging efficiency difference	0.002	0.002
Decay time resolution	0.001	0.002
Decay time acceptance	0.002	0.006
Background model	0.012	0.009
Fit bias	0.004	0.005
Total	0.036	0.012

the total systematic uncertainty is calculated by summing the individual uncertainties in quadrature.

The analysis strategy makes use of the time-integrated and time-dependent decay rates of $B^0 \to J/\psi K_S^0$ decays that are tagged as $B^0/\overline{B}{}^0$ meson. Cross-check analyses exploiting only the time-integrated or only the time-dependent information show that both give results that are in good agreement and contribute to the full analysis with comparable statistical power.

7. Conclusion

In a dataset of 1.0 fb $^{-1}$ collected with the LHCb detector, approximately 8200 flavour tagged decays of $B^0 \to J/\psi K_S^0$ are selected to measure the CP observables $S_{J/\psi K_S^0}$, and $C_{J/\psi K_S^0}$, which are related to the CKM angle β . A fit to the time-dependent decay rates of B^0 and \overline{B}^0 decays yields

$$S_{J/\psi K_S^0} = 0.73 \pm 0.07 \text{ (stat)} \pm 0.04 \text{ (syst)},$$

 $C_{J/\psi K_S^0} = 0.03 \pm 0.09 \text{ (stat)} \pm 0.01 \text{ (syst)},$

with a statistical correlation coefficient of $\rho(S_{J/\psi K_S^0}, C_{J/\psi K_S^0}) = 0.42$. This is the first significant measurement of *CP* violation in $B^0 \to J/\psi K_S^0$ decays at a hadron collider [24]. The measured values are in agreement with previous measurements performed at the *B* factories [5,6] and with the world averages [7].

Acknowledgements

We express our gratitude to our colleagues in the CERN accelerator departments for the excellent performance of the LHC. We thank the technical and administrative staff at the LHCb institutes. We acknowledge support from CERN and from the national agencies: CAPES, CNPq, FAPERJ and FINEP (Brazil); NSFC (China); CNRS/IN2P3 and Region Auvergne (France); BMBF, DFG, HGF and MPG (Germany); SFIs (Ireland); INFN (Italy); FOM and NWO

(The Netherlands); SCSR (Poland); ANCS/IFA (Romania); MinES, Rosatom, RFBR and NRC "Kurchatov Institute" (Russia); MinECo, XuntaGal and GENCAT (Spain); SNSF and SER (Switzerland); NAS Ukraine (Ukraine); STFC (United Kingdom); NSF (USA). We also acknowledge the support received from the ERC under FP7. The Tier1 computing centres are supported by IN2P3 (France), KIT and BMBF (Germany), INFN (Italy), NWO and SURF (The Netherlands), PIC (Spain), GridPP (United Kingdom). We are thankful for the computing resources put at our disposal by Yandex LLC (Russia), as well as to the communities behind the multiple open source software packages that we depend on.

Open access

This article is published Open Access at sciencedirect.com. It is distributed under the terms of the Creative Commons Attribution License 3.0, which permits unrestricted use, distribution, and reproduction in any medium, provided the original authors and source are credited.

References

- [1] M. Kobayashi, T. Maskawa, Prog. Theor. Phys. 49 (1973) 652.
- [2] N. Cabibbo, Phys. Rev. Lett. 10 (1963) 531.
- [3] A.B. Carter, A.I. Sanda, Phys. Rev. D 23 (1981) 1567.
- [4] I.I. Bigi, A. Sanda, Nucl. Phys. B 281 (1987) 41.
- [5] BaBar Collaboration, B. Aubert, et al., Phys. Rev. D 79 (2009) 072009, arXiv: 0902 1708

- [6] Belle Collaboration, I. Adachi, et al., Phys. Rev. Lett. 108 (2012) 171802, arXiv: 1201.4643.
- [7] Heavy Flavour Averaging Group, Y. Amhis, et al., Averages of b-hadron, c-hadron, and tau-lepton properties as of early 2012, arXiv:1207.1158.
- [8] LHCb Collaboration, A.A. Alves Jr., et al., JINST 3 (2008) S08005.
- [9] Particle Data Group, J. Beringer, et al., Phys. Rev. D 86 (2012) 010001.
- [10] W.D. Hulsbergen, Nucl. Instrum. Meth. A 552 (2005) 566, arXiv:physics/ 0503191.
- [11] T. Sjöstrand, S. Mrenna, P. Skands, JHEP 0605 (2006) 026, arXiv:hep-ph/ 0603175
- [12] I. Belyaev, et al., in: Nuclear Science Symposium Conference Record (NSS/MIC), IEEE, 2010, p. 1155.
- [13] D.J. Lange, Nucl. Instrum. Meth. A 462 (2001) 152.
- [14] P. Golonka, Z. Was, Eur. Phys. J. C 45 (2006) 97, arXiv:hep-ph/0506026.
- [15] GEANT4 Collaboration, J. Allison, et al., IEEE Trans. Nucl. Sci. 53 (2006) 270.
- [16] M. Clemencic, et al., J. Phys.: Conf. Ser. 331 (2011) 032023.
- [17] LHCb Collaboration, R. Aaij, et al., Eur. Phys. J. C 72 (2012) 2022, arXiv: 1202 4979
- [18] LHCb Collaboration, R. Aaij, et al., Performance of flavour tagging algorithms optimised for the analysis of $B_s^0 \rightarrow J/\psi \phi$, LHCb-CONF-2012-026.
- [19] M. Pivk, F.R. Le Diberder, Nucl. Instrum. Meth. A 555 (2005) 356, arXiv:physics/ 0402083
- [20] LHCb Collaboration, R. Aaij, et al., Phys. Rev. Lett. 108 (2012) 201601, arXiv: 1202.6251.
- [21] LHCb Collaboration, R. Aaij, et al., Measurement of time-dependent *CP* violation in charmless two-body *B* decays, LHCb-CONF-2012-007.
- [22] LHCb Collaboration, R. Aaij, et al., Measurement of the $B^0-\bar{B}^0$ oscillation frequency Δm_d with the decays $B^0\to D^-\pi^+$ and $B^0\to J/\psi K^{*0}$, arXiv: 1210.6750.
- [23] LHCb Collaboration, R. Aaij, et al., Phys. Lett. B 708 (2012) 241, arXiv:1112. 4896.
- [24] CDF Collaboration, T. Affolder, et al., Phys. Rev. D 61 (2000) 072005, arXiv: hep-ex/9909003.

LHCb Collaboration

R. Aaij ³⁸, C. Abellan Beteta ^{33,n}, A. Adametz ¹¹, B. Adeva ³⁴, M. Adinolfi ⁴³, C. Adrover ⁶, A. Affolder ⁴⁹, Z. Ajaltouni ⁵, J. Albrecht ³⁵, F. Alessio ³⁵, M. Alexander ⁴⁸, S. Ali ³⁸, G. Alkhazov ²⁷, P. Alvarez Cartelle ³⁴, A.A. Alves Jr. ²², S. Amato ², Y. Amhis ³⁶, L. Anderlini ^{17,J}, J. Anderson ³⁷, R.B. Appleby ⁵¹, O. Aquines Gutierrez ¹⁰, F. Archilli ^{18,35}, A. Artamonov ³², M. Artuso ⁵³, E. Aslanides ⁶, G. Auriemma ^{22,m}, S. Bachmann ¹¹, J.J. Back ⁴⁵, C. Baesso ⁵⁴, W. Baldini ¹⁶, R.J. Barlow ⁵¹, C. Barschel ³⁵, S. Barsuk ⁷, W. Barter ⁴⁴, A. Bates ⁴⁸, Th. Bauer ³⁸, A. Bay ³⁶, J. Beddow ⁴⁸, I. Bediaga ¹, S. Belogurov ²⁸, K. Belous ³², I. Belyaev ²⁸, E. Ben-Haim ⁸, M. Benayoun ⁸, G. Bencivenni ¹⁸, S. Benson ⁴⁷, J. Benton ⁴³, A. Berezhnoy ²⁹, R. Bernet ³⁷, M.-O. Bettler ⁴⁴, M. van Beuzekom ³⁸, A. Bien ¹¹, S. Bifani ¹², T. Bird ⁵¹, A. Bizzeti ^{17,h}, P.M. Bjørnstad ⁵¹, T. Blake ³⁵, F. Blanc ³⁶, C. Blanks ⁵⁰, J. Blouw ¹¹, S. Blusk ⁵³, A. Bobrov ³¹, V. Bocci ²², A. Bondar ³¹, N. Bondar ²⁷, W. Bonivento ¹⁵, S. Borghi ^{48,51}, A. Borgia ⁵³, T.J.V. Bowcock ⁴⁹, C. Bozzi ¹⁶, T. Brambach ⁹, J. van den Brand ³⁹, J. Bressieux ³⁶, D. Brett ⁵¹, M. Britsch ¹⁰, T. Britton ⁵³, N.H. Brook ⁴³, H. Brown ⁴⁹, A. Büchler-Germann ³⁷, I. Burducea ²⁶, A. Bursche ³⁷, J. Buytaert ³⁵, S. Cadeddu ¹⁵, O. Callot ⁷, M. Calvi ^{20,j}, M. Calvo Gomez ^{33,n}, A. Camboni ³³, P. Campana ^{18,25}, A. Carbone ^{14,c}, G. Carboni ^{21,k}, R. Cardinale ^{19,i}, A. Cardini ¹⁵, H. Carranza-Mejia ⁴⁷, L. Carson ⁵⁰, K. Carvalho Akiba ², G. Casse ⁴⁹, M. Cattaneo ³⁵, Ch. Cauet ⁹, M. Charles ⁵², Ph. Charpentier ³⁵, P. Chen ^{3,36}, N. Chiapolini ³⁷, M. Chrzaszcz ²³, K. Ciba ³⁵, X. Cid Vidal ³⁴, G. Ciezarek ⁵⁰, P.E.L. Clarke ⁴⁷, M. Clemenci ³⁵, H.V. Cliff ⁴⁴, J. Closier ³⁵, C. Coca ²⁶, V. Coco ³⁸, J. Cogna ⁶, E. Cogneas ⁵, P. Collins ³⁵, A. Comerma ⁸, D. D

S. Furcas ²⁰, A. Gallas Torreira ³⁴, D. Galli ^{14,c}, M. Gandelman ², P. Gandini ⁵², Y. Gao ³, J.-C. Garnier ³⁵, J. Garofoli ⁵³, P. Garosi ⁵¹, J. Garra Tico ⁴⁴, L. Garrido ³³, C. Gaspar ³⁵, R. Gauld ⁵², E. Gersabeck ¹¹, M. Gersabeck ³⁵, T. Gershon ^{45,35}, Ph. Ghez ⁴, V. Gibson ⁴⁴, V.V. Gligorov ³⁵, C. Göbel ⁵⁴, D. Golubkov ²⁸, A. Golutvin ^{50,28,35}, A. Gomes ², H. Gordon ⁵², M. Grabalosa Gándara ³³, R. Graciani Diaz ³³, L.A. Granado Cardoso ³⁵, E. Graugés ³³, G. Graziani ¹⁷, A. Grecu ²⁶, E. Greening ⁵², S. Gregson ⁴⁴, O. Grünberg ⁵⁵, B. Gui ⁵³, E. Gushchin ³⁰, Yu. Guz ³², T. Gys ³⁵, C. Hadjivasiliou ⁵³, G. Haefeli ³⁶, C. Haen ³⁵, S.C. Haines ⁴⁴, S. Hall ⁵⁰, T. Hampson ⁴³, S. Hansmann-Menzemer ¹¹, N. Harnew ⁵², S.T. Harnew ⁴³, J. Harrison ⁵¹, P.F. Harrison ⁴⁵, T. Hartmann ⁵⁵, J. He⁷, V. Heijne ³⁸, K. Hennessy ⁴⁹, P. Henrard ⁵, J.A. Hernando Morata ³⁴, E. van Herwijnen ³⁵, E. Hicks ⁴⁹, D. Hill ⁵², M. Hoballah ⁵, P. Hopchev ⁴, J.A. Hernando Morata ³⁴, E. van Herwijnen ³⁵, E. Hicks ⁴⁹, D. Hill ⁵², M. Hoballah ⁵, P. Hopchev ⁴, W. Hulsbergen ³⁸, P. Hunt ⁵², T. Huse ⁴⁹, N. Hussain ⁵², D. Hutchcroft ⁴⁹, D. Hynds ⁴⁸, V. Iakovenko ⁴¹, P. Ilten ¹², J. Imong ⁴³, R. Jacobsson ³⁵, A. Jaeger ¹¹, M. Jahjah Hussein ⁵, E. Jans ³⁸, F. Jansen ³⁸, P. Jaton ³⁶, B. Jean-Marie ⁷, F. Jing ³, M. John ⁵², D. Johnson ⁵², C.R. Jones ⁴⁴, B. Jost ³⁵, M. Kaballo ⁹, S. Kandybei ⁴⁰, M. Karacson ³⁵, T.M. Karbach ³⁵, I.R. Kenyon ⁴², U. Kerzel ³⁵, T. Ketel ³⁹, A. Keune ³⁶, B. Khanji ²⁰, Y.M. Kim ⁴⁷, O. Kochebina ⁷, V. Komarov ^{36,29}, R.F. Koopman ³⁹, P. Koppenburg ³⁸, M. Korolev ²⁹, A. Kozlinskiy ³⁸, L. Kravchuk ³⁰, K. Kreplin ¹¹, M. Kreps ⁴⁵, G. Krocker ¹¹, P. Krokovny ³¹, F. Kruse ⁹, M. Kucharczyk ^{20,23,j}, V. Kudryavtsev ³¹, T. Kvaratskheliya ^{28,35}, V.N. La Thi ³⁶, D. Lacarrere ³⁵, G. Lafferty ⁵¹, A. Lai ¹⁵, D. Lambert ⁴⁷, R.W. Lambert ³⁹, E. Lanciotti ³⁵, G. Lanfranchi ^{18,35}, C. Langenbruch ³⁵, T. Latham ⁴⁵, C. Lazzeroni ⁴², R. Le Gac ⁶, J. van Leerdam ³⁸, J.-P. Lees ⁴, R. Lefèvre ⁵, A. Leflat ^{29,35}, J. Lefrançois ⁷, O. Leroy ⁶, T. Lesiak ²³, Y. Li ³, L. Li Gioi ⁵, M. Liles ⁴⁹, R. Lindner ³⁵, C. Linn ¹¹, B. Liu ³, G. Liu ³⁵, J. von Loeben ²⁰, J.H. Lopes ², E. Lopez Asamar ³³, N. Lopez-March ³⁶, H. Lu ³, J. Luisier ³⁶, H. Luo ⁴⁷, A. Mac Raighne ⁴⁸, F. Machefert ⁷, I.V. Machikhilivan ^{4,28}. F. Maciuc ²⁶. J. Luisier ³⁶, H. Luo ⁴⁷, A. Mac Raighne ⁴⁸, F. Machefert ⁷, I.V. Machikhiliyan ^{4,28}, F. Maciuc ²⁶, O. Maev ^{27,35}, J. Magnin ¹, M. Maino ²⁰, S. Malde ⁵², G. Manca ^{15,4}, G. Mancinelli ⁶, N. Mangiafave ⁴⁴, U. Marconi ¹⁴, R. Märki ³⁶, J. Marks ¹¹, G. Martellotti ²², A. Martens ⁸, L. Martin ⁵², A. Martín Sánchez ⁷, M. Martinelli ³⁸, D. Martinez Santos ³⁵, D. Martins Tostes ², A. Massafferri ¹, R. Matev ³⁵, Z. Mathe ³⁵, C. Matteuzzi ²⁰, M. Matveev ²⁷, E. Maurice ⁶, A. Mazurov ^{16,30,35,e}, J. McCarthy ⁴², G. McGregor ⁵¹, R. McNulty ¹², M. Meissner ¹¹, M. Merk ³⁸, J. Merkel ⁹, D.A. Milanes ¹³, M.-N. Minard ⁴, J. Molina Rodriguez ⁵⁴, S. Monteil ⁵, D. Moran ⁵¹, P. Morawski ²³, R. Mountain ⁵³, I. Mous ³⁸, F. Muheim ⁴⁷, K. Müller ³⁷, R. Muresan ²⁶, B. Muryn ²⁴, B. Muster ³⁶, J. Mylroie-Smith ⁴⁹, P. Naik ⁴³, T. Nakada ³⁶, R. Nandakumar ⁴⁶, I. Nasteva ¹, M. Needham ⁴⁷, N. Neufeld ³⁵, A.D. Nguyen ³⁶, T.D. Nguyen ³⁶, R. Nandakumar ¹⁰, I. Nasteva ¹, M. Neednam ¹¹, N. Neufeld ¹³, A.D. Nguyen ¹⁰, I.D. Nguyen ¹⁰, C. Nguyen-Mau ^{36,0}, M. Nicol ⁷, V. Niess ⁵, N. Nikitin ²⁹, T. Nikodem ¹¹, A. Nomerotski ^{52,35}, A. Novoselov ³², A. Oblakowska-Mucha ²⁴, V. Obraztsov ³², S. Oggero ³⁸, S. Ogilvy ⁴⁸, O. Okhrimenko ⁴¹, R. Oldeman ^{15,35,d}, M. Orlandea ²⁶, J.M. Otalora Goicochea ², P. Owen ⁵⁰, B.K. Pal ⁵³, A. Palano ^{13,b}, M. Palutan ¹⁸, J. Panman ³⁵, A. Papanestis ⁴⁶, M. Pappagallo ⁴⁸, C. Parkes ⁵¹, C.J. Parkinson ⁵⁰, G. Passaleva ¹⁷, G.D. Patel ⁴⁹, M. Patel ⁵⁰, G.N. Patrick ⁴⁶, C. Patrignani ^{19,i}, C. Pavel-Nicorescu ²⁶, A. Pazos Alvarez ³⁴, A. Pellegrino ³⁸, G. Penso ^{22,l}, M. Pepe Altarelli ³⁵, S. Perazzini ^{14,c}, D.L. Perego ^{20,j}, F. D. T. ³⁴, A. Pellegrino ³⁸, G. Penso ^{22,l}, M. Pepe Altarelli ³⁵, S. Perazzini ^{14,c}, D.L. Perego ^{20,j}, S. Perazzini ^{14,c}, D.L. Perego ^{20,j}, M. Pepe Altarelli ³⁵, S. Perazzini ^{14,c}, D.L. Perego ^{20,j}, M. Pepe Altarelli ³⁶, S. Perazzini ^{14,c}, D.L. Perego ^{20,j}, M. Pepe Altarelli ³⁶, S. Perazzini ^{14,c}, D.L. Perego ^{20,j}, M. Pepe Altarelli ³⁶, S. Perazzini ^{14,c}, D.L. Perego ^{20,j}, M. Pepe Altarelli ³⁶, S. Perazzini ³⁴, P. P. ³⁶, S. Perazzini ³⁴, P. P. ³⁶, S. Perazzini ³⁴, P. P. ³⁶, S. Perazzini E. Perez Trigo ³⁴, A. Pérez-Calero Yzquierdo ³³, P. Perret ⁵, M. Perrin-Terrin ⁶, G. Pessina ²⁰, K. Petridis ⁵⁰, A. Petrolini ^{19,i}, A. Phan ⁵³, E. Picatoste Olloqui ³³, B. Pie Valls ³³, B. Pietrzyk ⁴, T. Pilař ⁴⁵, D. Pinci ²², A. Petrolini ^{19,1}, A. Phan ⁵³, E. Picatoste Olloqui ³³, B. Pie Valls ³³, B. Pietrzyk ⁴, T. Pilař ⁴⁵, D. Pinci ²², S. Playfer ⁴⁷, M. Plo Casasus ³⁴, F. Polci ⁸, G. Polok ²³, A. Poluektov ^{45,31}, E. Polycarpo ², D. Popov ¹⁰, B. Popovici ²⁶, C. Potterat ³³, A. Powell ⁵², J. Prisciandaro ³⁶, V. Pugatch ⁴¹, A. Puig Navarro ³⁶, W. Qian ⁴, J.H. Rademacker ⁴³, B. Rakotomiaramanana ³⁶, M.S. Rangel ², I. Raniuk ⁴⁰, N. Rauschmayr ³⁵, G. Raven ³⁹, S. Redford ⁵², M.M. Reid ⁴⁵, A.C. dos Reis ¹, S. Ricciardi ⁴⁶, A. Richards ⁵⁰, K. Rinnert ⁴⁹, V. Rives Molina ³³, D.A. Roa Romero ⁵, P. Robbe ⁷, E. Rodrigues ^{48,51}, P. Rodriguez Perez ³⁴, G.J. Rogers ⁴⁴, S. Roiser ³⁵, V. Romanovsky ³², A. Romero Vidal ³⁴, J. Rouvinet ³⁶, T. Ruf ³⁵, H. Ruiz ³³, G. Sabatino ^{22,k}, J.J. Saborido Silva ³⁴, N. Sagidova ²⁷, P. Sail ⁴⁸, B. Saitta ^{15,d}, C. Salzmann ³⁷, B. Sanmartin Sedes ³⁴, M. Sannino ^{19,i}, R. Santacesaria ²², C. Santamarina Rios ³⁴, R. Santinelli ³⁵, E. Santovetti ^{21,k}, M. Sapunov ⁶, A. Sarti ^{18,l}, C. Satriano ^{22,m}, A. Satta ²¹, M. Savrie ^{16,e}, P. Schaack ⁵⁰, M. Schiller ³⁹, H. Schindler ³⁵, S. Schleich ⁹ M. Schlupp ⁹ M. Schmelling ¹⁰ B. Schmidt ³⁵ O. Schneider ³⁶ A. Schopper ³⁵ S. Schleich⁹, M. Schlupp⁹, M. Schmelling¹⁰, B. Schmidt³⁵, O. Schneider³⁶, A. Schopper³⁵, M.-H. Schune⁷, R. Schwemmer³⁵, B. Sciascia¹⁸, A. Sciubba^{18,l}, M. Seco³⁴, A. Semennikov²⁸, K. Senderowska²⁴, I. Sepp⁵⁰, N. Serra³⁷, J. Serrano⁶, P. Seyfert¹¹, M. Shapkin³², I. Shapoval^{40,35}, and the seco³⁴ and the seco³⁵ and the seco³⁶ and the seco³⁶ and the seco³⁶ and the seco³⁷ and the seco³⁸ and the seco³⁹ and the seco P. Shatalov ²⁸, Y. Shcheglov ²⁷, T. Shears ^{49,35}, L. Shekhtman ³¹, O. Shevchenko ⁴⁰, V. Shevchenko ²⁸, A. Shires ⁵⁰, R. Silva Coutinho ⁴⁵, T. Skwarnicki ⁵³, N.A. Smith ⁴⁹, E. Smith ^{52,46}, M. Smith ⁵¹, K. Sobczak ⁵, T. Shatalov ⁴⁸, T. Shears ^{49,35}, T. Skwarnicki ⁵³, N.A. Smith ⁴⁹, E. Smith ^{52,46}, M. Smith ⁵¹, K. Sobczak ⁵, T. Shears ^{49,35}, T. Shears ^{49,35}, T. Shears ^{49,35}, N.A. Smith ⁴⁹, E. Smith ^{52,46}, M. Smith ⁵¹, K. Sobczak ⁵, T. Shears ^{49,35}, T. Shears ^{49,35}, T. Shears ^{49,35}, N.A. Smith ⁴⁹, E. Smith ^{52,46}, M. Smith ⁵¹, K. Sobczak ⁵, T. Shears ^{49,35}, T. Shears F.J.P. Soler ⁴⁸, F. Soomro ^{18,35}, D. Souza ⁴³, B. Souza De Paula ², B. Spaan ⁹, A. Sparkes ⁴⁷, P. Spradlin ⁴⁸,

```
30
                                                                                                                                                                        LHCb Collaboration / Physics Letters B 721 (2013) 24-31
  F. Stagni <sup>35</sup>, S. Stahl <sup>11</sup>, O. Steinkamp <sup>37</sup>, S. Stoica <sup>26</sup>, S. Stone <sup>53</sup>, B. Storaci <sup>38</sup>, M. Straticiuc <sup>26</sup>, U. Straumann <sup>37</sup>, V.K. Subbiah <sup>35</sup>, S. Swientek <sup>9</sup>, M. Szczekowski <sup>25</sup>, P. Szczypka <sup>36,35</sup>, D. Szilard <sup>2</sup>,
U. Straumann <sup>37</sup>, V.K. Subbiah <sup>35</sup>, S. Swientek <sup>9</sup>, M. Szczekowski <sup>25</sup>, P. Szczypka <sup>36,35</sup>, D. Szilard <sup>2</sup>, T. Szumlak <sup>24</sup>, S. T'Jampens <sup>4</sup>, M. Teklishyn <sup>7</sup>, E. Teodorescu <sup>26</sup>, F. Teubert <sup>35</sup>, C. Thomas <sup>52</sup>, E. Thomas <sup>35</sup>, J. van Tilburg <sup>11</sup>, V. Tisserand <sup>4</sup>, M. Tobin <sup>37</sup>, S. Tolk <sup>39</sup>, D. Tonelli <sup>35</sup>, S. Topp-Joergensen <sup>52</sup>, N. Torr <sup>52</sup>, E. Tournefier <sup>4,50</sup>, S. Tourneur <sup>36</sup>, M.T. Tran <sup>36</sup>, A. Tsaregorodtsev <sup>6</sup>, P. Tsopelas <sup>38</sup>, N. Tuning <sup>38</sup>, M. Ubeda Garcia <sup>35</sup>, A. Ukleja <sup>25</sup>, D. Urner <sup>51</sup>, U. Uwer <sup>11</sup>, V. Vagnoni <sup>14</sup>, G. Valenti <sup>14</sup>, R. Vazquez Gomez <sup>33</sup>, P. Vazquez Regueiro <sup>34</sup>, S. Vecchi <sup>16</sup>, J.J. Velthuis <sup>43</sup>, M. Veltri <sup>17,g</sup>, G. Veneziano <sup>36</sup>, M. Vesterinen <sup>35</sup>, B. Viaud <sup>7</sup>, I. Videau <sup>7</sup>, D. Vieira <sup>2</sup>, X. Vilasis-Cardona <sup>33,n</sup>, J. Visniakov <sup>34</sup>, A. Vollhardt <sup>37</sup>, D. Volyanskyy <sup>10</sup>, D. Voong <sup>43</sup>, A. Vorobyev <sup>27</sup>, V. Vorobyev <sup>31</sup>, C. Voß <sup>55</sup>, H. Voss <sup>10</sup>, R. Waldi <sup>55</sup>, R. Wallace <sup>12</sup>, S. Wandernoth <sup>11</sup>, J. Wang <sup>53</sup>, D.R. Ward <sup>44</sup>, N.K. Watson <sup>42</sup>, A.D. Webber <sup>51</sup>, D. Websdale <sup>50</sup>, M. Whitehead <sup>45</sup>, J. Wicht <sup>35</sup>, D. Wiedner <sup>11</sup>, L. Wiggers <sup>38</sup>, G. Wilkinson <sup>52</sup>, M.P. Williams <sup>45,46</sup>, M. Williams <sup>50,p</sup>, F.F. Wilson <sup>46</sup>, J. Wishahi <sup>9,*</sup>, M. Witek <sup>23</sup>, W. Witzeling <sup>35</sup>, S.A. Wotton <sup>44</sup>, S. Wright <sup>44</sup>, S. Wu <sup>3</sup>, K. Wyllie <sup>35</sup>, Y. Xie <sup>47,35</sup>, F. Xing <sup>52</sup>, Z. Xing <sup>53</sup>, Z. Yang <sup>3</sup>, R. Young <sup>47</sup>, X. Yuan <sup>3</sup>, O. Yushchenko <sup>32</sup>, M. Zangoli <sup>14</sup>, M. Zavertyaev <sup>10,a</sup>, F. Zhang <sup>3</sup>, L. Zhang <sup>53</sup>, W.C. Zhang <sup>12</sup>, Y. Zhang <sup>3</sup>, A. Zhelezov <sup>11</sup>, L. Zhong <sup>3</sup>, A. Zvyagin <sup>35</sup>
   <sup>1</sup> Centro Brasileiro de Pesauisas Físicas (CBPF). Rio de Ianeiro, Brazil
   <sup>2</sup> Universidade Federal do Rio de Janeiro (UFRJ), Rio de Janeiro, Brazil
   <sup>3</sup> Center for High Energy Physics, Tsinghua University, Beijing, China
   <sup>4</sup> LAPP, Université de Savoie, CNRS/IN2P3, Annecy-Le-Vieux, France
   <sup>5</sup> Clermont Université, Université Blaise Pascal, CNRS/IN2P3, LPC, Clermont-Ferrand, France
   <sup>6</sup> CPPM. Aix-Marseille Université, CNRS/IN2P3, Marseille, France
   <sup>7</sup> LAL. Université Paris-Sud, CNRS/IN2P3, Orsay, France
   <sup>8</sup> LPNHE, Université Pierre et Marie Curie, Université Paris Diderot, CNRS/IN2P3, Paris, France
  <sup>9</sup> Fakultät Physik, Technische Universität Dortmund, Dortmund, Germany
   <sup>10</sup> Max-Planck-Institut für Kernphysik (MPIK), Heidelberg, Germany
   <sup>11</sup> Physikalisches Institut, Ruprecht-Karls-Universität Heidelberg, Heidelberg, Germany
   <sup>12</sup> School of Physics, University College Dublin, Dublin, Ireland
   13 Sezione INFN di Bari, Bari, Italy
   <sup>14</sup> Sezione INFN di Bologna, Bologna, Italy
   <sup>15</sup> Sezione INFN di Cagliari, Cagliari, Italy
   <sup>16</sup> Sezione INFN di Ferrara, Ferrara, Italy
   <sup>17</sup> Sezione INFN di Firenze, Firenze, Italy
   <sup>18</sup> Laboratori Nazionali dell'INFN di Frascati, Frascati, Italy
   <sup>19</sup> Sezione INFN di Genova, Genova, Italy
  <sup>20</sup> Sezione INFN di Milano Bicocca, Milano, Italy
  <sup>21</sup> Sezione INFN di Roma Tor Vergata, Roma, Italy
```

²² Sezione INFN di Roma La Sapienza, Roma, Italy

²⁴ AGH University of Science and Technology, Kraków, Poland
²⁵ National Center for Nuclear Research (NCBJ), Warsaw, Poland

Petersburg Nuclear Physics Institute (PNPI), Gatchina, Russia
 Institute of Theoretical and Experimental Physics (ITEP), Moscow, Russia
 Institute of Nuclear Physics, Moscow State University (SINP MSU), Moscow, Russia
 Institute for Nuclear Research of the Russian Academy of Sciences (INR RAN), Moscow, Russia
 Budker Institute of Nuclear Physics (SB RAS) and Novosibirsk State University, Novosibirsk, Russia

³² Institute for High Energy Physics (IHEP), Protvino, Russia

³⁷ Physik-Institut, Universität Zürich, Zürich, Switzerland

⁴² University of Birmingham, Birmingham, United Kingdom

⁵⁰ Imperial College London, London, United Kingdom

⁵³ Syracuse University, Syracuse, NY, United States

⁵⁵ Institut für Physik, Universität Rostock, Rostock, Germany

³⁴ Universidad de Santiago de Compostela, Santiago de Compostela, Spain ³⁵ European Organization for Nuclear Research (CERN), Geneva, Switzerland ³⁶ Ecole Polytechnique Fédérale de Lausanne (EPFL), Lausanne, Switzerland

³⁸ Nikhef National Institute for Subatomic Physics, Amsterdam, The Netherlands

⁴⁰ NSC Kharkiv Institute of Physics and Technology (NSC KIPT), Kharkiv, Ukraine
⁴¹ Institute for Nuclear Research of the National Academy of Sciences (KINR), Kyiv, Ukraine

H.H. Wills Physics Laboratory, University of Bristol, Bristol, United Kingdom
 Cavendish Laboratory, University of Cambridge, Cambridge, United Kingdom
 Department of Physics, University of Warwick, Coventry, United Kingdom
 STFC Rutherford Appleton Laboratory, Didcot, United Kingdom

⁵² Department of Physics, University of Oxford, Oxford, United Kingdom

⁴⁷ School of Physics and Astronomy, University of Edinburgh, Edinburgh, United Kingdom ⁴⁸ School of Physics and Astronomy, University of Glasgow, Glasgow, United Kingdom ⁴⁹ Oliver Lodge Laboratory, University of Liverpool, Liverpool, United Kingdom

⁵¹ School of Physics and Astronomy, University of Manchester, Manchester, United Kingdom

⁵⁴ Pontifícia Universidade Católica do Rio de Janeiro (PUC-Rio), Rio de Janeiro, Brazil ^q

³³ Universitat de Barcelona, Barcelona, Spain

²³ Henryk Niewodniczanski Institute of Nuclear Physics Polish Academy of Sciences, Kraków, Poland

²⁶ Horia Hulubei National Institute of Physics and Nuclear Engineering, Bucharest-Magurele, Romania

³⁹ Nikhef National Institute for Subatomic Physics and VU University Amsterdam, Amsterdam, The Netherlands

- Corresponding author.
 - E-mail address: julian.wishahi@tu-dortmund.de (J. Wishahi).
- P.N. Lebedev Physical Institute, Russian Academy of Science (LPI RAS), Moscow, Russia.
- $^{\it b}$ Università di Bari, Bari, Italy.
- ^c Università di Bologna, Bologna, Italy.
- $^{\it d}$ Università di Cagliari, Cagliari, Italy.
- Università di Ferrara, Ferrara, Italy.
- f Università di Firenze, Firenze, Italy.
- g Università di Urbino, Urbino, Italy.
- ^h Università di Modena e Reggio Emilia, Modena, Italy.
- Università di Genova, Genova, Italy.
- Università di Milano Bicocca, Milano, Italy.
- Università di Roma Tor Vergata, Roma, Italy.
- ¹ Università di Roma La Sapienza, Roma, Italy.
- m Università della Basilicata, Potenza, Italy.
- LIFAELS, La Salle, Universitat Ramon Llull, Barcelona, Spain.
- Hanoi University of Science, Hanoi, Viet Nam.
- Massachusetts Institute of Technology, Cambridge, MA, United States.
- Associated to: Universidade Federal do Rio de Janeiro (UFRJ), Rio de Janeiro, Brazil.
 Associated to: Physikalisches Institut, Ruprecht-Karls-Universität Heidelberg, Heidelberg, Germany.